The Canadian Journal of Hospital Pharmacy Le Journal canadien de la pharmacie hospitalière

> Vol. 58, Supplement 2 (AGM), August 2005 Vol. 58, Supplément 2 (AGA), Août 2005





58th AGM & Educational Sessions • 58^e AGA et séances éducatives





Publications Mail Agreement 40036323 / PAP 9787



Canadian Society of Hospital Pharmacists Société canadienne des pharmaciens d'hôpitaux

Hitting targets.	in the second seco	Afming	EFICACY > Power to start with a FLEXBLE First Dosc* at 10 mg, 20 mg, 40 mg' 1 When a x45k LDLC records is required, patients may be started at 00 mg ocl EXPERIENCE > More than 76 million patient-years of experience ²⁴⁵ EVIDENCE > ASCOT' demonstrated LIPITOR's efficacy in reducing the risk of myocardial infarction in adult hypertensive patients without clinically evident CHD, but with at least three additional risk factors for CHD ^{III}	LiPitoR has a leading edge clinical research program exploring new areas that may extend beyond lipid control ¹ Kased in Flark same of MAR Half A parent-year represents the table inter of the Control
LIPITOR: Hitt			LIPTIOR is an HMG- GoA reductase inhibitor (startin), LIPTIOR is invicated as an adjunct to Massyle changes, including during the reacted starts of the reduction of excited total choicesterol. LIDLS, TG and appropriate B in hyperioptemic and dyst preference conditions (including primary typercholesterolema, combined (moved) hyperioptemia and annial hypercholesterolema, combined (moved) hyperioptemia and annial hypercholesterolema, combined (moved) hyperioptemia and annial hypercholesterolema, when response to diet and other non-pharmacological measures alone has been insetted and familial hypercholesterolema, when response to diet and other non-pharmacological measures alone has been insetted and the reduce the risk of myocrafic and other non-pharmacological measures alone and storated to reduce the risk of myocrafic and other non-pharmacological measures alone was been insetted and therefore additional inferction in adult hypertraphy there without chincally evident coronary heart disease, but with at least three additional risk factors for coronary heart disease such as age. Set years, meas eas, and was a stranding the distortal inferction in adult hypertraphy then the vertical and mically evident coronary heart disease such as a ger as a ger as a stranding measured and movementation of disease that coronary heart disease such as a ger and anneating and mical and mical and mical and the reductant of disease and intervention and the reductant of measures and the reductant of disease and an other coronary heart disease such as a ger as a generation of disease that coronary heart disease such as coronary heart disease such as a ger as a generation and an additional risk factors for coronary heart disease such as a generation and an other productant and the reductant of disease and a disease and an additional risk factors for disease and as a generating and the reductant a	Tamily history of coronary heart disease. Less than 2% of patients discontinued therapy due to advance expensiones. Most common adverse effects were constipation, diarrhea, dyspepsia, flatulence, nausea, headache, pain, myalgia and asthania. LIPTOR is contraindicated: Dumig pregnancy and factation, active liver disease or unexplained persistent elevations of serum transaminases exceeding 3 times the upper limit of normal, hypersensitivity to any component of this medication distrum transaminases exceeding 3 times the upper limit of normal, hypersensitivity to any component of this medication distrum transaminases exceeding 3 times the upper limit of normal, hypersensitivity to any component of this medication lipid levels should be monitored periodically and, if necessary, the dose of LIPTIOR adjusted based on target hold levels recommended by guidelines. Contommended by guidelines.

WELCOME

BIENVENUE

Dear Colleague:

It is with great pleasure that we invite you to join us to "A Capital Destination" in the Nation's Capital Ottawa, Ontario, on August 13th to 16th, 2005, for the Canadian Society of Hospital Pharmacists 58th Annual General Meeting and Educational Sessions.

The Educational Services Committee, chaired by Judy Chong, has assembled a fantastic educational program that will include A Pharmacists' Role in Peacekeeping, Electronic Health Record-Based Drug Information Systems in Canada, Challenges of the Special Access Programme with perspectives from a Regulator and a Hospital Pharmacist. This year's workshops will include a special CHPRB Residency workshop and a workshop addressing the Hospital Pharmacy Management Crisis: Development of Strategies and Solutions.

Included in our vendor exhibit program this year is the annual booth decoration. This year our participating exhibitors will decorate their booth as a capital city of the world. Members can participate in the host committee events and win great prizes while networking and seeing the latest products and services. Please take time to visit and gain from their expertise and acknowledge the tremendous support they offer to our event.

The 2005 Annual General Meeting is scheduled for Sunday, August 14th at 3:00 PM. The AGM will provide all members with the chance to hear about the many important initiatives that have helped advance hospital pharmacy in the past year. Reports from CSHP Council will include important updates on patient safety, CSHP's strategic plan, advocacy, education, and networking. The Wine and Chat immediately following the AGM offers an informal opportunity to continue the discussion with Council and staff of CSHP. It's important to make time in your busy AGM schedule to participate in the Wine and Chat as Council needs to hear from you, our members.

This year's social events kick off on Saturday, August 13th, with the Tenth Annual CSHP Research and Education (R&E) Foundation Fundraising Golf Tournament, to be held at Emerald Links Golf Course. All profits from this event will be donated to the R&E Foundation, supporting and promoting the research and education initiatives of CSHP's members.

The Ottawa Host Committee, chaired by Kelly Babcock, has organized social activities, including an early morning Fun Run/Walk, Fun Night at the Honest Lawyer, and our annual Past Presidents' Dinner and Dance at the National Arts Centre. The efforts of this year's Committee guarantee a memorable time.

AGM 2005: A Capital Destination. We look forward to seeing you and sharing the fun.

Res Vallant

hynella

Régis Vaillancourt, PharmD, FCSHP CSHP President

Myrella Roy, Pharm.D., FCCP Executive Director

Cher collègue,

C'est avec un immense plaisir que nous vous invitons à vous joindre à nous vers une « destination capitale », à l'occasion de la 58e Assemblée générale annuelle (AGA) de la Société canadienne des pharmaciens d'hôpitaux et de ses séances éducatives qui auront lieu du 13 au 16 août 2005 dans la Capitale nationale, la ville d'Ottawa en Ontario.

Sous la direction de Judy Chong, le comité des services éducatifs vous a préparé un programme éducatif sensationnel. Ainsi, vous aurez l'occasion d'entendre parler du rôle du pharmacien dans une opération de maintien de la paix, des systèmes d'information sur les médicaments intégrés dans le dossier de santé électronique au Canada et des défis posés par le programme d'accès spécial de Santé Canada avec les points de vue d'un membre d'un organisme de réglementation et d'un pharmacien d'hôpital. Cette année, vous pourrez aussi assister à un atelier spécial sur la résidence organisé par le CCRPH ainsi qu'à un atelier traitant de la crise qui touche la direction de la pharmacie hospitalière : élaboration de stratégies et recherche de solutions.

Cette année encore, le programme d'exposition des fournisseurs inclura un volet décoration des stands. Cette année, les exposants qui participeront à l'événement décoreront leur stand à l'image des capitales du monde. Les membres peuvent participer aux événements préparés par le comité d'accueil et gagner de magnifiques prix tout en se constituant un réseau de contacts et en jetant un oeil aux dernières nouveautés en matière de produits et services. Veuillez prendre le temps de visiter les exposants afin de pouvoir profiter de leurs compétences particulières et de les remercier par la même occasion pour l'immense soutien qu'ils offrent à notre événement.

L'assemblée générale annuelle 2005 se tiendra à quinze heures, dimanche le 14 août. L'AGA offre aux membres l'occasion d'entendre parler de plusieurs initiatives importantes qui ont contribué à faire avancer la pharmacie d'hôpital au cours de la dernière année. Les comptes-rendus du Conseil de la SCPH porteront sur d'importantes mises à jour concernant la sécurité des patients, sur le plan stratégique de la SCPH, la communication des intérêts, la formation et le réseautage. Tout de suite après l'AGA, un vin vous sera servi, ce qui vous donnera l'occasion de continuer la discussion sans cérémonie avec les membres du Conseil et le personnel de la SCPH. Il est essentiel que vous preniez le temps, malgré l'horaire chargé de l'AGA, d'assister à cette rencontre et de bavarder avec les membres du Conseil. Ceux-ci ont besoin de connaître l'opinion des membres.

Cette année, les activités sociales commenceront le samedi 13 août par le 10e tournoi de golf annuel de la SCPH destiné au financement de la Fondation pour la Recherche et l'Éducation, qui aura lieu au Club de golf Emerald Links. Tous les profits de cet événement seront remis à la Fondation pour la Recherche et l'Éducation en soutien et promotion de recherche et d'éducation de membres de la SCPH.

Le comité d'accueil d'Ottawa, sous la présidence de Kelly Babcock, a préparé plusieurs activités sociales dont une promenade/course matinale amicale, une soirée d'agrément au restaurant récréatif « The Honest Lawyer », et le dîner dansant annuel des anciens présidents qui aura lieu au Centre national de arts. Les efforts déployés par le comité d'accueil de cette année vous garantissent un séjour mémorable.

AGA 2005 : Une destination capitale. Nous espérons vous y voir et nous y amuser avec vous.

Ris, Valant

Régis Vaillancourt, Pharm. D., FCSHP Président de la SCPH

Myrella Roy, Pharm. D., FCCP Directrice exécutive



mayne pharma's **R&D** O building on a solid structure

- Anti-infectives
- Hospital Injectables
- Injectable Antineoplastics
- Oral Antineoplastics



Mayne Pharma (Canada) Inc. Montreal, Quebec, Canada 1 800 567 2855 Mayne is a ballemark used under learna.

TABLE OF CONTENTS TABLE DES MATIÈRES

8

8

CSHP Educational Services Committee

Comité des services éducatifs

Chairperson/Présidente Judy Chong, BScPhm The Royal Victoria Hospital of Barrie, Barrie, ON

Members/Membres

Toni Bailie, BScPhm Mount Sinai Hospital, Toronto, ON

Elaine Chong, PharmD Network Healthcare, Vancouver, BC

Nadya Chorostil-Nalli, BScPhm Hospital for Sick Children, Toronto, ON

Olavo Fernandes, PharmD University Health Network, Toronto, ON

Heather Kertland, PharmD St. Michael's Hospital, Toronto, ON

Brenda Kisic, BScPhm University Health Network, Toronto, ON

Jeff Nagge, PharmD University Health Network, Toronto, ON

Payal Patel, PharmD London Health Sciences, London, ON

Lalitha Raman-Wilms, PharmD, FCSHP Faculty of Pharmacy University of Toronto, Toronto, ON

Sandra Tailor, PharmD, FCSHP Sunnybrook & Women's College HSC, Toronto, ON

AGM 2005 Host Committee Comité d'accueil AGA 2005

Chairperson/Présidente Kelly Babcock, BSP Sisters of Charity of Ottawa Health Services Ottawa, ON

Members/Membres

Mario Bedard, PharmD The Ottawa Hospital, Ottawa, ON

Michel Boucher, BPharm, MSc CCOHTA, Ottawa, ON

Barbara Boulet, BScPhm Health Canada , Ottawa, ON Shelita Dattani, PharmD

The Queensway Carleton Hospital, Ottawa, ON

Carole Doucette-Ferraro Apotex Inc., Toronto, ON Harry Hopkins, BSP, ACPR, RPh, FCSHP

The Ottawa Hospital, Ottawa, ON Maryann Hopkins, BSP, CDE The Ottawa Hospital, Ottawa, ONtario

Randy Hughes Pharmaceutical Partners of Canada, Manotick, ON

Darcy McLurg, BScPhm The Ottawa Hospital, Ottawa, ON

Steve Layton, BScPhm Royal Ottawa Healthcare Group, Ottawa, ON

Kurt Schroeder, BScPhm The Queensway Carleton Hospital, Ottawa, ON Ronald Swartz, BScPhm

Medbuy Corporation, London, ON

Canada Publications Agreement #40036323 PAP Registration #9787 Please return all undeliverable Canadian addresses to: CSHP, 30 Concourse Gate, Unit #3, Ottawa, ON K2E 7V7

Welcome/Bienvenue.....1

With Thanks/Remerciements

CSHP Corporate Members/ Entreprises membres de la SCPH
CSHP Sponsors 2005/2006/
Commanditaires de la SCPH 2005/2006

CSHP/SCPH

Educational Services Committee/ Comité des services éducatifs
Host Committee/Comité d'accueil
Executive and Council/Bureau et Conseil4
CSHP Staff/Personnel de la SCPH4
PPC 2006 Call for Abstracts/ Sollicitation de résumés pour le CPP 200637

Registration Information/ Renseignements sur l'inscription

Where to stay at AGM 2005/Où loger durant l'AGA 2005 10
Flight Arrangements/Dispositions de vol
Continuing Education Credits/ Crédits de formation continue
AGM 2005 at a Glance/L'AGA 2005 d'un coup d'œil 12
Upcoming Events/Événements à venir 12
AGM Social Activities/Activités sociales de l'AGA 12

Program/Programme

Program of Events/Programme des événements 15
Speakers Abstracts/Résumés des conférenciers
Poster Abstracts/Résumés des affiches
Faculty/Conférenciers
Exhibitor List/Liste des exposants

Index of Advertisers/Index des annonceurs

Amgen – Aranesp
CATIE – Canadian AIDS Treatment Information Exchange. 13
EPS Inc. – Corporate
Genpharm – Venofer IBC
Hospira – Corporate
Mayne Pharma – Corporate 2
Novopharm – Corporate
Ortho Biotech – Velcade
Pfizer Canada – Lipitor IFC
PPC - Corporate OBC
Sabex – Corporate
Sanofi Aventis – Plavix

President

Régis Vaillancourt Canadian Forces Health Services Ottawa, ON

Past President Neil Johnson London Health Sciences Centre London, ON President-Elect Emily Musing University Health Network Toronto, ON

Incoming President-Elect Shallen Letwin Fraser Health Authority-MSA Abbotsford, BC

Director of Finance

Moira Wilson Atlantic Health Sciences Corporation Saint John, NB

Executive Director Myrella Roy Canadian Society of Hospital Pharmacists Ottawa, ON

Council/Conseil

British Columbia

Sharon Clark Fraser Health Authority Burnaby, BC

Alberta

Valerie Fong Lethbridge Regional Hospital Lethbridge, AB

Saskatchewan

Donald Kuntz Regina Qu'Appelle Health Region Regina, SK

Manitoba

Anita Richard St. Boniface General Hospital Winnipeg, MB

Ontario – Senior

Carolyn Bornstein Southlake Regional Health Centre, Newmarket, ON

Ontario – Junior

Feng Chang St. Joseph's Health Care London, ON

Quebec

Linda Vaillant Institut de Cardiologie de Montréal Montréal, QC

New Brunswick

Lauza Saulnier South-East Regional Health Authority Moncton, NB

Nova Scotia

Catherine Doherty Capital District Health Authority Dartmouth, NS

Newfoundland and Labrador

Kristi Parmiter Health Corporation of St. John's St. John's, NL

Student Delegate

Ryan Snelgrove Memorial University of Newfoundland St. John's, NL

CSHP Staff/Personnel de la SCPH

Myrella Roy

Operations Manager Laurie Frid

Executive Assistant Janet Lett

Coordinator for Professional & Membership Affairs

Ken Wou

Conference Administrator Desarae Davidson

Membership Administrator Robyn Rockwell

CHPRB & Awards Administrator Gloria Day

Finance Administrator Anna Dudek Publications/ Website Administrator

Katral-Nada Hassan

Ontario Branch Administrative Assistant

Susan Korporal

Office Clerk

Jennifer Cowan

Summer Pharmacy Student Intern Christina Cella

Our commitment to hospital pharmacy is really starting to show.

20 1

52

At Novopharm, we're making great strides in Hospital Pharmacy, because we know how important it truly is.

With the recent acquisition of Sicor Pharmaceuticals, Novopharm now has access to the largest number of injectable products on the market as well as new dosage forms and innovative IV delivery systems. As a result,



Novopharm has several new exciting product launches on the horizon, the first of which is the release of Novopharm Propofol. Propofol is an established product in the Sicor product line resulting in a consistent supply to the Canadian market. With our Diamond Support of the CSHP and our renowned customer service, our commitment to hospital pharmacy has never been stronger.

Introducing new Novopharm Propofol, available in 20, 50 and 100 mL.



NEW FROM ORTHO BIOTECH



VELCADE achieved:

- 28% overall response rate in high-risk patients (n=188, 95% C.I. 21,35)¹
- 12-month median duration of response (n=188, Kaplan-Meier Estimate, 95% C.I. 224,NE)1
- 16-month median overall survival (n=202, 95% C.I. 471,NE)

The effectiveness of VELCADE is based on response rate. There are no controlled trials demonstrating a clinical benefit such as an improvement in survival.

The most commonly reported adverse events were asthenia (including fatigue, malaise, weakness, fatigue aggravated and lethargy) (65%), nausea (64%), diarrhea (including loose stools) (55%), appetite decreased (including anorexia) (43%), constipation (43%), thrombocytopenia (43%), peripheral neuropathy (including peripheral sensory neuropathy and peripheral neuropathy aggravated) (37%), pyrexia (36%), vomiting (36%), and anemia (32%). 14% of patients experienced at least one episode of Grade 4 toxicity, with the most common toxicity being thrombocytopenia (3%) and neutropenia (3%).

¹ VELCADE, indicated for the treatment of multiple myeloma patients who have relapsed following front-line therapy and are refractory to their most recent therapy, has been issued marketing authorization with conditions, pending the results of studies to verify its clinical benefit. Patients should be advised of the nature of the authorization.

The safety and effectiveness of VELCADE in children and adolescents have not been established.

Open-label, single-arm, multicentre clinical trial of 202 patients, 183 patients with relapsed and refractory myeloma, who had received at least 2 prior lines of treatment and who were progressing on their most recent treatment. An IV bolus injection of VELCADE 1.3 mg/m²/dose was administered twice weekly for 2 weeks, followed by a 10-day rest period (21-day treatment cycle) for a maximum of 8 treatment cycles. Overall response rate made up of complete response (100% disappearance of the original monoclonal protein from blod and urine on at least 2 determinations at least 6 weeks, stable bone disease and calcium) and partial response (\geq 50% reduction in serum myeloma protein and \approx 90% reduction of urine myeloma protein on at least 2 occasions for a minimum of a teast 6 weeks, stable bone disease and calcium) calcium).

Clinical significance unknown. Reference: 1. VELCADE Product Monograph, Janssen-Ortho Inc., January 2005.





© Ortho Biotech 2005. A Division of Janssen-Ortho Inc. 19 Green Belt Drive, Toronto, Ontario M3C 1L9 *Trademark of Millennium Pharmaceuticals, Inc., all trademark rights used under license. VLJA050250E

Indicated for the treatment of multiple myeloma patients who have relapsed following front-line therapy, and are refractory to their most recent therapy.[†]

INHIBIT THE PROTEASOME^{*} DISCOVER A UNIQUE TARGET IN MULTIPLE MYELOMA

Pr VELCADE* bortezomib mannitol boronic ester for injection UNIQUE SCIENCE*. NEWFOUND TREATMENT.

CSHP Corporate Members/ Entreprises membres de la SCPH

(at time of printing)

Altana Pharma Inc. Amgen Canada Inc. Apotex Inc. AstraZeneca Canada Inc.

Aventis Pharma Canada Inc.

Bayer Inc.

Baxter Corporation

Berlex Canada Inc.

Bristol-Myers Squibb Canada

Calea Ltd.

Canadian Pharmaceutical Distribution Network

Eli Lilly Canada Inc.

Genpharm Inc.

Hoffmann-La Roche Ltd.

Janssen Ortho Inc.

LEO Pharma Inc.

Mayne Pharma (Canada) Inc.

McKesson Canada

Merck Frosst Canada Ltd.

Methapharm Inc.

Novopharm Limited

Novartis Pharma Canada Inc.

Pfizer Canada Inc.

Pharmaceutical Partners of Canada Inc.

Procter & Gamble Pharmaceuticals Canada Inc.

Ratiopharm Inc.

Sabex Inc.

Taro Pharmaceuticals

CSHP Sponsors 2005/2006 Commanditaires de la SCPH 2005/2006

The following list reflects all CSHP sponsorship received from May 1, 2005 to time of printing.

Platinum Sponsors (\$10,000 to \$19,999)







Gold Sponsors (\$5,000 to \$9,999)

AstraZeneca Canada Inc. Bayer Inc. Pharmaceutical Partners of Canada Inc. Pfizer Canada Inc. Sanofi-Aventis

Silver Sponsors (\$2,500 to \$4,999)

Genpharm Inc. Mayne Pharma (Canada) Inc.

Bronze Sponsors (\$1,000 to \$2,499)

Baxter Corporation Canadian Coordinating Office for Health Technology Assessment Novo Nordisk Canada Inc. Purdue Pharma

Donor (\$500 to \$999)

Pharmascience Inc.

It's the Clot that Kills."

PLAVIX protects long-term against further atherothrombotic events.^{2,4}

For patients with: • MI • Stroke • Peripheral arterial disease • Non-Q-wave MI • Unstable angina

In CAPRIE, PLAVIX provided an 8.7% RRR in combined stroke, MI and vascular death over 3 years* vs ASA in stroke, MI or PAD patients (p = 0.045). Absolute outcomes: PLAVIX 9.78%, ASA 10.64%. PLAVIX 75 mg o.d. (n = 9,599); ASA 325 mg o.d. (n = 9,586).^a In CURE, PLAVIX + ASA provided a 20% RRR in combined stroke, nonfatal MI and CV death over 1 year vs placebo + ASA in patients with UA or non-Q-wave MI (p = 0.00009). Absolute outcomes: PLAVIX + ASA 9.3%, placebo + ASA 11.4%. PLAVIX 300 mg loading dose, then 75 mg o.d. (n = 6,259) or placebo (n = 6,303) plus ASA 75 - 325 mg o.d.^a

* The long-term comparative clinical significance of these findings over 3 years is unknown.

MI, Stroke or Established Peripheral Arterial Disease (PAD). PLAVIX (clopidogrel bisulfate) is indicated for secondary prevention of atherothrombotic events (MI, stroke and vascular death) in patients with atherosclerosis documented by MI, stroke or established PAD.⁶

Acute Coronary Syndrome. PLAVIX, with ASA, is indicated for early and long-term secondary prevention of atherothrombotic events (MI, ischemic stroke, cardiovascular death and/or refractory ischemia) in patients with acute coronary syndromes without ST-segment elevation (unstable angina or non-Q-wave MI). These benefits were shown



only when patients were concomitantly treated with ASA plus other standard therapies. These benefits were seen in medically managed patients and those managed with percutaneous coronary intervention (with or without stent) or CABG (coronary artery bypass graft).

PLAVIX is contraindicated in patients with hypersensitivity to the drug substance or any product component, patients with active bleeding such as peptic ulcers or intracranial hemorrhage, and patients with significant liver impairment or cholestatic jaundice.⁵ PLAVIX should not be used in patients who have active gastrointestinal lesions with a

Bristol-Myers Squibb

propensity to bleed.

PLAVIX should be used with caution in patients who may be at risk of increased bleeding from recent trauma, surgery or other pathological conditions, patients with severe or moderate renal impairment, and patients with moderate hepatic impairment who may have bleeding diatheses.⁵

In CAPRIE, the most common side effects were headache, flu-like symptoms and pain (7.6%, 7.5%, 6.4%).

In CURE, major bleeding: PLAVIX + ASA 3.7%; placebo + ASA 2.7% (p=0.001). Minor bleeding: PLAVIX + ASA 5.1%; placebo + ASA 2.4% (p<0.001).



PLAVIC® is a registered trademark of Sanoti-Synthelabo Canada Inc., used under licence. Laval, Quebec: H7L 4A8 An agreement between Bristol-Myers Squibb and sanoti-aventis for the codevelopment and marketing of intersurtan and cliquidogrel, two compounds from sanoti-aventis research.



Protection. Long-Term.

LINSCRIPTION

Continuing Education Credits/ Crédits de formation continue



The Educational Services Committee

The Educational Services Committee (ESC) of CSHP has been working in conjunction with the local host committee and the national office for approximately 10 months on the content and format of AGM 2005. The ESC is comprised of a core committee of 10 hospital pharmacists as well as 8 corresponding members from the CSHP branches.

Goal and Objectives for the 2005 AGM Program

Goal:

To provide registrants with quality educational sessions

Objectives:

- To provide registrants with educational sessions which inform, educate and motivate clinical practitioners and managers
- To provide leadership in hospital pharmacy practice by presenting sessions on innovative pharmacists' roles, pharmacy practice and pharmacy programs
- To promote life-long learning skills through active participation in problem-based workshops
- To provide registrants with networking and sharing opportunities through the exhibits program and poster sessions
- To provide an opportunity for Pharmacy Specialty Networks to meet

How to Get to AGM/ Comment se rendre à l'AGA

Air Canada has been appointed the official airline for CSHP's Annual General Meeting and Educational Sessions 2005. Please quote Reference Number CV053414 when making your travel arrangements.

As an AGM 2005 registrant, you will be offered the best available fare on all flights booked through Air Canada Convention Sales. Be sure to tell your travel agent to refer to **CV053414** in reference to your ticket and you could receive up to 50% off. Remember you will continue to accumulate your travel plan points while assisting CSHP.

You can book your flight in three convenient ways:

- 1. Through UNIGLOBE PREMIERE TRAVEL at 1-800-267-9372 or
- 2. Directly through Air Canada Convention Sales at 1-800-361-7585 or
- 3. Through your preferred travel agent quoting the Reference Number.

By ensuring **CV053414** appears on your ticket, you help support your organization-in advance, we thank you.

But et objectifs du programme de l'AGA 2005

But :

Présenter des conférences éducatives de qualité aux participants.

Objectifs:

- Présenter aux personnes inscrites des conférences éducatives susceptibles d'informer, d'instruire et de motiver les cliniciens et les gestionnaires
- Orienter l'exercice de la pharmacie d'hôpital en présentant des conférences sur les nouveautés touchant le rôle du pharmacien, l'exercice de la pharmacie et les programmes de pharmacie
- Favoriser des aptitudes d'apprentissage permanent par une participation active à des ateliers de formation centrés sur des problèmes
- Donner aux participants l'occasion d'établir des réseaux et d'échanger grâce au salon des exposants et aux séances d'affichage
- Donner l'occasion aux réseaux de spécialistes en pharmacie de se réunir

Ground Transportation/Transport terrestre

Via Rail is the official ground transportation for AGM 2005. Travel is valid from August 9th through August 19th, 2005. The CSHP discount is 35% off the full adult economy class, minimum fare \$15.00 OR 5% off the full adult VIA-1 first class and/or sleeper fare. The discount fare applies to a maximum of two passengers per purchase. Please refer to CSHP's promo number **10524**. For schedule/fare information and reservations please call 1-888-842-7245. Taxis are readily available outside the terminal to the Westin Ottawa.

Where to Stay for AGM?/ Où loger durant l'AGA?

The Westin Ottawa

CSHP is pleased to offer a special room rate of \$149.00 – Single or Double occupancy at The Westin Ottawa. All CSHP official conference related meetings will take place at this property. The Conference rate of \$149.00 will be guaranteed until July 9, 2005. Don't miss out – make your reservation early. You may make your reservations by telephoning the hotel directly at (613) 560-7000. When doing so, please remember to make reference to **CSHP AGM 2005** for your conference rate.

How can a new company have already made a lasting impression?



Find out in September 2005.

LINSCRIPTION

AGM 2005 at a Glance / L'AGA d'un coup d'oeil

Educational Sessions

Sunday, August 14	08:30-15:00
Monday, August 15	08:30-16:30
Tuesday, August 16	08:30-16:00

Annual General Meeting

Sunday, August 14 15:00-17:00		
	Sunday, August 14	15:00-17:00

Registration

Saturday, August 13	15:00-17:30
Sunday, August 14	07:30-17:00
Monday, August 15	07:30-17:00
J 0	
Tuesday, August 16	08:00-16:00

Exhibits

Sunday, August 14	10:00-15:00
Monday, August 15	10:00-15:00

Lunch with Exhibitors

Sunday, August 14	12:00-14:00
Monday, August 15	12:30-14:30

Posters

Presentations:	
Sunday, August 14	12:00-14:00
Monday, August 15	12:30-14:30
Viewing:	
Sunday, August 14	10:00-10:30
Monday, August 15	10:00-10:30

Social Events at a Glance / Activités sociales d'un coup d'oeil

In order to provide accurate dinner numbers to our host facilities, we encourage registrants to purchase tickets for both the Fun Night at the Honest Lawyer on Sunday and the Past Presidents Dinner on Monday prior to your arrival at AGM 2005. Ticket sales are included on the AGM 2005 Registration Form. Tickets may be available on-site. Absolutely no tickets will be sold after 17:00 on Saturday, August 13. Thank you for your co-operation.

Saturday, August, 13

Research and Education Foundation

Fundraising Golf Event 07:00-16:00; Breakfast 06:00 The Emerald Links Golf Course Limit: 80 golfers

CHPRB Residency Mentorship Program Reception 17:30-19:30

The Westin Ottawa, Governor General Room

Opening Reception 19:00-23:00 The Westin Ottawa, Provinces Ballroom

Sunday, August 14

Fun/Run Walk Event 06:30-08:00 The Westin Ottawa Lobby

Wine and Chat 17:00-18:00 The Westin Ottawa, Les Saisons

Fun Night Honest Lawyer Restaurantainment 18:00-24:00

Monday, August 15

Past Presidents Dinner and Dance National Arts Centre (NAC) 18:00-01:00

Satellite Symposia / Symposiums satellites

Monday, August 15 – breakfast Hosted by: LEO Pharma Inc. Provinces Ballroom II 06:15-08:00

Upcoming Events / Événements à venir

Professional Practice Conference (PPC) 2006 Jan. 28 to Feb. 1, 2006 The Westin Harbour Castle Toronto, ON

Professional Practice Conference (PPC) 2007 Jan. 27-31, 2007 The Westin Harbour Castle Toronto, ON

Professional Practice Conference (PPC) 2008 February 2-6, 2008 The Westin Harbour Castle Toronto, ON

Professional Practice Conference (PPC) 2009 Jan. 31 to Feb. 4, 2009 The Westin Harbour Castle Toronto, ON

Professional Practice Conference (PPC) 2010 Jan. 30 to Feb. 3, 2010 The Westin Harbour Castle Toronto, ON Annual General Meeting (AGM) 2006 August 12-15, 2006 Le Centre Sheraton Montréal, QC

Annual General Meeting (AGM) 2007 August 11-14, 2007 Delta Regina Regina, SK

Annual General Meeting (AGM) 2008 August 9-12, 2008 Saint John Hilton & Convention Centre Saint John, NB

Annual General Meeting (AGM) 2009 August 8-11, 2009 TBA Winnipeg, MB





On behalf of Members of Council and the 840,000 residents of the City of Ottawa, it gives me great pleasure to extend a very warm welcome to all those participating in the 58th Annual General Meeting and Educational Sessions of the Canadian Society of Hospital Pharmaetist, and taking place in the nation's capital from August 13th to 16th 2005.

I would also like to take this opportunity to congratulate the Canadian Society of Hospital Pharmacists, volunteers, sponsors as well as the delegates from across Canada, who have committed their time, energy and talents to the successful organization of this important meeting of national scope.

As Mayor of the host city and in celebration of Ottawa's 150th anniversary, I invite visitors to explore the numerous civic as well as national treasures and historic sites, which Canada's capital has to offer.

Allow me to wish you all a most pleasant stay.

Au nom des membres da Conseil municipal et des 840 000 résidents d'Ottawa, c'est avec grand plaisir que je souhaite chalcureusement la bienvenue aux participants de la 58' Assemblée générale annuelle et des séances d'information de la Société canadienne des pharmaciens d'hôpitaux et qui auront lieu dans la capitale nationale du 13 au 16 août 2005.

Je tiens également à féliciter la Société canadicente des pharmaciens d'hôpitaux, les bénévoles, les commanditaires ainsi que les délégués de partout au Canada, qui ont consacré temps, énergie et compétences à l'organisation réussie de cette réunion importante d'enverguremationale.

En tant que maire de la ville hôte et en célébration du 150° anniversaire d'Ottawa, j'invite les visiteurs à découvrir les nombreux trésors municipaux et nationaux ainsi que les nombreux lieux historiques qu'abrite la capitale mationale.

Pennettez-moi de vous souhaiter à tous un séjour des plus agréables.

BI Chivell.

Bob Chiarelli Mayor/Maire



As a Pharmacist, you're a patient's best resource.

tentert

ADDRESS

Tell them about CATIE.

We provide reliable, unbiased, and up-to-date HIV/AIDS treatment information. Helping you, by helping your patients make informed decisions. 1-800-263-1638 www.catie.ca

Tous les services de CATIE sont offerts en français et en anglais.



Canadian AIDS Treatment Information Exchange

Réseau canadien d'info-traitements sida

FROM ONE TO ONE MILLION



EPS[®] HAS WHAT YOU NEED.



From bottles and bags to tapes and labels, from utility carts and storage trays to sterile droppers, filters, IV disposables and so much more...EPS stocks an ever-growing selection of generic and specialized pharmacy and nursing supplies.

We originally started with the innovative Medi-Dose[®] and TampAlerT[®] unit dose packaging systems. But we've greatly expanded our line to now include a wide range of medication administration, preparation and dispensing accessories.



Since 1971, responding to pharmacy and nursing needs around the world. Priced low and ready to go! We stock and ship promptly, keeping your costs low - with the kind of service you'll appreciate. From one item shipped overnight to one million items delivered around the world, EPS is big enough to supply your needs and small enough to do it right.

Join our family of customers who've experienced the solid dependability and quality of our products and services. Contact us today for literature and samples.

Milton Building, 70 Industrial Drive Ivyland, PA 18974 800.523.8966 • Fax: 800.323.8966 215.396.8600 • Fax: 215.396.6662 www.medidose.com E-Mail: info@medidose.com

CSHP 58th AGM and Educational Sessions/ 58e Assemblée générale annuelle et séances éducatives de la SCPH

Saturday, August 13 · Samedi le 13 août

Saturday, I	August 13 • Samedi le 13 août		Kurtis Bishop
07:00-16:00	Research & Education Foundation Fundraising Golf Event Tournoi de golf de la Fondation pour la recherche et l'éducation Emerald Links Golf Club (bus departing from		Canada Health Infoway Toronto, ON
		10:00-10:30	Break/Posters/Pause/Affiches Confederation Ballroom II/III/
			Salle de la Confédération II/III
	the Westin). Have some fun and help raise funds for the R&E Foundation.	10:30-11:15	Concurrent Session/ Sessions concomitantes
	Come out for a casual round of golf using a		PROVINCES BALLROOM I/SALLE DES PROVINCES I
	best ball format, shotgun start. We encourage everyone to participate, golfers or not. Buses will return around 4:00 pm		1. Malpractice Insurance: How to Protect Yourself and Your Patients
15:00-17:30	Registration/Inscription Coat Check/Vestiaire		Patricia McLean, RN, BN, LL.B Canadian Nurses Protective Society Ottawa, ON
17:30-19:30	CHPRB Residency Mentorship Program Reception/		2. Short and Snappies/En un clin d'oeil
	Réception du programme de mentorat		PROVINCES BALLROOM II/SALLE DES PROVINCES II
	de la SCPH pour les résidents		TNT: Blasting LDL to Lower Targets
19:00-23:00	Governor General/Gouverneur Général Opening Reception/		Lynn Yang, BScPhm, ACPR The University of Ottawa Heart Institute Ottawa, ON
	Réception d'ouverture Provinces Ballroom/Salle des Provinces		Use of Proton Pump Inhibitors and the Incidence of <i>Clostridium difficile</i> diarrhea: Is There a Link?
	Dress: Casual		Shelita Dattani, PharmD
	Reconnect with friends and colleagues and meet new ones while gambling someone else's money away. This team event will		Queensway Carleton Hospital Ottawa, ON
	allow you to play Blackjack, Roulette, Craps and Texas Hold 'em in the presence of "Dignitary Dealers". This, combined with the cash bar, will provide the perfect environment for you to catch up on all of the "gossip". All of your points will go towards your team. The teams that gain the most points will win some great prizes!		Drotrecogin Alfa (activated) for the Treatment of Severe Sepsis: Piecing together the ENHANCE Study
			Salmaan Kanji, PharmD The Ottawa Hospital Ottawa, ON
		11:15-12:00	Concurrent Sessions/ Sessions concomitantes
Sunday, August 14 • Dimanche le 14 août			PROVINCES BALLROOM I/SALLE DES PROVINCES I
06:30-08:00	Fun Run/Walk Event/ Course/promenade pour amateurs		1. Pharmacy Technician Delegation: Opportunities and Challenges
	Meet – Hotel Lobby		Michael Tierney, BScPhm, MSc
	You won't be able to skate on the Rideau Canal, but it is the perfect route to run, walk,		CCOHTA Ottawa, ON
	or limp. Following your morning workout, everyone is invited back to the hotel for a hot buffet breakfast. You'll receive a souvenir T-shirt for your effort.	ng your morning workout, ted back to the hotel for a fast. You'll receive a	Anne-Marie Dugal The Ottawa Hospital Ottawa, ON
07:30-17:00	Registration/Inscription		PROVINCES BALLROOM II/SALLE DES PROVINCES II
	Coat Check/Vestiaire		2. Use of Old Drugs for Neuropathic Pain in Palliation – Methadone, Ketamine,
08:30-08:45	Opening Remarks/ Remarques préliminaires		Lidocaine Sally Tierney, BScPhm
	Confederation Ballroom I/ Salle de la Confédération I		Sisters of Charity of Ottawa Health Services Ottawa, ON
08:45-09:15	Plenary Session/Séance plénière Confederation Ballroom I/	12:00-14:15	Lunch/Exhibitors/Poster/ Déjeuner/Kiosques/Affiches
	SALLE DE LA CONFÉDÉRATION I		Confederation Ballroom II/III/ Salle de la Confédération II/III
	Pharmacists' Role in Peacekeeping	14:15-15:00	Plenary Session/Séance plénière
	Régis Vaillancourt, PharmD, FCSHP Canadian Forces Health Services		Confederation Ballroom I/ Salle de la Confédération I
09:15-10:00	Ottawa, ON The Evolution of Electronic Health Record-Based Drug Information Systems in Canada		

Challenges of the Special Access Programme (SAP) – A Regulator and a Hospital Pharmacist's Perspectives

Joanne Garrah, BSc, MSc Health Canada Ottawa, ON

Darcy Nicksy, BScPhm, RPh The Hospital for Sick Children Toronto, ON

15:00-17:00 Annual General Meeting/ Assemblée générale annuelle Confederation Ballroom I/

SALLE DE LA CONFÉDÉRATION I

17:00-18:00 Wine & Chat/Vin et causette Les Saisons 18:00-24:00 Fun Night at the "Honest Lawyer"/

:00-24:00 Fun Night at the "Honest Lawyer"/ Soirée d'agrément au « Honest Lawyer »

Dress: Casual

Honest Lawyer (Honest Pharmacists for the Day!), located in the famous Byward Market, will host the fun night. This bar atmosphere is within walking distance of the hotel. Join us for an evening of fun games (e.g. pool, bowling, pinball, etc.), great food and other surprises, complimented by a renowned musician from the Ottawa area. As is tradition, creativity at a night like this may help out your team.

Monday, August 15 • Lundi le 15 août

06:15-08:00	Satellite Symposium (breakfast included)/ Symposium satellite (petit déjeuner inclus) Provinces Ballroom II/Salle des Provinces II
	Thrombosis – Anticoagulation in Special Populations
	Hosted by: LEO Pharma Inc.
07:30-17:00	Registration/Inscription
	Coat Check/Vestiaire
08:15-08:30	Announcements/Annonces
	Confederation Ballroom I/ Salle de la Confédération I
08:30-09:15	Plenary Session/Séance plénière
	Confederation Ballroom I/ Salle de la Confédération I
	Strategic Thinking for Practice: Application of Critical Thinking to the Practice of Pharmacy
	Cleo Boyd, MA University of Toronto at Mississauga Mississauga, ON
09:15-12:30	CHPRB Residency Workshop/ Atelier sur la résidence du CCRPH
	Ontario
	Giving & Receiving Constructive Feedback
	Helen Roberts Providence Health Care Delta, BC
09:15-10:00	Concurrent Sessions/ Sessions concomitantes

rovinces Ballroom I/Salle des Provinces I

1. Drugs are technologies too: An Overview of Health Technology Assessment at the Canadian Coordinating Office for Health Technology Assessment (CCOHTA)

Don Husereau, BScPhm, MSc CCOHTA Ottawa, ON

Jilawa, ON

PROVINCES BALLROOM II/SALLE DES PROVINCES I

2. Metabolic Disturbances Associated with Atypical Antypsychoic Use

Barbara Thomas, BScPhm Healthcare Corporation of St. John's St. John's, NL

10:00-10:30 Break/Posters/Pause/Affiches

CONFEDERATION BALLROOM II/III Salle de la Confédération II/III

10:30-12:30 Workshops/Ateliers

QUEBEC/QUÉBEC

1. So you want to be an Infectious Diseases Pharmacist

Margaret Gray, BSP Capital Health Edmonton, AB

Rosemary Zvonar, BScPhm The Ottawa Hospital Ottawa, ON

PROVINCES BALLROOM II/SALLE DES PROVINCES I

2. Complete Care of Patients with Diabetes

Derek Jorgenson, PharmD Saskatoon Health Region Saskatoon, SK

Les Saisons

3. The 10-minute Neurological Exam for Pharmacists of all Ages

Rakesh Patel, MSc, PharmD, MD The Ottawa Hospital Ottawa, ON

4. PSN Session – Cardiology/Geriatrics – Cholesterol and the Elderly/ Session RSP – Cardiologie/Gériatrie – Cholestérol et la personne âgée

An Age Old Issue

Ross Tsuyuki, PharmD, FCSHP University of Alberta Edmonton, AB

What's the Risk? What Every Pharmacist Needs to Know

Susan Bowles, PharmD, FCSHP Queen Elizabeth II Health Sciences Centre Halifax, NS

12:30-14:30 Lunch/Exhibitors/Poster/ Déjeuner/Kiosques/Affiches

Confederation Ballroom II/III Salle de la Confédération II/III

14:30-15:30 Plenary Session/Séance plénière

Confederation Ballroom I Salle de la Confédération

Challenges in Education-Future Practice Monique Richer, PharmD Université Laval Québec, QC

PROGRAMME

15:30-16:30 **Concurrent Sessions/** Sessions concomitantes

1. Medication Reconciliation: A New **Patient Safety Goal** Ann Nickerson, BScPhm

South-East Regional Health Authority Moncton, NB

2. Solid Organ Transplant 101 for Pharmacists

> Nilu Partovi, PharmD, FCSHP Vancouver Hospital & Health Sciences Centre Vancouver, BC

Past Presidents' Dinner and Dance/ 18:00-01:00 Dîner dansant des anciens présidents

Dress: Business Casual

This gala event will honour the past presidents of CSHP. The NAC is within walking distance and overlooks the Rideau Canal. We will serve you fine cuisine and provide one of the best dance bands in the Ottawa area. We will be awarding the team with the most points their prizes and dancing the night away. A cash bar will be available.

Tuesday, August 16 • Mardi le 16 août

- 08:00-16:00 Registration/Inscription 08:15-08:30 Announcements/Annonces
- 08:30-09:30 Plenary Session/Séance plénière Confederation Ballroom I/ Salle de la Confédération I

Integrating a Pharmacist into Family Practice: Qualitative Results from the **IMPACT Study**

Barbara Farrell, PharmD, FCSHP Sisters of Charity of Ottawa Health Services Ottawa, ON

Kevin Pottie, MD, MCISc, CCFP Sisters of Charity of Ottawa Health Services Ottawa, ON

09:30-10:15 **Concurrent Sessions/** Sessions concomitantes

1. Aboriginal Health Care Issues

Kurt Schroeder, BScPhm Queensway Carleton Hospital Ottawa, ON

New Antifungals – What's up with that?

Alfred Gin, PharmD Health Sciences Centre, Winnipeg Winnipeg, MB

10:15-10:45 Break/Pause

10:45-12:45 Workshops/Ateliers

1. Addressing the Hospital Pharmacy Management Crisis: Development of Strategies and Solutions (A Workshop)

Neil MacKinnon, PhD, RPh **Dalhousie University** Halifax, NS

2. Complete Care of Patients with Diabetes

Derek Jorgenson, PharmD Saskatoon Health Region Saskatoon, SK

3. The 10-minute Neurological Exam for Pharmacists of All Ages

Rakesh Patel, MSc, PharmD, MD The Ottawa Hospital Ottawa, ON

4. PSN Session – ID/ Session RSP – Infectiologie

The Role of the Microbiology Lab in Infectious Disease

Baldwin Toye, MD, FRCPC The Ottawa Hospital Ottawa, ON

Pharmacoeconomics of Infectious **Diseases Pharmacotherapy: From** Assessment to Decision

Erwin Friesen, PharmD, FCSHP Capital Health Edmonton, AB

12:45-14:15 Lunch Break/Pause déjeuner

14:15-15:00 Plenary Session/Séance plénière

Short and Snappies/En un clin d'oeil

Insulin Glargine

Marvann Hopkins, BSP, CDE The Ottawa Hospital Ottawa, ON

Bortezomib

Darcy McLurg, BScPhm, ACPR The Ottawa Hospital Ottawa, ON

Memantine – A Review of its Role in Alzheimer's Disease

Alexander Kuo, BScPhm, ACPR The Ottawa Hospital Ottawa, ON

15:00-16:00 Plenary Session/Séance plénière

The Cardiovascular Safety of COX-2 Inhibitors: What Should We Do Now?

Steven Shalansky, PharmD, FCSHP St. Paul's Hospital Vancouver, BC

Close of the CSHP Educational Sessions/ Clôture de la 58^e Assemblée générale annuelle

16:00

Pharmacists' Role in Peacekeeping

L. Col. Régis Vaillancourt, Canadian Forces Health Services, Ottawa, ON

The term "peacekeeping" has only been in our vernacular since 1956 when Lester B. Pearson proposed the deployment of an international peace force under the auspices of the United Nations (UN). Since then, Canadians have been involved in over 50 UN peacekeeping missions. As the face of peacekeeping has evolved, so too has the role of the pharmacist during these missions. A pharmacist deployed with a peacekeeping operation has a wide scope of duties and responsibilities.

During peacekeeping missions, the pharmacist plays an important role as an integral member of the multidisciplinary health care team. During a mission, pharmacists perform the duties of a hospital pharmacist, a drug information pharmacist, and community pharmacist all at the same time. In addition to the pharmacy specific tasks, pharmacists are responsible for medical supply encompassing procurement and management of everything from medications to major hospital equipment. Pharmacists are responsible for vaccine, blood and blood product management and storage. Pharmacists also liaise with allied military and civilian medical services in order to coordinate the practical provision of care for both the peacekeeping force and local personnel.

As with the role of pharmacists everywhere the pharmacists role during peacekeeping is ever changing and evolving to meet the requirements to provide optimal patient care in sometimes unique and challenging situations. The result is a very challenging but ultimately rewarding experience in playing a positive role on the global stage.

The Evolution of Electronic Health Record-Based Drug Information Systems in Canada

Kurtis Bishop, Canada Health Infoway, Toronto, ON

Canada Health Infoway was launched in late 2000 as a result of an accord among Canada's First Ministers agree "to work together to strengthen a Canada-wide health infostructure." Infoway is an independent, notfor-profit corporation equally accountable to 14 Federal, Provincial and Territorial governments. Infoway has received \$1.2 billion in capitalization since inception.

One of Infoway's key programs is Drug Information Systems. The objective of this program is to create the drug information content for Electronic Health Records in each jurisdiction. This presentation will describe Infoway's EHR and Drug Information Systems (DIS) strategy. The objectives and expected benefits of DIS implementations will be outlined. The state of drug system planning and development will be described for each jurisdiction in Canada. Some of the challenges and obstacles will also be explored. There will be particular focus in the presentation on the opportunities that DIS development presents for hospital pharmacists.

Goals and Objectives

- 1. Explain Canada's approach to Electronic Health Record development and to describe Infoway's role.
- 2. Describe the blueprint for the EHR in Canada and the role of Drug Information Systems (DIS)
- 3. Outline the objectives, strategy and expected benefits from DIS development in Canada
- Provide the audience with an understanding of the potential timeframe and implications of DIS development in each jurisdiction across Canada

Self-Assessment Questions

- 1. What are the main elements of an Electronic Health Record according to Canada Health Infoway?
- 2. What are some of the key benefits of Drug Information Systems – for patients, physicians and pharmacists?
- 3. What are the main implementation challenges associated with DIS implementation?

TNT: Blasting LDL to Lower Targets

Lynn Yang, BScPhm, ACPR, University of Ottawa Heart Institute, Ottawa, ON

Several large, randomized, controlled trials have demonstrated that HMG-CoA reductase inhibitors (statins) reduce the risk of death or cardiovascular events over a wide range of cholesterol levels. A previous trial has shown that lowering low density lipoprotein (LDL) below currently recommended levels benefits those with acute coronary syndrome. This presentation will focus on evidence for lowering LDL below current targets in patients with stable coronary heart disease (CHD).

Goals and Objectives

- To demonstrate that achieving LDL levels lower than target may yield more benefits than just reaching target levels of LDL in stable CHD patients.
- 2. To make pharmacists aware of new target LDL levels in hyperlipidemia guidelines.

18

RÉSUMÉS DES CONFÉRENCIERS

Self-Assessment Questions

- 1. What are the target values for LDL?
- 2. What benefits are achieved by lowering LDL to target levels or lower?
- 3. Should all patients with CHD be started on a statin regardless of LDL level?

Drotrecogin alfa (activated) for the Treatment of Severe Sepsis: Piecing Together the ENHANCE Study

Sal Kanji, BScPharm, PharmD, The Ottawa Hospital and Ottawa Health Research Institute, Ottawa, ON

Severe sepsis occurs when the body's normal protective response to infection is overwhelmed resulting in a systemic inflammatory and procoagulant state leading to multi-organ failure. It is common among adults admitted to the ICU and has a mortality rate of 30-60%.

In 2001 the PROWESS trial described the first novel anti-sepsis therapy, drotrecogin alfa (activated), to significantly reduce the mortality associated with severe sepsis.

\A subgroup analysis of this study suggested that the mortality benefit may be limited to more severely ill patients (i.e., APACHE II score \geq 25). In December of 2002 Canadian guidelines were published suggesting that its use be limited to more severely ill patients and in March of 2003 drotrecogin alfa (activated) was made available in Canada.

Since the PROWESS trial was published, two more phase III-IV studies have been completed but not published. The ADDRESS trial (mandated by the FDA) was designed to evaluate mortality benefit with drotrecogin alfa (activated) in less severely ill patients with severe sepsis. The ENHANCE study was a large worldwide open label study that was conducted to further evaluate the mortality benefit and safety of drotrecogin alfa (activated). While neither of these trials have been published in full, a significant amount of data is available from partial publications, published abstracts, poster presentations, and company released data. This data will be compiled and reviewed in the context of how it relates to patient selection, timing of administration and safety.

Goals and Objectives

- To compile and review the available data from the unpublished ENHANCE trial and identify issues related to patient selection, drug administration and safety that warrant review.
- 2. To emphasise the importance of post-marketing surveillance of new drugs.

Self-Assessment Questions

 Should patients diagnosed with severe sepsis and single organ failure receive drotrecogin alfa (activated)? 2. What is the time window after diagnosis of severe sepsis after which drotrecogin alfa (activated) should not be administered?

Pharmacy Technician Delegation: Opportunities and Challenges

Anne-Marie Dugal, The Ottawa Hospital; Mike Tierney, Canadian Coordinating Office for Health Technology Assessment, Ottawa, ON

The goal of this session is to describe the use of pharmacy technicians to manage a clinical drug trial service in a hospital and to discuss the opportunities and challenges for the delegation of responsibilities that have traditionally been held by pharmacists, to pharmacy technicians.

The Pharmacy Department of the Ottawa Hospital actively supports approximately 60-70 clinical drug trials at any time and the clinical drug trial service of the department is largely delegated to pharmacy technicians. Responsibilities include protocol review, randomization, blinding, drug preparation, inventory control and drug accountability, meeting with study monitors, on-call support and billing. These activities are recognized in the job description and the classification of these positions. Support is provided by the department's drug information service and responsibility is assumed by pharmacy management.

This service provides an example of how hospital pharmacy can extend the role of the pharmacy technician to improve the efficiency and effectiveness of departmental operations. However, there is much variation in the degree of delegation amongst practice sites and across provincial jurisdictions. Regulatory, institutional and practice initiatives will be presented to illustrate the opportunities and challenges in moving forward with delegation to pharmacy technicians.

Goals and Objectives

- 1. To describe a pharmacy technician-managed clinical drug trial service.
- To describe the challenges of delegation of responsibilities traditionally held by pharmacists, to pharmacy technicians.
- To update CSHP members of the activities of the Task Force on Delegation of Functions to Pharmacy Technicians.

Self-Assessment Questions

- 1. What are the opportunities for delegating additional functions to pharmacy technicians in your institution?
- 2. What steps and processes need to be in place to safely delegate additional functions to pharmacy technicians?

Use of Old Drugs for Neuropathic Pain in Palliation – Methadone, Ketamine, Lidocaine

Sallyanne Tierney, BScPhm, SCO Health Service, Ottawa ON

Pain in palliative patients is challenging to treat and a threat to a patient's quality of life. Traditional mu opioids such as morphine, hydromorphone used to alleviate neuropathic pain are often ineffective and can result in opioid toxicity. Drugs such as: methadone, ketamine and lidocaine are finding new indications in difficult to treat neuropathic pain syndromes.

The basis of the neurobiology of pain and especially the phenomenon of neuropathic pain are important in understanding the new indications for these old drugs. Neuropathic pain represents a diverse group of conditions, and one single mechanism cannot explain the underlying pathology of these syndromes. The NDMA pathway is a major excitatory CNS system involved in the neurobiology of pain. Methadone is a combination of an opioid receptor agonist and NDMA receptor antagonist. Ketamine, a NDMA receptor antagonist combined in subanesthetic doses with mu opioids can help to manage difficult pain, reduces overall opioid dose and reverses opioid toxicity. Nerve conduction is mediated in part by changes in ion concentration across membranes. Lidocaine is a sodium channel blocker agent and thus interrupts the nerve conduction channels. It is beneficial in treating both neuropathic pain and mixed (neuropathic and nociceptive) pain syndromes.

Goals and Objectives

- To provide pharmacists with an understanding of the basic neurobiology of pain, nerve conduction, pain receptors as it relates to pharmacologic treatment.
- To appreciate the diversity of neuropathic pain syndromes and the multi-modal approach to its treatment.
- To identify the effects, precautions, and drug interactions of drugs such as methadone, ketamine and lidocaine in treating neuropathic pain.

Self-Assessment Questions

- 1. What is the rational for using NDMA receptor antagonists or Sodium channel blocking agents in treating pain?
- 2. What should patients taking methadone for pain treatment be told regarding food and drug interactions?

Challenges of the Special Access Programme (SAP) – A Regulator and a Hospital Pharmacist's Perspectives

Joanne Garrah, BSc, MSc, Health Canada, Special Access Programme, Ottawa ON, Darcy L. Nicksy, BScPhm, RPh, Hospital for Sick Children, Toronto, ON

Health Canada's Special Access Programme is an emergency mechanism to provide limited access to products that are not available to practitioners treating patients with serious or life-threatening conditions, when alternatives have failed or are not available.

In recent years, the SAP has experienced tremendous pressure from manufacturers, health care professionals and patients to provide unimpeded access to products at many different stages of product development including: approved drugs that were never marketed; drugs that are in shortage or were discontinued and; approved drugs that were withdrawn from the market because of safety issues. In many cases, this has resulted in intentional and unintentional misuse of the programme and has challenged the programme from a regulatory, policy and operational perspective.

At the front-line hospital level the challenges include: confirmation of authorization (or not); delays in shipments for acutely ill patients; future use versus "borrowing" drug on hand; paper work and tracking of all patients for high use items, especially those previously marketed and either on backorder or discontinued by the manufacturer; after hours access to authorization and drug supply; knowing what drugs are on the SAP list for consideration; delays in getting a brand new drug on the list and subsequently to the patient; pharmaceutical compounding from chemicals not acquired in Canada; excessive delays for controlled drugs or narcotics.

The goal of this session is to provide a regulatory overview of the SAP and to discuss the challenges that pharmacists face on the front line in accessing products on an emergency basis through the SAP. A panel discussion will allow participants to ask questions.

Goals and Objectives

- To provide pharmacists with an understanding of some of the challenges faced by both regulators and front line pharmacists in the operation and administration of the Special Access Programme (SAP)
- 2. To present pharmacists with solutions as to how to overcome some of these challenges.

Self-Assessment Questions

- 1. What is the mandate of the SAP?
- 2. List 5 challenges faced by hospital pharmacists in dealing with the SAP.

Giving And Receiving Constructive Feedback

Helen Roberts, B. Commerce, Masters Adult Education, Delta, B.C.

Pharmacists in a hospital setting often find themselves in situations where they are required to provide constructive feedback to students and residents. While this is an expectation of the pharmacists' role most individuals feel some anxiety in these situations. One of two results often occur due to this discomfort. Either the feedback is shared in a way that the student/resident cannot hear the message or key information is withheld. In either case this is a loss for the resident/student, it may also negatively impact the peers and patients of the resident/student.

What prevents most pharmacists from giving feedback is the lack of tools and training in this area. Once people feel confident that they are taking a fair and balanced approach; when they sense they are choosing words with will not cause and explosive reaction; and, when they have developed a clear idea of how to respond if people react negatively, their willingness to provide feedback and the effectiveness of their efforts increases dramatically.

An additional issue which will be addressed is the participants personal reaction to feedback. If an individual can become more open to feedback, no matter how poorly it is provided, it opens a wide range of possibilities for personal development. How one responds to "criticism" also impacts ones willingness to give it. A persons' reluctance give feedback will diminish as their ability to hear it increases.

Goals and Objectives

- 1. To help participants find ways of giving and receiving difficult feedback
- 2. To prepare for a negative (and positive) reaction
- 3. To help those who do not hear the message, "get it"

Self-Assesment Questions

- 1. Am I aware of the behaviours I have that might get in the way of providing effective feedback?
- 2. What are the key actions for giving and receiving constructive feedback?

Drugs Are Technologies Too: An Overview of Health Technology Assessment at the Canadian Coordinating Office for Health Technology Assessment (CCOHTA)

Donald R. Husereau, BScPharm, MSc, CCOHTA, Ottawa, ON

The goal of this session is to provide pharmacists with an understanding of what health technology assessment is, how it is currently conducted nationally and internationally and how it can be useful to them in their practice.

A health technology can be defined as any intervention inteneded to promote health; prevent, diagnose or treat disease; or aid in rehabilitation or long term care. In addition to drugs, health technolgies include vaccines, devices, equipment, materials, medical and surgical procedures, and health systems.

Health technology assessment is a multidisciplinary field of policy analysis that studies the medical, social, ethical, legal, economic and organisational implications of the development, diffusion, and use of health technologies. Its goal is to provide input into decision making in policy and practice.

The Canadian Coordinating Office for Health Technology Assessment (CCOHTA) was established in 1989. It is an independent, not-for-profit corporation funded by Federal, Provincial and Territorial (F/P/T) health ministries. As such, CCOHTA is a primary source of objective, evidence-based information on drugs, medical devices & health systems.

This session will provide in more detail the methods used to produce high quality health technology assessments, the issues that need to be considered when conducting assessments and differences in approaches of HTA nationally and internationally. It will also provide information about other HTA organizations and HTA-related initiatives that are occurring now and in the future.

Goals and Objectives

- To provide pharmacists with an understanding of the field of health technology assessment and how it is practiced
- To give pharmacists an understanding of what methods are required for rigorous health technology assessment

Self-Assesment Questions

- 1. What is health technology assessment and who benefits from it?
- 2. What should I consider when conducting HTA?
- 3. When is HTA information useful to me and where can I find it?

Metabolic Disturbances Associated with the Use of the Atypical Antipsychotics

Barbara Thomas, PhC, Clinical Pharmacist, Waterford Site, Health Care Corporation of St. John's, NL

Antipsychotic medication is an integral component of treatment for those with psychotic disorders. The introduction of the atypical antipsychotics over the past decade has led to significant advantages in the care of these individuals as the atypical agents have clearly shown less potential to cause extrapyramidal side effects (EPS) and tardive dyskinesia (TD).

However, use of these newer agents has been associated with metabolic disturbances including weight gain, diabetes and dyslipidemias. Because of the close associations between these metabolic disturbances and cardiovascular disease, there is heightened interest in the relationship between the atypical antipsychotics and the development of these major cardiovascular disease risk factors.

As the use of these agents continues to grow and expand into new indications such as bipolar affective disorder, it is crucial that we define and utilize monitoring parameters and treatment strategies to minimize risks for cardiovascular disease in this vulnerable patient population.

Goals and Objectives

- Review data on the prevalence, patterns, and etiology of the various metabolic disturbances associated with the atypical antipsychotics including weight gain, diabetes and dyslipidemias
- 2. Discuss contributing factors that may affect the occurrence of these metabolic disturbances as well as their management
- Identify monitoring parameters that should be employed with atypical use to appropriately assess for the occurrence of these metabolic adverse effects
- Review treatment strategies that may be helpful in the prevention and treatment of these disturbances

So You Want to Be an Infectious Diseases Pharmacist

Margaret Gray, BSP, Capital Health, Edmonton AB, Rosemary Zvonar, BScPhm, The Ottawa Hospital, Ottawa, ON

Studies have consistently shown that antibiotic utilization is suboptimal 50% of the time. In addition, antimicrobials consistently rank as one of the top expenditures in a hospital or health region's drug budget. These factors, combined with the challenges of treating resistant organisms that result from inappropriate antibiotic use, make the area of infectious diseases an ever-increasing focus of hospital drug – and staff – budgets.

The goal of this session is to reinforce the importance of appropriate antimicrobial use as a public health issue (within the hospital environment) and to highlight the important role pharmacists can play in improving antimicrobial use within their institution. The desired outcomes include a reduction in the proliferation of multi-drug resistant organisms and a decrease in antimicrobial expenditures, without compromising patient care.

The workshop facilitators will outline key issues to support the establishment of an Infectious Diseases or Antimicrobial Utilization position in your institution. Practical strategies and approaches to optimize antimicrobial use in the hospital setting will be provided. The second part of the workshop will focus on pharmacist skills and resources needed to work in an environment where infectious disease remains a significant contributor to patient morbidity and mortality.

Goals and Objectives

- To provide justification for the implementation of clinical Infectious Disease pharmacy services or an Antimicrobial Utilization program in the hospital setting.
- 2. To provide pharmacists with tools and resources to feel comfortable in providing care to patients with infectious complications.

Self-Assesment Questions

- Describe three targeted areas or programs related to infectious diseases in which individual pharmacists can have an impact within their institution
- 2. Discuss the pharmacists' role in a multidisciplinary team to enhance antimicrobial utilization.

Complete Care of Patients with Diabetes

Derek Jorgenson, BSP, PharmD, Saskatoon Health Region, Saskatoon, SK

Realistically speaking, diabetes is not so much a disease as it is a risk factor for a multitude of other diseases. Luckily, the development of many of these other diseases can be delayed or even prevented using a variety of risk reduction strategies. Unfortunately, many of these strategies continue to be underutilized, despite the aging nature of the evidence that supports their use.

The value of including a pharmacist within the immediate circle of care of patients with diabetes is now well recognized by those within the medical world, as well as by members of the public. In addition to being a patient educator, pharmacists must be prepared to take the primary responsibility for managing these patients' very complex drug regimens.

RÉSUMÉS DES CONFÉRENCIERS

This workshop will attempt to improve the participants' comfort level in providing pharmaceutical care for patients with diabetes. A generalist pharmacist, not an expert in diabetes care, will facilitate this case based workshop. Participants will use their existing knowledge base, in addition to the many "diabetes care tools" available, to demonstrate how a generalist pharmacist can identify and solve complex drug related problems in patients with diabetes, without being "experts". This session will require the interaction of the participants to be of value. Please arrive prepared to share your thoughts with the group.

Goals and Objectives

- To improve the participants' comfort level in providing pharmaceutical care for patients with diabetes
- 2. To make participants aware of the many resources available to assist in the provision of pharmaceutical care for patients with diabetes

Self-Assessment Questions

- List three resources (print or electronic) that can be used to assist in the provision of pharmaceutical care to patients with diabetes?
- 2. Should all diabetics be taking a statin regardless of their cholesterol level?
- 3. Which diabetics should be taking ASA for vascular protection?

The 10-minute Neurological Exam for Pharmacists of all Ages

Rakesh V. Patel, MD, PharmD, MSc, Staff Intensivist, University of Ottawa, Ottawa, ON

The Neurologic examination is steeped in tradition and can be quite mystifying and magical to all except the seasoned Neurologist. It is an exam that requires strict concentration by the patient and examiner. It has many components. The components utilized depend on the clinical situation and the ability of the patient to co-operate.

The effects of drugs on the Neurologic exam can vary from subtle to obvious. It all depends on the drug and amount taken.

There is no way that I can teach you, nor will you learn, the entire exam in this one session. That should not be the point. The point is to de-mystify the exam so that you can interpret the clinical findings documented in the patient's chart or observed by you during the course of your interaction with the patient, in order to help you identify, solve and prevent drugrelated problems.

The knowledge may also come in handy to help you identify the effects of too many adult beverages, consumed during this conference, on your senses. Cheers!

Goals and Objectives

- To provide pharmacists with a practical understanding of the basic screening Neurologic exam.
- 2. To enable pharmacists to recognize some of the effects drugs may have on the Central and Peripheral Nervous systems in order to identify, solve and prevent drug-related problems.

Medication Reconciliation: A New Patient Safety Goal

Ann Nickerson, BSc(Pharm), South-East Regional Health Authority, Moncton, NB

The driving force behind the concept of medication reconciliation is preventing adverse drug events. Studies have revealed that over half of all hospital medication errors occur at the interface of care including admission, and/or transfer to another setting, service provider or level of care within or outside the hospital setting. An accurate medication history on admission is an integral step in preventing adverse events. The most common error is omitting a medication that is taken at home. This omission may lead to further drug-related problems such as interruption of drug therapy or overlooking the root cause of the admission. At discharge, appropriate medication reconciliation and communication of any medication changes may prevent adverse drug events once the patient returns home. It has been reported that through a series of interventions using the medication reconciliation process, the rate of medication errors was reduced by 70% and adverse drug events by over 15%.

CCHSA expects that each accredited organization will have implemented or be working on implementation of the new patient safety goal of medication reconciliation by January 2006.

Medication reconciliation has been defined by the CCHSA as the process which ensures the collection and communication of accurate client/patient medication with the ultimate goal of facilitating continuity of pharmaceutical care for patients/clients at admission/beginning of service and/or at discharge/transition/end of service (e.g. from hospital to home or another level of care/service).

Goals and Objectives

- To provide pharmacists with an understanding of CCHSA new patient safety goals and practices as they apply to medication reconciliation
- 2. To enable pharmacists to have tools and an understanding of the key points in the collection and communication of accurate client/patient medication information both at admission and at discharge.

Self-Assesment Questions

- 1. What are the 3 critical steps in the process of medication reconciliation?
- 2. What key transition areas in my hospital are problem-prone points in our medication management system?

Solid Organ Transplant 101 for Pharmacists

Nilu Partovi, PharmD, Vancouver General Hospital, University of British Columbia, Vancouver, BC

Over the last decade, the introduction of the new immunosuppressive agents has facilitated the shortterm goal of reducing the incidence of acute rejection in Solid Organ Transplantation (SOT) recipients. However, as transplant recipients remain on these agents the impact of long-term use of anti-rejection medications remains unknown. The long-term success of SOT lies in the appropriate use of immunosuppressive medications. The goal of immunosuppression is to provide the transplant recipient with safe and effective treatment after transplant while minimizing the toxicities associated with the long-term use of immunosuppressive agents.

This presentation will provide an overview of the current immunosuppressants used in Solid Organ Transplantation, the advantages and disadvantages of different protocols, and controversies associated with monitoring of these agents.

Goals and Objectives

At the conclusion of this presentation, participants should be able to:

- 1. Describe the basis immune response to allografts.
- 2. Define the basic principles of immunosuppressive medications.
- Recognize the advantages and disadvantages of common immunosuppressive medications used in solid organ transplant recipients.
- 4. Be familiar with importance of therapeutic drug monitoring for transplant immunosuppressants.
- 5. Describe strategies to improve long-term graft survival.

Tuesday, August 16 • Mardi le 16 août

Integrating a Pharmacist into Family Practice: Qualitative Results from the IMPACT Study

Barbara Farrell, BScPhm, PharmD, FCSHP – SCO Health Service and Elisabeth Bruyere Research Institute, Ottawa, ON, Kevin Pottie, MD, MCISc, CCFP – Elizabeth Bruyere Research Institute and University of Ottawa, Ottawa, ON (On behalf of IMPACT investigators)

The IMPACT study (Integrating family Medicine and Pharmacy to Advance primary Care Therapeutics) is an Ontario Primary Health Care Transition Fund project funded from March 2004 - March 2006. Seven pharmacists were integrated into physician-led group family practices for one year. Pharmacists provided patient medication assessments, drug information, academic detailing and developed office system innovations.

We examined the pharmacists' experiences as they integrated and adapted to meet the drug-related needs of family practice settings. We delineated factors that facilitated and hindered integration. A qualitative design was used involving pharmacist narrative reports, field notes, focus group and N-VIVO software. Researchers used immersion and crystallization to identify codes and iterative grounded theory to determine themes.

The integration process was challenging and rewarding for pharmacists. They characterized the integration process as an emotional "rollercoaster," complete with successes (feeling valued, contributing concretely to patient care), frustrations (feeling underutilized) and fears (being a nuisance, working too slowly). Pharmacists relied on adaptive strategies and practical demonstration of potential value to physicians to facilitate integration. They identified mentors, allied health professionals and accommodating doctors as key supports. System supports included office space promoting accessibility to physicians, communication tools, and participation in practice meetings or education sessions.

Goals and Objectives

- To describe the experience of pharmacists as they integrated and adapted to meet the drug-related needs of family practice settings.
- 2. To describe factors that facilitated and hindered their integration.

RÉSUMÉS DES CONFÉRENCIERS

Self-Assessment Questions

- 1. What evaluation approach and methods were used to examine pharmacist integration into family practice in the IMPACT study?
- 2. How can these evaluation results be utilized in planning for future integration of pharmacists into family practice settings?

Aboriginal Health Care Issues

Kurt B. Schroeder, BScPharm, Queensway-Carleton Hospital, Ottawa, ON

The goal of this session is to provide pharmacists with a broader understanding of the current and historical health care issues faced by Canadian Aboriginal populations.

From the point of first contact between Europeans and Native populations of North America, infectious and non-infectious diseases have dramatically altered the course of the health and culture of Canada's founding people. Small pox, influenza, tuberculosis, and current issues such as diabetes, environmental contamination, and mental health issues have all had significant impacts. The health status of First Nations continues to be shaped by socioeconomic factors such as high unemployment rates, substandard housing, and inadequate access to clean drinking water. Acute health care services are delivered to populations living on remote reserves in a different manner from provincial health programs thereby becoming an issue of concern. Genetic links between disease and First Nations people have yet to be fully elucidated although recent research has contributed to a better understanding of diabetes. A traditional reserve-based model may be ineffective in meeting the changing needs of Aboriginal populations as the demographics shift to an urban population. The role of the pharmacist has been under utilized in helping to address Aboriginal health issues and there is a great potential for an expanded role for clinical pharmacy services.

Goals and Objectives

- To provide pharmacists with an understanding of the impact that diseases have had on Canadian Aboriginal populations.
- 2. To provide a better understanding of health service delivery on first nation reserves.
- 3. To review the contemporary health issues affecting Aboriginal patient populations.

Self-Assessment Questions

- 1. What epidemiologic factors predispose aboriginal populations to diabetes?
- 2. How are acute health care services provided differently for patients living on reserve from patients living elsewhere in Canada?

New Antifungals – What's up with that?

Alfred Gin, BScPharm, PharmD, Health Sciences Centre, Winnipeg, MB

The management of invasive fungal infections (IFI) is challenging. Depending on risk factors and neutropenia status, IFI related mortality is extremely high despite treatment with traditional antifungals such as amphotericin B. Amphotericin B (AMB) has been considered the gold standard but is associated with renal and infusion-related adverse effects. Lipid formulations of AMB have decreased these events but not completely. Within the last 2 years, antifungals such as caspofungin and voriconazole have become available. Caspofungin is the first of the novel class of echinocandin antifungals, which inhibit the synthesis of the fungal cell wall polysaccharide beta-1-3-glucan. Voriconazole is a newer triazole antifungal which like all other azoles inhibit fungal lanosterol 14-alpha-demethylase thus inhibiting ergosterol formation. These agents exhibit broad activity against many Candida spp. and Aspergillus spp.. Depending on the yeast/mould, these agents may exhibit fungicidal activity. Clinical studies support the use of these agents in the specific management of IFIs. Other investigational antifungals include micafungin (echinocandin), posaconazole and ravuconazole. Pharmacists should be aware of the potential for adverse effects, drug interactions and cost implications with these new agents. This presentation will review the pharmacology, efficacy, adverse effects, role and implications with the new antifungals.

Goals and Objectives

- 1. To provide an overview of new antifungals
- 2. To identify potential patient care cost issues with the new antifungals.

Self-Assessment Questions

- 1. What patient populations are most likely to receive these new agents?
- 2. List the cytochrome P450 systems that metabolize voriconazole?

Addressing The Hospital Pharmacy Management Crisis: Development of Strategies & Solutions (A Workshop)

Note: Funding for this workshop has been provided by the Canadian Institutes of Health Research (CIHR), Institute of Health Services and Policy Research (IHSPR)

Neil J. MacKinnon, PhD, RPH, Dalhousie University College of Pharmacy, Halifax, NS

The goal of this session is to provide an interactive forum (a workshop) where hospital pharmacy directors and managers can discuss issues related to retention, recruitment, and leadership and where possible solutions to these challenges can be generated.

In recent years, papers have documented the severe shortage of hospital pharmacy directors and the related problems of recruitment and retention, and gaps in the managerial competencies of current directors. A survey of 254 Canadian pharmacy directors identified which managerial competencies are deemed to be important by these individuals, the self-assessed skill level of these competencies by these individuals, and gaps between the perceived importance and skill level. A qualitative analysis identified several themes:

- many managers in rural hospitals feel overwhelmed and unable to sufficiently utilize their managerial skills,
- 2. the work environment has had a negative impact on morale,
- 3. difficulty in recruitment and retention has had a negative impact on departments of pharmacy, and
- 4. directors perceive a need for more management training.

With pharmaceuticals being the second largest and fasting rising category of healthcare expenditures, and the demand for a safe and effective medication use system, the ramifications of a leadership crisis in hospital pharmacy departments are widespread.

Goals and Objectives

- To discuss the best approaches to improving the recruitment and retention of hospital pharmacy directors
- To explore the training/experiential methods that are most effective at nurturing the next generation of leaders in hospital pharmacy practice in Canada
- To consider how changing demographics influence the work experiences and expectations of hospital pharmacy directors

Self-Assesment Questions

- 1. What is the current state of hospital pharmacy management in Canada?
- 2. Are there effective strategies that could be used to attract pharmacy students to hospital pharmacy management?
- 3. How can the training of hospital pharmacy directors, both current and future, be optimized?

The Role of the Microbiology Lab in Infectious Diseases

Baldwin Toye, MD, FRCPC, The Ottawa Hospital, Ottawa, ON

This session will provide an overview of the microbiology laboratory and its role in the

management of patients with infectious diseases. Pharmacists must be familiar with the basic interpretation and limitations of microbiology results in order to aid in clinical decision making with respect to selection and dosing of antimicrobials. The laboratory is involved in the diagnosis and treatment of infectious diseases through the isolation, identification, and susceptibility testing of microorganisms, as well as the interpretation and reporting of such results. The effectiveness of the laboratory is highly dependent on a properly collected and transported specimen, appropriate for the type of suspected infection. For certain specimens, a Gram's stain may provide preliminary information that may be useful for empiric therapy of a patient prior to the availability of culture results. A positive culture does not necessarily indicate infection or clinical significance but must be interpreted in the context of the clinical picture. This is particularly important when interpreting positive sputum cultures or blood and wound cultures growing common skin organisms. In vitro susceptibility testing of bacterial pathogens is routinely performed to provide therapeutic guidance but there are limitations in the methodology and interpretive criteria available for some pathogens. Bacteria with certain resistance mechanisms will test "susceptible" to an antibiotic but are associated with clinical failures if treated with that agent. In addition to providing patient specific results, the microbiology laboratory can also indirectly impact treatment decisions and antibiotic stewardship programs by providing hospital or ward-specific antibiograms, selective and clinically relevant susceptibility reporting, and other clinical programs.

Goals and Objectives

- To provide pharmacists with an understanding of the methods used in a diagnostic microbiology laboratory and the limitations of such methods, particularly those associated with susceptibility testing.
- 2. To illustrate how to interpret Gram's stains, culture, and susceptibility results for various clinical specimens.

Self-Assessment Questions

- Give an example of suboptimal clinical response to an antibiotic despite "susceptible" in vitro results and the explanation for it.
- 2. Give two examples of specific programs where the microbiology laboratory can significantly influence the clinical outcomes of patients.
- 3. Under which situations might a cultured organism(s) be considered "contamination" or "colonization"?

Pharmacoeconomics of Infectious Diseases Pharmacotherapy: From Assessment to Decision

Erwin Friesen, BSc(Pharm), PharmD, Capital Health, Edmonton, AB

Using pharmacoeconomic information in making sound policy decisions is where "the rubber hits the road". This workshop will examine two "infectious disease" cases and review how pharmacoeconomics information was used in the drug review process for Capital Health Drug Formulary and how it informed the recommendation/decision making process.

The workshop leader will relate the experience of Capital Health drug evaluation process and Drugs and Therapeutics Committee (DTC). The DTC was established in 1995 for the regional health authority. The Capital Health DTC currently manages drug policy and formulary decisions for 14 active treatment sites in the region. The review process is predicated on the principles of evidence-based decision making and consideration of the scientific, therapeutic, clinical and pharmacoeconomic merits of drug products. The DTC provides advice and recommendations on funding of drug products and program policy to the Regional Medical Advisory Council.

The underlying question that needs to be addressed in the deliberations is whether the drug product under review is 'good value for money'. In formulating the recommendations, Capital Health attempts to incorporate pharmacoeconomic information whenever possible; however, a number of challenges and barriers to consistently being able to do so exist.

Goals and Objectives

- 1. Provide an overview of how pharmacoeconomics information is used in Capital Health in the antimicrobial drug review process
- Illustrate how pharmacoeconomic information has been used in the recommendation/decision making process with two examples
- Discuss the challenges, barriers, pros and cons of incorporating Pharmacoeconomics information into the review process

Self-Assesment Questions

- 1. What are two clinical data limitations when evaluating pharmacoeconomic information?
- 2. Which data is more useful in pharmacoeconomic analysis, efficacy or effectiveness data?

Bortezomib

Darcy McLurg, BSc(Pharm), The Ottawa Hospital, Ottawa, ON

Multiple myeloma remains a challenge to treat. Depending on the stage of the disease, therapy ranges from watch and wait to stem cell transplantation. The disease eventually relapses in nearly all patients. Bortezomib is a novel proteosome inhibitor with antimyeloma activity. It has been shown to improve response in patients who have failed at least two lines of therapy.

Bortezomib is given on a 3-week cycle as an IV bolus injection. The patient is given 1.3mg/m2 IV on days 1,4,8 and 11 followed by a 10-day rest. Each dose must be separated by at least 72 hours.

Adverse effects requiring dosage adjustment include peripheral neuropathy and thrombocytopenia. The most commonly reported adverse effects include fever, diarrhea, vomiting, dehydration, and nausea.

No drug interaction studies have been completed to date.

There are no randomized, controlled studies to date which have looked at overall survival benefits but phase 2 studies have shown a promising response rate (CR + PR) at a median of 38 days. Bortezomib is also being studied in combination with other agents such as liposomal doxorubin and dexamethasone.

Goals and Objectives

- To briefly review mechanism of action, dosing, adverse effects and interactions of bortezomib
- To discuss place in therapy in view of cost implications

Self-Assesment Questions

- What is the dose of bortezomib?
- What are the two most common adverse effects of bortezomib?
- Which patients should receive bortezomib?

Memantine – A Review of its Role in Alzheimer's Disease

Alexander Kuo, BScPharm, ACPR, The Ottawa Hospital, Ottawa, ON

The number of people affected by Alzheimer's disease (AD) is increasing considerably as our population ages. Previously, the majority of pharmacologic treatment focused on the deficiency of acetylcholine associated in AD by using cholinesterase inhibitors.

More recently, it is thought that overstimulation of the N-methyl-D-aspartate (NMDA) receptors by glutamate results in neuronal damage and has alternatively been implicated in the pathogenesis of AD. Therapy to prevent this progression logically utilizes antagonists of such receptors. Memantine is an NMDA antagonist that is indicated in the symptomatic treatment of patients with moderate-tosevere dementia of the Alzheimer's type. In a randomized, double-blinded, controlled trial, memantine was compared to placebo in the treatment of moderate-to-severe AD. It was concluded that there was significantly less clinical deterioration and better cognitive and functional outcomes in the treatment group compared with placebo. Furthermore, in another randomized. double-blinded, controlled trial, memantine was compared with placebo in patients with moderate-tosevere AD already receiving stable treatment with donepezil. Patients in the memantine+donepezil group demonstrated significantly better outcomes than placebo+donepezil on measures of cognition, activities of daily living, global outcome, and behaviour. In both of these trials, adverse events were not significantly different from placebo indicating that memantine is well tolerated.

Goals and Objectives

- 1. To discuss the pharmacology of memantine.
- To review the efficacy and safety of memantine in patients with moderate-to-severe AD based on clinical trial data.

Self-Assessment Questions

- 1. How effective and safe is memantine?
- 2. What is memantine's place in therapy: is it beneficial to add therapy in patients with moderate-to-severe AD already receiving stable treatment with donepezil or other cholinesterase inhibitors?

The Cardiovascular Safety of COX-2 Inhibitors: What Should We Do Now?

Stephen Shalansky, PharmD, FCSHP, Research Coordinator, Pharmacy Dept, St. Paul's Hospital, Clinical Professor, Faculty of Pharmaceutical Sciences, UBC, Vancouver, BC

The recent worldwide withdrawal of rofecoxib and valdecoxib has raised questions about the safety of other available coxibs and NSAIDs. The comparative pharmacodynamics, clinical trial evidence, and Health Canada warnings on this topic can be used to formulate advice for patients requiring analgesic and anti-inflammatory medications.

COX-2 specificity appears to predict the potential for cardiovascular toxicity amongst the coxibs, and this has been reflected in most clinical and epidemiological trials published to date. Although clinical trials have not evaluated cardiovascular endpoints as the primary outcome, the trials do provide a large amount of cardiovascular safety data in a range of populations. There is less direct evidence available to assess the cardiovascular safety of non-selective NSAIDs. The FDA hearings on the cardiovascular safety of coxibs in February 2005 assembled a wealth of information and expertise on this topic. This information, and the resultant statements issued by the FDA and Health Canada are useful tools for formulating recommendations for all patients, including those with cardiovascular disease.

While celecoxib appears to pose less risk for cardiovascular toxicity than rofecoxib or valdecoxib, it should not be used in patients with heart disease and should be used cautiously in patients with cardiovascular risk factors. There is little evidence to evaluate the cardiovascular safety of melocoxam, but its pharmacology suggests a risk similar to celecoxib. Alternatives to coxibs include prescription NSAIDs, over-the-counter ibuprofen, acetaminophen or higher dose aspirin; however, patients should be made aware of cautions associated with each option including potential cardiovascular toxicity of all NSAIDs. A patient information sheet on this topic will be available as an example.

Goals and Objectives

- To briefly review the pharmacodynamics of coxibs and NSAIDS for the purpose of understanding differences in cardiovascular risk potential amongst these agents.
- 2. To review the clinical trial evidence evaluating the cardiovascular toxicity of coxibs and NSAIDS.
- 3. To review Health Canada and FDA recommendations regarding the cardiovascular safety of coxibs and NSAIDs.
- 4. To present alternatives to coxibs, and review relevant safety information.
- 5. To provide pharmacists with an understanding of the above topics for purpose of counseling patients with and without cardiovascular disease who require medication for mild to moderate pain and inflammation.

Self-Assessment Questions

- Health Canada recommends that caution should be used for patients taking celecoxib who have significant risk factors for heart attack or stoke. What risk factors should be considered?
- 2. Patients may choose over-the-counter ibuprofen as an alternative to coxibs, however ibuprofen may interfere with the antiplatelet effects of low dose aspirin. How can this interaction be avoided?

Sunday, August 14 • Dimanche le 14 août

Viewing: 10:00-10:30 Presentation: 12:00-14:00

- 1. National Survey of Hospital Policies on Patients' Own Medications
- 2. Systematic Literature Review of Patients' Own Medication use in Hospitals
- 3. Impact of Drug Policy Tools and Techniques on Economic, Clinical and Humanistic Outcomes in Canada: A Systematic Review
- 4. Patient & Health Professional Perceptions of Medication Errors: Identifying Contributing Factors and Solutions
- 5. Implementing and Assessing the Benefits and Feasibility of the "Safe Sampling" Pilot Project in the Community
- 6. Implementation of Telepharmacy Care in a Northern Ontario Hospital

- 7. Post-Pertussis Exposure Prophylaxis with Erythromycin: Follow-up for Possible Infection and Infantile Hypertrophic Pyloric Stenosis
- 8. Use of Learning Needs Assessment to Develop Continuing Education Programs for Pharmacy Technicians in the Winnipeg Regional Health Authority
- 9. Formulary Management in an Environment of Cost-Containment in Capital Health
- Cost-Effectiveness of Patients Self-Managed vs. Physician-Managed Oral Anticoagulation: A Bayesian Approach

NATIONAL SURVEY OF HOSPITAL POLICIES ON PATIENTS' OWN MEDICATIONS

Heather Lummis¹, Ingrid Sketris², Mary Ellen Gurnham¹, Sander Van Zanten^{1,2}

¹ Capital Health, Halifax, NS and ² Dalhousie University, Halifax, NS

Rationale: Patients' own medications (POM) may be used in hospitals under certain circumstances but there may be legal and safety issues. There is very little known about the use of POMs in Canadian hospitals, although POM programs are common in other countries.

Objectives: To collect information on POM policies and current practices.

Methods: Surveys were emailed to 166 pharmacy directors of hospitals with \ge 50 acute care beds. Addresses were obtained from the Lilly Hospital Pharmacy Survey.

Results: The response rate was 52%. POM use was allowed only when necessary (89%), actively encouraged (8%), or not allowed (2%). The most common types of POMs allowed were nonformulary/non-stocked, prepacked, investigational, and multidose medications.

Most hospitals have a POM policy (72%), pharmacy usually verifies the medication (64%), and most require a physician's order to use POMs (70%). In hospitals that are part of a region or authority, only 49% have an approved policy. Several hospitals indicated legal issues were a challenge in developing their policy (18%).

Main advantages to the use of POMs were cost savings (67%), decreased inventory (57%), and continuity of care (19%). The main disadvantages were the potential for medication errors (51%), time consuming (32%) and loss of POMs (32%).

Conclusions: Allowing the use of POMs was very common in Canadian hospitals, although respondents had concerns about hospital liability and potential errors. It is recommended that policies be in place that describe identification, storage, and documentation procedures to address these issues.

SYSTEMATIC LITERATURE REVIEW OF PATIENTS OWN MEDICATION USE IN HOSPITALS

Heather Lummis¹, Ingrid Sketris², Sander Van Zanten^{1,2}, Mary Ellen Gurnham¹

¹ Capital Health, Halifax, NS and ² Dalhousie University, Halifax, NS **Rationale:** Using patients' own medications (POM) in institutions may save drug costs. Policymakers may be concerned about hospital liability, medication error, and other implications to patients and staff.

Objectives: To synthesize the literature to identify benefits and risks to the patient and the hospital.

Methods: Four health databases were systematically searched. Published and unpublished primary studies, letters, reports, reviews, guidelines and policies were included but not abstracts. References were reviewed and selected pharmaceutical journals and the internet were searched. Information was assessed for relevance and categorized as a primary study, review, guideline or anecdotal report.

Results: Nineteen primary studies of quasi-experimental design were identified; 15 were from the United Kingdom (UK). National pharmacy standards and practical issues such as how to identify POMs and the need for staff training were found.

Patient benefits included: more accurate medication histories, streamlined therapy by reviewing medications at admission and discharge, prevent loss and wastage of POMs, and continuity of treatment. A small number of medication errors have been reported.

Hospital benefits were cost savings although a wide variation was found. Several studies documented the workload associated with the use of POMs. Risks can be minimized when policies are developed based on best practices and with multidisciplinary input.

Conclusions: The quality of POM studies was poor and they may not apply to the Canadian health care system. Nevertheless, the literature contains many examples of benefits to the patient and hospital, as well as assistance with practical issues.

IMPACT OF DRUG POLICY TOOLS AND TECHNIQUES ON ECONOMIC, CLINICAL AND HUMANISTIC OUTCOMES IN CANADA: A SYSTEMATIC REVIEW

MacKinnon NJ, McCaffrey KJ, Hartnell NR, Dalhousie University College of Pharmacy, Halifax, NS

Rationale for Review of Topic: Several evaluations of drug policy tools such as formularies have been conducted in Canada, yet, there has not been a comprehensive review of these evaluations.

Objectives of Review: The objective was to determine the impact of drug policy tools in Canada on economic, clinical and humanistic outcomes.

Methods Used: The inclusion criteria consisted of all Canadian studies that had been published in peer-reviewed journals whose primary objective was to evaluate the impact of a drug policy tool. Nine databases were searched, including PubMed, Embase, and Cochrane Library. The reference lists of eligible studies were reviewed for relevant citations. The authors of studies meeting eligibility criteria were contacted. Two reviewers independently abstracted data (study design, study sample, outcome measures, drugs studied, and clinical, economic and humanistic outcomes) from eligible studies.

Results of Review: Twenty-two studies met the inclusion criteria. In 86.4% of studies, the intended effect of the tool on drug costs/utilization was achieved. In 68.3% of studies, the impact of the tool on medical care was not measured and in 22.7% no impact on medical care was found. 86.4% of studies did not measure the impact of the tool on clinical outcomes and 100% did not measure humanistic outcomes.

Conclusion of Review and Implication to Practice: While drug policy tools seem to be effective at achieving drug cost savings, their impact on other outcomes remains unexplored in the vast majority of the studies. Healthcare organizations should make the evaluation of these tools a priority.

PATIENT & HEALTH PROFESSIONAL PERCEPTIONS OF MEDICATION ERRORS: IDENTIFYING CONTRIBUTING FACTORS AND SOLUTIONS

MacKinnon NJ¹, Hartnell NR¹, Jones EJM¹, Genge RJ², Nestel MDM²

¹ Dalhousie University College of Pharmacy, Halifax, NS

² South Shore Health, Bridgewater, NS

Reason for Initiative: The reason was to determine the contributing factors and solutions to medication errors as perceived by health professionals and patients, and to compare and contrast these perceptions.

Description of Initiative: Medication errors documented at South Shore Health (SSH) hospitals from February 2002 - June 2004 were compiled and analyzed for trends. The trends and four examples of medication errors were presented to two focus groups: one of nine health professionals from SSH and one of eight patients recently discharged from a SSH hospital. Nominal group technique was used to answer the question "What are the contributing factors to medication errors at SSH?"

Evaluation of Initiative: From 227 medication reports, the most common error types were incorrect drug given (32%), omissions (19%) and incorrect dose (18%). Seventy three percent of errors occurred during administration, and 86% were classified as minor.

Health professionals considered the top four contributing factors to medication errors to be multi-tasking, handwriting, transcription errors, and failure to follow the "5 R's" (right drug, dose, person, route, and time). Patients considered the top four contributing factors to medication errors to be human error, patients who are unwilling/unable to provide pertinent information, overworked doctors and nurses, and inadequate patient identification.

Importance and Usefulness of Initiative for Pharmacists: Valuable insight was gained, from both the perspective of health professionals and patients, into how the medication use system can be improved at SSH. The next step is to discuss with senior administration how to implement these findings.

IMPLEMENTING AND ASSESSING THE BENEFITS AND FEASIBILITY OF THE "SAFE SAMPLING" PILOT PROJECT IN THE COMMUNITY

Lana Gene, Anne Nguyen, Zahra Kanji, Lions Gate Hospital, North Vancouver, B.C.

Rationale: "Traditional" medication sampling occurs when pharmaceutical companies promote products by providing free samples to physicians, who then pass these on to patients. Limitations to the current practice include the following: lack of documentation on patients' medication profiles, no pharmacist involvement, and limited inventory control in physician offices. **Description:** We present an improved method called "Safe Sampling," to mitigate limitations of "traditional" medication sampling.

Objective: To implement a "Safe Sampling" pilot project, and to assess benefits and feasibility from the patients', pharmacists', and pharmaceutical company's perspectives.

Steps for implementation: When patients required rabeprazole samples, participating physicians provided rabeprazole vouchers in lieu of samples. Patients redeemed vouchers at the participating pharmacy for a complimentary 7-day supply. The pharmacist processed the voucher like a prescription; if applicable, they documented all reasons for not filling vouchers. Patients, pharmacists and pharmaceutical company employees were surveyed for feedback.

Results: Seven physicians issued 59 vouchers to 43 patients (September 2004-January 2005). The pharmacy filled all vouchers. The majority of patients (64-95%) agreed with various benefits of "Safe Sampling." All pharmacists (n=5) and pharmaceutical company employees (n=2) agreed "Safe Sampling" was feasible to implement. Recommendations to enhance "Safe Sampling" included the following: involve >1 pharmacy, dispense rabeprazole from existing pharmacy stock, and utilize on-line billing.

Importance: Our surveys indicate that "Safe Sampling" is beneficial and feasible to implement in community practice. This project provides groundwork for the implementation of a safer method of medication sampling. The next step is to incorporate the recommendations to enhance "Safe Sampling."

IMPLEMENTATION OF TELEPHARMACY CARE IN A NORTHERN ONTARIO HOSPITAL

Kevin McDonald^{1,2}, Dave Mullins¹, Joyce Rickard¹, Kurt Schroeder^{1,2}, Dave Huston¹

¹ Northern Pharmacy, Moosonee, Ontario ² Weeneebayko General Hospital, Moose Factory, Ontario

With the longstanding shortage of pharmacists across Canada, hospitals in remote areas have difficulty attracting pharmacists to their community to work. Many of these hospitals have vacant pharmacist positions, and consequently patient care suffers and the risk of medical errors increases.

A telepharmacy model of care was designed and implemented at a small hospital. Telepharmacy is defined as the use of electronic technologies to provide pharmaceutical services from a distant location. After early visits to implement the necessary changes, the pharmacist worked from his home office environment in a different city. Written medication orders at the hospital are scanned into portable document format (.pdf) on the hospital network. The pharmacist accesses the hospital network using the Internet, views the medication orders, resolves potential problems with them, verifies them with the electronic patient profile, and enters them into the pharmacy computer system. The labels are printed out in the hospital's pharmacy where a technician-check-technician system is used to dispense the medication. The pharmacist also participates in multidisciplinary patient care rounds, education in-services, committee meetings, and patient counseling utilizing e-mail, videoconferencing, and teleconferencing technologies.

Telepharmacy can be used to link many hospitals in remote areas of Canada with pharmacists to provide pharmaceutical care. Pharmacists may be attracted to this work since they can live in their own communities and work in their own homeoffice environment while helping hospital staff and patients in need. Much of the technology is already in place and the potential to share a pharmacist between hospitals exists.

POST-PERTUSSIS EXPOSURE PROPHYLAXIS WITH ERYTHROMYCIN: FOLLOW-UP FOR POSSIBLE INFECTION AND INFANTILE HYPERTROPHIC PYLORIC STENOSIS

Brandi Newby, Maureen Cuddy, Vibhuti Shah, Mount Sinai Hospital, Toronto, Ontario

Rationale: Neonatal pertussis infection is associated with significant morbidity and mortality. Treatment with erythromycin has been recommended for post exposure pertussis prophylaxis to decrease the risk of infection; however its use has been linked to an increased risk of infantile hypertrophic pyloric stenosis (IHPS).

Description: Twenty-one neonates in the Level 2 Neonatal Intensive Care Unit (NICU), Mount Sinai Hospital (MSH), were exposed to pertussis in September 2004. The exposed neonates were given erythromycin prophylaxis. MSH NICU dosing guidelines were used due to lack of specific guidelines for preterm neonates exposed to pertussis. Parents of the neonates and exposed staff were also given prophylaxis. A follow-up was completed to determine if any of the neonates developed a clinical illness consistent with pertussis or adverse effects from erythromycin with a focus on IHPS.

Analysis: None of the neonates developed pertussis infection. Two neonates developed symptoms of projectile vomiting. One neonate had the prophylaxis discontinued on day 12 of treatment with resolution of symptoms. The other neonate developed projectile vomiting about 4 weeks following erythromycin therapy. The neonate was investigated for IHPS with an abdominal ultrasound, which was negative.

Importance of case to pharmacy practitioners: The dosage regimen used for erythromycin administration in preterm neonates at MSH was effective in preventing pertussis infection. In our small series the use of erythromycin was not associated with the occurrence of IHPS.

USE OF LEARNING NEEDS ASSESSMENT TO DEVELOP CONTINUING EDUCATION PROGRAMS FOR PHARMACY TECHNICIANS IN THE WINNIPEG REGIONAL HEALTH AUTHORITY

Woloschuk DMM, Checkowski R, Dyck JM, Janzen Cheney TL. Pharmacy Program, Winnipeg Regional Health Authority, Winnipeg, MB

Rationale: Most pharmacy technicians (Techs) train at technical schools before entering hospital practice. Continuing education (CE) is important for patient safety and staff retention but Tech CE programs are scarce. Limited resources and a large geographically separated workforce pose challenges to design and deliver Tech CE.

Steps Taken: To inform planning for Tech CE programs, we performed a learning needs assessment (LNA) of Techs and Tech Supervisors (Tech-SPVR). A mail-in survey with demographic, learning capabilities, felt needs and learning preference domains was developed and field-tested, then sent to Techs at longterm/ambulatory (LTC-A), tertiary (AC-T) and community (AC-C) facilities. A survey with demographic, ascribed needs and resource domains was developed, field-tested and sent to Tech-SPVR. Responses were coded electronically, analyzed using descriptive and inferential statistics then applied to a CE planning model.

Results: Response rates were 59.5% (N=164) for Techs and 62.1% (N=29) for Tech-SPVR, and were representative of Tech and Tech-SPVR workforces at LTC-A, AC-C and AC-T facilities. Techs uniformly expressed strong desire for a wide range of CE programs, preferably 1 hour or half-day duration during scheduled shifts. Medication and disease state information, plus IV admixture, medication order entry, and computer skills upgrading were strongly preferred. Tech-SPVR ascribed computer, interpersonal and aseptic skill upgrading as high priority Tech learning needs. Not all Tech-SPVR had resources for Tech CE at their site. Capability for use of distance electronic media was limited. This poster will demonstrate how LNA findings and program planning models were used to develop Tech CE Programs in the Winnipeg Region.

FORMULARY MANAGEMENT IN AN ENVIRONMENT OF COST-CONTAINMENT IN CAPITAL HEALTH

Margaret Gray, Erwin Friesen, Chuck Wilgosh, Ken Gardener, Gail Hufty, Capital Health Region, Edmonton Alberta

Drug expenditures are the fastest rising component of health care. In an attempt to control the rising expenditures in drugs,

Capital Health instituted new formulary management processes which ensure both the clinical value and economic affordability of medications reviewed for formulary are assessed prior to their addition to formulary.

New procedures for the formulary process, or non-formulary use of high cost drugs have been adopted in Capital Health since 2003. In addition to the assessment of clinical and economic factors, and broad stakeholder input, the New High Cost Drug Approval Process (NDAP) incorporates early notification of Capital Health's Regional Executive Medication Committee (REMC) of the potential addition of high cost drugs to the regional formulary. A drug can not be approved for formulary in Capital Health until both the Drugs & Therapeutics Committee (DTC) and REMC approvals have been acquired.

The Emerging Drug Approval Process (EDAP) is designed to review patient-specific requests for high cost drugs which have not yet been reviewed by DTC, or were reviewed by DTC but did not have sufficient evidence to support the addition of the agent to the regional formulary (e.g. Level C evidence). For each request, the clinical and economic factors are considered, including approval from the Vice President of Medical Affairs, before the drug is dispensed. Funds must be made available through existing program resources, unless a source of external funding is identified. If use of the drug is approved, the prescriber is required to submit written follow-up on the patient outcomes, which form the basis for future use of the agent.

Capital Health has used these new formulary management processes to ensure that affordability of new drugs is considered in the DTC decision, and that the programs receive funding to support new therapies.

COST-EFFECTIVENESS OF PATIENT SELF-MANAGED VS. PHYSICIAN-MANAGED ORAL ANTICOAGULATION: A BAYESIAN APPROACH

Rubina Sunderji, Dean Regier, Larry Lynd, Kenneth Gin, Carlo Marra Clinical Service Unit Pharmaceutical Sciences, Centre for Clinical Epidemiology and Evaluation, and Division of Cardiology, Vancouver Coastal Health, Faculty of Pharmaceutical Sciences and Faculty of Medicine, University of British Columbia, Vancouver, BC.

Rationale: Self-management (SM) of warfarin by patients is attractive but cost is a major barrier. Canadian cost-effectiveness analyses to aid decision making for reimbursement programs are lacking.

Objective: To evaluate the incremental cost-effectiveness of patient SM vs. physician-managed (PM) anticoagulation from the British Columbia Ministry of Health perspective.

Methods: We developed a Bayesian discrete-state discrete-time Markov model to compare the costs and quality adjusted life years (QALYs) accrued to patients receiving SM vs. PM over five years. Five distinct health states were defined: no events; minor or major hemorrhagic events; thromboembolic events; and death. Transition to health states depended on time spent below, in, and above therapeutic range (TTR). Data used to inform TTR were derived from a randomized trial conducted at Vancouver General Hospital directly comparing SM to PM. Clinical event rates were modeled from two published cohort studies. Canadian 2003 costs were modeled and utility estimates were obtained from various sources. A Dirichlet prior distribution was specified for the multinomial data and probabilistic sensitivity analysis characterized uncertainty. The model was estimated using the Bayesian specialist software WinBUGS.

Results: Model results indicate that per 100 patients over a 5year period SM is expected to result in 3 fewer thrombotic events, 1 fewer major hemorrhagic event, and 0.12 fewer deaths. The expected average discounted incremental cost of SM over PM is \$616 (95% CI, \$502-\$723) and the average QALYs gained is 0.060 (95%CI 0.048-0.072). The discounted incremental cost per QALY gained is \$10,266. If decision makers are willing to pay \$14,000 per QALY, there is a 95% probability that SM is cost-effective.

Conclusion: SM appears to be an economically appealing strategy.

Original citation: Can J Clin Pharmacol Mar 2005;12:e50

Monday, August 15 • Lundi le 15 août

- 1. Mandatory Reporting of Adverse Drug Reactions
- Pharmacist-Managed, Physician-Directed Management of Allergic Rhinitis in the Canadian Forces – A Trial
- 3. Computerized Discharge Prescriptions: A Retrospective Survey
- 4. Assessment of Risks Associated with Short-Term use of Mefloquine in Canadian Forces Members
- 5. Evaluation of Health Products used by the Canadian Forces Health and Lifestyle Information Survey Respondents

- 6. Stability of Zoledronic Acid in 5% Dextrose or 0.9% Sodium Chloride Solutions at 4C and Room Temperature (24C)
- 7. Stability of Pantoprazole in 0.9% Sodium Chloride Injection (NS) at 4C and Room Temperature (24C)
- 8. Y-Site Compatibility Study of Moxifloxacin with Other Drugs and Infusion Solutions
- 9. Development of the Family Medicine Medication use Processes Matrix
- 10. Torsades de Pointes Associated with Cesium Chloride
- 11. Pharmacokinetics of Ciprofloxacin in Asians with Different CYP2C19 and CYP3A5 Genotypes

MANDATORY REPORTING OF ADVERSE DRUG REACTIONS

Régis Vaillancourt, Directorate of Medical Policy, Pharmacy Policy and Standards, Canadian Forces Health Services, Ottawa, ON Alan Gervais, Directorate of Medical Policy, Pharmacy Policy and Standards, Canadian Forces Health Services, Ottawa, ON Claire Gauthier RPT Directorate of Medical Policy, Pharmacy Policy and Standards, Canadian Forces Health Services, Ottawa, ON

Rationale: The benefits of reporting adverse drug reactions (ADR) became evident in two studies completed by the Canadian Forces (CF). The results of these studies influenced the implementation of the present procedure. A health professional must report an ADR to a drug on the CF drug benefit list to the Canadian Forces Drug Exception Centre (CFDEC) if the patient subsequently requires a drug not listed on the CF drug benefit list.

Description: The program was implemented in November 2003. Between November 2003 and August 31st 2004, the CFDEC has received 79 requests for drugs that are not on the CF drug benefit list as a result of an ADR to a benefit drug. An ADR form has been completed for each of these cases and a copy forwarded to the Canadian Adverse Drug Reaction Monitoring Program where these case reports are reviewed and entered into a database that is constantly monitored for signals. Since the knowledge of drug risk evolves over the lifetime of the drug, the CF contributes to the risk assessment that must continue beyond the pre-market evaluation phase. Although not all ADRs are captured, it is an improvement over the underreporting documented in the literature

Conclusions: As the results of the previous two studies assisted in managing the formulary to promote positive patient health outcomes and to minimize adverse reactions, the forthcoming documented adverse reactions will continue to assist in assessing the risk of drugs on the CF drug benefit list in the CF population.

PHARMACIST-MANAGED, PHYSICIAN-DIRECTED MANAGEMENT OF ALLERGIC RHINITIS IN THE CANADIAN FORCES – A TRIAL

Régis Vaillancourt, Directorate of Medical Policy, Pharmacy Policy and Standards, Canadian Forces Health Services, Ottawa, ON. Mark Kearney, Directorate of Medical Policy, Pharmacy Policy and Standards, Canadian Forces Health Services, Ottawa, ON. Jeff Taylor, College of Pharmacy and Nutrition, University of Saskatchewan, Saskatoon, SK. **Background:** According to the 2000 Canadian Forces Health and Lifestyle Information Survey, 21% of male and 32% of female Canadian Forces (CF) members suffered from allergic rhinitis (AR).

Objective: To evaluate the impact of pharmacist-managed care on the quality of life of AR patients in the CF.

Study Design: CF members with a confirmed diagnosis of AR who presented to sick parade, physician appointments or a base pharmacy at 4 CF bases between September 2003 and December 2004 were included in the study. Patients at the 2 control bases received standard care from pharmacists. Patients at the 2 treatment bases received enhanced care from pharmacists including monthly follow-up consultations to assess the patient, provide detailed counselling and modify medication therapy via a collaborative prescribing protocol. As the primary outcome, study participants completed the Rhinoconjunctivitis Quality of Life Questionnaire (RQLQ(S)) at 4 week intervals, these were followed for 12 weeks.

Results: Eighty two patients have been recruited to date. Results suggest a trend whereby CF members receiving enhanced care from pharmacists report an improvement in allergy symptoms and related RQLQ(S) scores at week 12, while CF members receiving usual care report worsening allergy symptoms and related RQLQ(S) scores.

Conclusion: Regular interaction with a pharmacist over a 12week period, where counselling can be provided and pharmacotherapy adjusted, appears to positively impact AR symptoms and quality of life.

COMPUTERIZED DISCHARGE PRESCRIPTIONS: A RETROSPECTIVE SURVEY

Régis Vaillancourt, Directorate of Medical Policy, Pharmacy Policy and Standards, Canadian Forces Health Services, Ottawa, ON. Geneviève Goulet, University of Laval, Quebec, QC. Yanic Péan, Montfort Hospital, Ottawa, ON. Sonia Dallaire, Montfort Hospital, Ottawa, ON. Christopher Sorfleet, Montfort Hospital, Ottawa, ON.

Objective: To determine the acceptability of a computerized hospital discharge prescription program.

Method: A retrospective survey to evaluate satisfaction on a numerical scale from 0 to 10 the computerized discharge prescription (CDP) pilot project survey was distributed internally to physicians, ward clerks and nurses and externally to community pharmacists. Community pharmacies within 6 km of the hospital and selected pharmacies in Orleans were visited and surveyed.

M R SI G SI G SI R (A

Results: Internal: 34.8 % of the physicians (15/43), 67 % (8/12) of the clerks 0% of nurses responded to the survey. The overall satisfaction of physicians was of 95 \pm 13.2 %. Physicians evaluated the estimated time required to complete the process at 4 \pm 3.22 minutes and the time gained at 5 \pm 5.11 minutes. Physicians did not find any mistakes on the CDP. The clerks' overall satisfaction was of 92 \pm 6.41 %. The time required to print the CDP was of 3 \pm 1.16 minutes.

External: Fifty-nine community pharmacies were visited with a response rate of 78%(n=46).

Of the respondents, 39.1 % had already received CDP from the hospital and reported an overall satisfaction of 83.3 ± 9.73 %, with 61% indicating that CDP reduced the number of calls needed for clarification and 67% reporting no mistakes on these prescriptions.

Of the respondents, 60.9% had not yet received a CDP but reported an overall satisfaction of 87.7 ± 17.4 %, with 68% indicating that CDP would reduce the number of calls needed for clarification.

ASSESSMENT OF RISKS ASSOCIATED WITH SHORT-TERM USE OF MEFLOQUINE IN CANADIAN FORCES MEMBERS

Régis Vaillancourt, Directorate of Medical Policy, Pharmacy Policy and Standards, Canadian Forces Health Services, Ottawa, ON. John Sampalis, JSS Medical Research, Montreal, QC. Janice Ma, Directorate of Medical Policy, Pharmacy Policy and Standards, Canadian Forces Health Services, Ottawa, ON.

Objective: To investigate the short-term health effects associated with the use of Mefloquine in Canadian Armed Forces personnel.

Design: All Regular Force personnel who served in Somalia between 1992-1993 were eligible for inclusion in this descriptive, cross-sectional study. Individuals not prescribed Mefloquine for antimalarial prophylaxis were excluded.

Methods: Data was extracted from CF medical documents, all events, including injuries, symptoms and signs reported during Mefloquine treatment were identified and classified according to the Canadian Enhancement to the International Statistical Classification of Diseases and Related Health Problems, 10th revision (ICD-10-CA). For each event, severity either minor/major as well as causal relationship to Mefloquine was noted.

Results: The study involved 1413 individuals, 554 (39.2%) of whom reported one or more adverse events (AE) related to Mefloquine for a total of 2030-recorded AE. The most frequently reported AE were: non-infective gastroenteritis and colitis (N=343,24.3%); non-specific signs involving the digestive system and abdomen (N=272,19.2%); abdominal and pelvic pain (N=204,14.4%); nausea and vomiting (N=203,14.4%); sleep disorders (N=152,10.8%); malaise and fatigue (N=147,10.4%); headache (N=135,9.6%), symptoms and signs concerning food and fluid intake (N=122,8.6%); fever of unknown origin (N=106,7.5%) and rash or non-specific skin eruption (N=102,7.2%). Of the total AE, 13 were major, with 12 cases of dizziness and 1 case of cardiac arrest. The reported AE related to Mefloquine per individual were distributed as follows: 1AE (N=114,20.6%), 2AE (N=101,18.2%), 3AE (N=82,14.8%), 4AE (N=82,14.8%), ≥5 AE (178,32.1%).

Conclusion: This study shows that the majority of the adverse events were mild with a low rate of major events.

EVALUATION OF HEALTH PRODUCTS USED BY THE CANADIAN FORCES HEALTH AND LIFESTYLE INFORMATION SURVEY RESPONDENTS

Régis Vaillancourt, Directorate of Medical Policy, Pharmacy Policy and Standards, Canadian Forces Health Services, Ottawa, ON. Myrella Roy, Canadian Society of Hospital Pharmacists, Ottawa, ON. John Sampalis, JSS Medical Research, Montreal, QC. Susan Groves, Directorate of Medical Policy, Pharmacy Policy and Standards, Canadian Forces Health Services, Ottawa, ON

Objectives: To identify the patterns of natural health product (NHP) use among Canadian Forces (CF) members. The secondary

objective was to compare NHP use with first language (English/ French), gender, age, marital status, education, rank, duration of service, Non NHP medication use, chronic conditions, weight (Body Mass Index BMI), and self reported health status.

Methods: A cross-sectional survey of CF members was performed and all 6,841 respondents to version B of the CF 2000 Health and Lifestyle Information Survey (HLIS) were included in the study. Descriptive statistics, using SPSS software, were determined for the demographics of the study sample and the frequencies of health products use. Odds ratios and 95% confidence intervals were determined for the association between the independent and dependent variables. A logistic regression analysis was done for independent characteristics associated with health products use.

Results: Data from the 6,841 respondents was analyzed: mean age was 37.2 years (7.52) with the majority of respondents rating their health status (41.3%) as very good. Of the respondents, 44.1% used health products on a regular basis and 2134 (31.2%) used a NHP in the previous two days.

Conclusions: CF members, in common with the general population, utilize the full range of NHP. All CF health care providers need to be knowledgeable about NHP and be able to provide accurate information to their patients. Further follow up studies should be conducted to determine where CF members obtain their NHP and from whom they obtain information on NHP.

STABILITY OF ZOLEDRONIC ACID IN 5% DEXTROSE OR 0.9% SODIUM CHLORIDE SOLUTIONS AT 4C AND ROOM TEMPERATURE (24C).

Scott E. Walker^{1,3}, MScPhm, Angie Giotis², BScPhm, John lazzetta^{1,3} PharmD, Flay Charbonneau², BScPharm and Shirley Law¹, Dip Pharm Tech.

¹ Department of Pharmacy, Sunnybrook and Women's Health Sciences Centre, Toronto, ON

² Toronto Sunnybrook Regional Cancer Centre Pharmacy and ³ University of Toronto, Toronto, ON

Rationale: The Zometa® product monograph recommends that the total time between reconstitution and/or dilution, storage under refrigeration, and end of administration must not exceed 24 hours.

Objective: The objective of this study was to evaluate the stability of 0.04 mg/mL of zoledronic acid (4mg/100mL) diluted in 5% dextrose in water (D5W) or 0.9% sodium chloride (NS) stored at 24C or 4C for 14 days.

Methods: Vials of zoledronic acid were reconstituted and then further diluted in PVC bags containing D5W or NS to prepare 0.04 mg/mL solutions. These solutions were stored at 4C or 24C. Concentration and physical inspection were completed on each solution on study days 0, 1, 2, 3, 6, 7, and 14. Zoledronic acid concentrations were determined by a validated stabilityindicating, liquid chromatographic method.

Results: Over the 14-day study period, deviation from the initial concentration averaged less than 5%. There was no significant difference in zoledronic acid degradation rate between solutions (NS vs. D5W) or temperature (4C vs. 24C). During the study period

the average absolute deviation from the known concentration for standards and QC samples was 0.83% and 0.72% respectively. Analytical reproducibility within a day (CV) averaged less than 1% for standards and QC samples. All solutions remained clear and colorless with no visible changes observed for the study duration.

Conclusions: We conclude that 0.04 mg/mL zoledronic acid solutions are physically and chemically stable for up to 14 days at 4C or 24C in PVC bags containing 5% dextrose in water or 0.9% sodium chloride.

STABILITY OF PANTOPRAZOLE IN 0.9% SODIUM CHLORIDE INJECTION (NS) AT 4°C AND ROOM TEMPERATURE (24°C).

Scott E. Walker^{1,2} MScPhm, John lazzetta^{1,2} PharmD, and Shirley Law¹, Dip Pharm Tech.

¹ Department of Pharmacy, Sunnybrook and Women's Health Sciences Centre and

² University of Toronto, Toronto, ON.

Rationale: The Canadian Panto IV[®] product monograph recommends that the reconstituted product and diluted admixtures be used within 6 hours of preparation.

Objective: The objective of this study was to evaluate the stability of pantoprazole (0.16 and 0.8mg/mL) diluted in NS stored at 24C or 4C for 14 days.

Methods: 40 mg pantoprazole sodium injection vials were reconstituted with 10 mL of NS and then further diluted with NS to prepare 6 – 50 mL PVC bags of 0.16 and 0.8 mg/mL of pantoprazole. An additional 6 - 50 mL bags containing 0.8 mg/mL pantoprazole and 1 mg of EDTA were also prepared (US formulation contains EDTA). Half of the bags of each concentration were stored at 4C and the remaining at 24C. Concentration and physical inspection were completed on each solution on study days 0, 2, 5, 7, 9 12 and 14. Pantoprazole concentrations, liquid chromatographic method.

Results: The initial observed concentration averaged 0.16 and 0.79 mg/mL. All solutions remained clear and colorless. Solutions stored at 4C lost less than 0.2% of the initial concentration per day and had more than 97% of the initial concentration remaining on day 14. 0.8 mg/mL solutions stored at 24C lost approximately 1.4% of the initial concentration per day while 0.16 mg/mL solutions lost approximately 3.4% per day. During the study period the average absolute deviation from the known concentration for standards and QC samples averaged 1.63% and analytical reproducibility within a day (CV) averaged less than 1.5%.

Conclusions: We conclude that pantoprazole solutions are physically and chemically stable for up to 14 days at 4C in PVC bags containing NS. Concentration-dependent stability indicates that solutions stored at 24C retain more than 90% of the initial concentration for at least 48 hours. This data predicts that admixtures of pantoprazole containing 40 or 80 mg/100 mL stored for 7 days at 4C and followed by an additional 24 hours at 24C will retain more than 95% of the initial concentration.

Y-SITE COMPATIBILITY STUDY OF MOXIFLOXACIN WITH OTHER DRUGS AND INFUSION SOLUTIONS.

Scott E. Walker^{1,2} MScPhm, John lazzetta^{1,2}, Pharm D., Shirley Law¹, Dip Pharm Tech,

¹ Pharmacy, Sunnybrook and Women's Health Sciences Centre and ² University of Toronto, Toronto, ON

Background & Objective: Patients receiving moxifloxacin often require concomitant IV drugs and solutions. The objective of this study was to evaluate the Y-site physical compatibility of moxifloxacin (Avelox® IV, Bayer Inc.) with 33 drugs at room temperature over a 24-hour period.

Methods: Thirty three drugs (aminophylline, calcium chloride, calcium gluconate, cefazolin, ceftriaxone, clindamycin, dimenhydrinate, dobutamine, dopamine, epinephrine, esmolol, fentanyl, furosemide, gentamicin, hydromorphone, insulin, labetolol, magnesium sulphate, meperidine, methylprednisolone, metronidazole, midazolam, morphine, multivitamins, nitroglycerine, norepinephrine, octreotide, pantoprazole, piperacillin, potassium chloride, potassium phosphate, sodium bicarbonate, vasopressin) diluted in D5W to each of three different concentrations, in addition to 0.3% sodium chloride and 3.3% dextrose, were selected for compatibility testing with a 1.6 mg/mL solution of moxifloxacin diluted in 0.8% sodium chloride. A total of 9-moxifloxacin-second-drug concentration combinations were prepared and inspected visually for particulate matter or colour change immediately and at 0.25, 1, 4 and 24 hours after mixing during storage at 24∞C. When a

precipitate or colour change was observed additional mixtures were prepared to determine the range of compatible/incompatible concentrations.

Results: A colour change was observed when moxifloxacin was mixed with methprednisolone, sodium bicarbonate, or aminophylline. When pantoprazole is mixed with moxifloxacin a coloured precipitate develops within 24 hours. A precipitate develops immediately when moxifloxacin is mixed with furosemide.

Conclusions: Moxifloxacin 1.6 mg/mL in 0.8% sodium chloride is physically compatible with a large number of compounds over a 24-hour period. A precipitate or colour change on mixing indicates that moxifloxacin (1.6 mg/mL) is incompatible with aminophylline, furosemide, pantoprazole, methylprednisolone and sodium bicarbonate.

DEVELOPMENT OF THE FAMILY MEDICINE MEDICATION USE PROCESSES MATRIX

Farrell B,¹² Pottie K,¹³ Woodend K,³ Haydt S,¹ Kennie N,⁴ Dolovich L,⁵ Martin C,⁵ Sellors C,⁵ Yao V.¹ on behalf of the IMPACT investigators

¹ Elizabeth Bruyere Research Institute – C.T. Lamont Centre, Ottawa, ON ² SCO Health Service, Ottawa, ON

- ³ University of Ottawa, Ottawa, ON
- ⁴ St. Michael's Hospital, University of Toronto, Toronto, ON
 ⁵ McMaster University, Hamilton, ON

Rationale: Successful integration of pharmacists into family practice requires the development of a shared understanding of team members' expertise and roles yet there is no tool to measure this.

Description of tool: A matrix was developed and validated to measure perceptions of contribution of various primary health care professionals to family practice medication related processes.

Steps taken: Project investigators generated a list of medicationrelated processes commonly occurring in primary care and contributing team members. Clinical appropriateness was assessed using a sensibility questionnaire (for clarity, face validity, content validity, ease of use, and comprehensiveness) with 7-point Likert-type scales. Second and third revised versions were pilot-tested with practising pharmacists and physicians. A principle components factor analysis (to group the medicationrelated tasks in order to simplify scoring and interpretation) was performed.

Results: Eight research team members completed the matrix and sensibility questionnaire, agreeing the matrix was feasible to complete in 10-20 minutes. Several main changes included: scale descriptors changed to reflect 'contribution' rather than 'responsibility', items reworded for clarity and missing items added. Seven pharmacists and physicians assessed the second version and 4 assessed the third. Minor changes were made. Mean sensibility ratings improved to >5 for each component. Factor analysis did not present significant grouping patterns of variables (small sample size), however, 5 theoretical groupings (diagnosis/prescribing, monitoring,

administrative/documentation, education, medication review) are presented.

Importance for practice: Explicit description of medicationrelated processes in primary care can delineate the pharmacist's and other's contribution to the processes and encourage discussion about improvements.

TORSADES DE POINTES ASSOCIATED WITH CESIUM CHLORIDE

J. Chan BScPhm, University Health Network, Toronto, ON

Cesium chloride has been claimed to cure cancer due to its alkalinic nature. We present a case of torsades de pointes associated with cesium chloride infusion.

A 58-year-old female with a history of inoperable breast cancer was admitted to hospital for syncope. The patient had no history of cardiovascular disease or sudden death. She was undergoing a series of cesium chloride infusions when she

SÉANCES D'AFFICHAGE

started experiencing syncopal episodes at the end of the infusions. On the day of admission, she had another episode with documented bursts of ventricular tachycardia and multiple ventricular premature beats. While in the emergency room, she had a recurrent episode of syncope with torsades de pointes. On admission, her QTc was 690, potassium level was 2.9, magnesium level 0.89 and calcium level 2.24. Treatment in hospital consisted of magnesium and potassium replenishment, and intermittent lidocaine infusion. Since cesium cannot be dialyzed, prussian blue was used to prevent its re-absorption into the circulation. The QTc normalized and the patient stabilized. After 6 months of follow-up, the patient has not had any further episode of syncope.

A Naranjo Causality score suggested that cesium chloride was a probable cause of the torsades de pointes. Hypokalemia may have played a part but QT interval remained prolonged after normalization of the serum potassium level.

This is the first report of the use of prussian blue for nonradioactive cesium toxicity. This case also illustrates the importance for pharmacists to be aware of the clinical caution in alternative therapies.

PHARMACOKINETICS OF CIPROFLOXACIN IN ASIANS WITH DIFFERENT CYP2C19 AND CYP3A5 GENOTYPES

Bin Zhao, Shabbir Moochhala, Jia Lu, Eric Yap, Boon Cher Goh, How Sung Lee, Mui Hoon Lai, Lili Tan. Defence Medical & Environmental Research Institute, 27 Medical Drive, #12-01, Singapore 117510, Republic of Singapore

Ciprofloxacin is subjected to first-pass metabolism in the liver. It is known that P450 is involved in the free radical formation during the metabolism of ciprofloxacin. However, little is known about the impact of P450 polymorphisms on the metabolism of ciprofloxacin. Our study was designed to investigate the effect of genetic polymorphisms of P450 on the pharmacokinetics of ciprofloxacin in CYP2C19 and CYP3A5 genotyped Asian subjects. We recruited 24 volunteers to determine the genotypes of CYP2C19 and CYP3A5 by PCR-RFLP. The plasma concentrations of ciprofloxacin after a single oral 500mg dose of ciprofloxacin in the subjects were determined by HPLC. The results indicated that the pharmacokinetics of ciprofloxacin was independent of CYP3A5 expression. However, the polymorphism of CYP2C19 may play an important role in the metabolism of ciprofloxacin in Asians, as our results showed, ciprofloxacin CL was significantly higher in extensive metabolizers (EM) than in poor metabolizers (PM) (0.039± 0.012 L/h vs 0.029 ± 0.005 L/h, p < 0.05). The Vd in EM was also significantly higher than that in PM (0.27 ± 0.11 L vs 0.19 \pm 0.03 L, p < 0.05). In this study, PM showed a 27% increase in ciprofloxacin AUC and a 26% increase in Cmax compared with EM.

CSHP's New Office

30 Concourse Gate, Unit #3, Ottawa, ON K2E 7V7 • Tel.: (613) 736-9733 • Fax: (613) 736-5660 • www.cshp.ca



CSHP would like to recognize the generous contributions of the following speakers: La SCPH désire souligner les généreuses contributions des conférenciers suivants:

Kurtis Bishop Canadian Health Infoway Toronto, ON

Susan Bowles, PharmD, FCSHP Queen Elizabeth Health Sciences Centre Halifax, NS

Cleo Boyd, MA University of Toronto at Mississauga Mississauga, ON

Shelita Dattani, PharmD Queensway Carleton Hospital Ottawa, ON

Anne-Marie Dugal The Ottawa Hospital Ottawa, ON

Barbara Farrell, PharmD, FCSHP Sister of Charity of Ottawa Health Services Ottawa, ON

Erwin Friesen, PharmD, FCSHP Capital Health Edmonton, AB

Joanne Garrah, BSc, MSc Health Canada Ottawa, ON

Alfred Gin, PharmD Health Sciences Centre, Winnipeg Winnipeg, MB

Margaret Gray, BSP Capital Health Edmonton, AB

Maryann Hopkins, BSP, ACPR The Ottawa Hospital Ottawa, ON

Don Husereau, BScPhm, MSc Canadian Coordinating Office for Health Technology Assessment Ottawa, ON

Derek Jorgenson, PharmD Saskatoon Health Region Saskatoon, SK

Salmaan Kanji, PharmD The Ottawa Hospital Ottawa, ON

Alexander Kuo, BScPhm, ACPR The Ottawa Hospital Ottawa, ON

Neil MacKinnon, PhD, RPh Dalhousie University Halifax, NS

Patricia McLean, RN, BN, LLB Canadian Nurses Protective Society Ottawa, ON Darcy McLurg, BScPhm, ACPR The Ottawa Hospital Ottawa, ON

Ann Nickerson, BScPhm South-East Regional Health Authority Moncton, NB

Darcy Nicksy, BScPhm The Hospital for Sick Children Toronto, ON

Nilufar Partovi, PharmD, FCSHP Vancouver Hospital & Health Sciences Centre Vancouver, BC

Rakesh Patel, MSc, PharmD, MD The Ottawa Hospital Ottawa, ON

Kevin Pottie, MD, MCISc, CCFP Sisters of Charity of Ottawa Health Services Ottawa, ON

Monique Richer, PharmD Université Laval, Québec, QC

Helen Roberts Providence Health Care Delta, BC

Kurt Schroeder, BScPhm Queensway Carleton Hospital Ottawa, ON

Steven Shalansky, PharmD, FCSHP St Paul's Hospital Vancouver, BC

Michael Tierney, BScPhm, MSc Canadian Coordinating Office for Health Technology Assessment Ottawa, ON

Sally Tierney, BScPhm Sisters of Charity of Ottawa Health Services Ottawa, ON

Barbara Thomas, BScPhm Healthcare Corporation of St. John's St John's, NL

Baldwin Toye, MD, FRCPC The Ottawa Hospital Ottawa, ON

Ross Tsuyuki, PharmD, FCSHP University of Alberta Edmonton, AB

Régis Vaillancourt, PharmD, FCSHP Canadian Forces Health Services Ottawa, ON Lynn Yang, BScPhm, ACPR The University of Ottawa Heart Institute Ottawa, ON

Rosemary Zvonar, BScPhm The Ottawa Hospital Ottawa, ON

UR AFFICHES

Call for Abstracts for Posters/ Sollicitation de résumés pour affiches

2006 Professional Practice Conference/Conférence sur la pratique professionnelle 2006

The Westin Harbour Castle, Toronto, Ontario January 28 to February 1, 2006

GENERAL INFORMATION

Category

Author must specify the category that best suits the particular poster.

- 1. Clinical Research
- 2. Pharmaceutical/Basic Research
- 3. Case Reports
- 4. Pharmacy Practice and Administration
- 5. Drug Use Evaluations
- 6. Systematic Reviews and Meta-Analysis
- 7. Health Professional Education
- 8. Pharmacoeconomic Analysis
- 9. Medication Safety Initiatives

Abstract Submissions

All abstract submissions must be submitted no later than 18:00 (Eastern Daylight Time) on October 7, 2005.

Abstracts MUST be submitted electronically, either online at CSHP's Website (http://www.cshp.ca) or by e-mail to ddavidson@cshp.ca. Please provide 2 copies of your abstract. One copy should be blinded (remove authors' affiliations and identifying features in body of abstract). Please indicate in the filename which copy is blinded. Please submit your file in MS Word Format.

The following information must be included in your e-mail or online submission:

- · Name of corresponding author
- Institution
- Address
- · Phone and fax numbers, e-mail address
- Title of abstract
- Category under which you wish your abstract to be considered

Abstract grading is blinded. Abstracts are selected on the basis of scientific merit, originality, level of interest to pharmacists, and compliance with style rules.

Encore presentations will be considered, in which case the original citation must also be submitted. Research in progress will not be accepted.

Accepted abstracts will be published in the AGM supplement of the Canadian Journal of Hospital Pharmacy.

Authors of accepted abstracts will be notified within 4 to 5 weeks. Expenses associated with the submission and presentation of the abstract are the responsibility of the presenter. Early registration fees will apply to all accepted poster applications. Guidelines for posters will be provided to authors of accepted abstracts.

Failure to comply with style rules could mean rejection of submission.

Style Rules

Title should be brief and should clearly indicate the nature of the presentation. Do not use abbreviations in the title. List the authors (presenter first), institutional affiliation, city, and province. Omit degrees, titles, and appointments.

Organize the body of abstract according to the selected category as follows:

Clinical Research, Pharmaceutical/Basic Research, Pharmacoeconomic Analysis:

- a. rationale
- b. objectives
- c. study design and methods,
- d. results of study, including statistical analysis used
- e. conclusion of study (which should be supported by results presented)

Case Reports:

- a. rationale for case report
- b. description of case and problem
- c. analysis of problem
- d. importance of case to pharmacy practitioners

Pharmacy Practice and Administration:

- a. rationale for report
- b. description of concept, service, role, or situation
- steps taken to identify and resolve problem, implement change, or develop and implement new program
- d. end result and evaluation (if any)

e. the concept's importance and usefulness to current and/or future practice

Drug Use Evaluations:

- a. purpose of report
- b. objectives
- c. design and methods used
- d. results and cost analysis (if done)
- e. conclusions and implication of results for institution and/or future pharmacy practice

Systematic Review including Meta-Analysis

- a. rationale for review of topic
- b. objectives of review
- c. methods used (specify search sources, study selection, study appraisal, study synthesis)
- d. results of review
- e. conclusion of review and implication to practice

Health Professional Education:

- a. purpose of educational activity
- b. objectives
- c. description of educational program or activity
- d. end result and evaluation (if any)
- e. the importance and usefulness of the program or activity for pharmacists

Medication Safety Initiatives:

- a. reason for initiative
- b. description of initiative
- c. evaluation of initiative (if any)
- d. importance and usefulness of initiative for pharmacists

Abstract Text:

- Recommended font: Times 12
- Capitalize only the first letter of each word of the title
- · List presenting author first
- · List each author's institutional affiliation and city
- Abstract body (not including title and authors) is limited to 250 words
- A table is equivalent to 30 words
- · A graphic is equivalent to 60 words
- Do not indent the start of a paragraph
- Use standard abbreviations
- Place special or unusual abbreviations in parentheses after spelling them the first time they appear
- Use numerals to indicate numbers, except to begin sentences
- Use only generic names of drugs, material, devices, and equipment



Did you know?

CSHP members can purchase ASHP products through CSHP at a discount.

The list of products along with the CSHP order form can be found on the CSHP website at http://www.cshp.ca.

For publication enquires, please contact Nada Hassan, Publications Administrator at (613) 736-9733, ext. 228 or by email, khassan@cshp.ca.

NOW AVAILABLE



Aranesp^{*} for the treatment of chemotherapy-induced anemia in patients with non-myeloid malignancies is here.

Aranesp[®] is indicated for the treatment of anemia in patients with non-myeloid malignancies, where anemia is due to the effect of concomitantly administered chemotherapy.

Aranesp[®] is not intended for patients who require immediate correction of severe anemia or emergency transfusions. Blood pressure should be adequately controlled prior to initiation of Aranesp[®] therapy and must be closely monitored and controlled during treatment. Aranesp[®] is not indicated for other causes of anemia such as iron or folate deficiencies, hemolysis, or gastrointestinal bleeding which should be managed appropriately.

Aranesp[®] is contraindicated in patients with uncontrolled hypertension, a known hypersensitivity to the active substance or any of the excipients, sensitivity to mammalian cell-derived products or albumin formulation.*

The most commonly reported adverse events in cancer patients receiving chemotherapy were fatigue (33% vs. 30% placebo), edema (21% vs. 10% placebo), fever (19% vs. 16% placebo), diarrhea (22% vs. 12% placebo), and arthraigia (13% vs. 6% placebo). The most frequently reported serious adverse events included death (10%), fever (4%), pneumonia (3%), dehydration (3%), vomiting (2%), and dyspnea (2%).

Erythropoietic therapies may increase the risk of cardiovascular events, including death. The higher risk of cardiovascular events may be associated with higher hemoglobin and/or higher rates of rise of hemoglobin. The hemoglobin level should be managed carefully, with a target not exceeding 120 g/L. It is recommended that the dose of Aranesp" be decreased if the hemoglobin increase exceeds 10 g/L in any 2-week period, because of the association of excessive rate of rise of hemoglobin with these events (see Dose Adjustment).

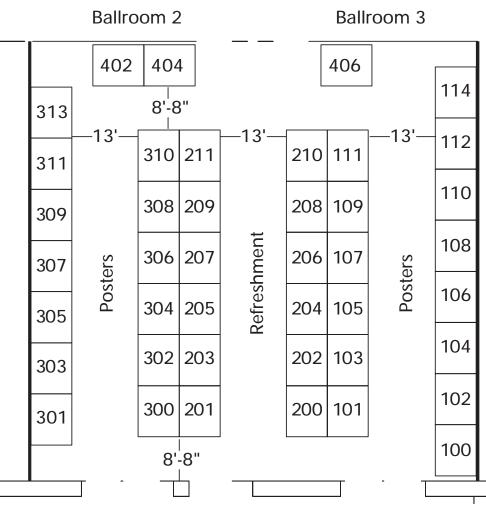
Like all growth factors, the possibility that Aranesp⁺ can act as a growth factor for any tumour type cannot be excluded. After a median observation period of approximately 1 year, no statistically significant differences in time-to-progression (TTP) or overall survival (OS) were observed versus placebo.

*Note: Albumin formulation not currently available in Canada. Product Monograph available upon request.



AMGEN Concology Service in The Concentration Child Shift Concentration Children Chil

Exhibitor Hall Floor Plan/Plan du hall d'exposition



Entrance/Entrée

Booth #

Company

Abbott Laboratories Limited	107
Altana Pharma Inc	
Apotex Inc.	207
AutoMed Canada	205
Baxter Corporation	101
Bayer Inc	102
Bristol-Myers Squibb Canada	
Calea Ltd	209
Canadian Aids Treatment Information Exchange	203
Canadian Pharmaceutical Distribution Network	202
Cardinal – Alaris Products	
Cardinal – Pyxis Products	202
Eli Lilly Canada Inc	302
Genpharm Inc.	310

Health Canada, Marketed Health Products Directorate210 Hoffman La Roche105 LEO Pharma Inc.100 Novopharm Limited201 Pharmaceutical Partners of Canada Inc.200 Purdue Pharma Inc.111 Swisslog104

Company

Booth

HOSPIRA AD



power you can trust

"LIPITOR"

atorvastatin caicium 10 mg, 20 mg, 40 mg and 80 mg lablets THERAPELITIC CLASSIFICATION. Lipid Metabolism Regulator

ACTIONS AND CLINICAL PHARMACOLOGY

Prease refer to the Product Monograph for complete ACTION and CLINICAL PHARMACOLOGY information.

Clinical Studies

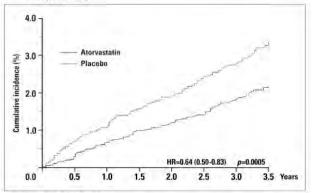
Prevention of Cardiovascular Disease

Trevenuent of calculovascular bisease in the Auglo Calculovascular bisease in the Auglo Calculovascular bisease without a preview myocardial infanction and with TC lovets S6.5 mmol/L. Additionally all patients that at least 3 of the following cardiovascular risk factors: mate gender (81, 1%), age >55 years (84,5%), smc(king (33,2%), diabetes (24,3%), history of CHD in a first-degree relative (26%), TC/HDL >6 (14,3%), periptieral vascular disease (5,1%), left ventricider hippertrophy (14,4%), prior certetrovascular event (9,3%), specific ECG atmornality (41,3%), profehenuaralluminutia (62,4%), in this double-blind, placeto controlled shuty patients were treated with auth hypertensite therapy (Coel BP 4,5000 mm, blic bio and biologic source) and a 2000 mm, the double hippertensite relative to the distribution of the <140/90 mm Hg for non-rilabetic patients, <130/80 mm Hg for diabetic patients) and allocated to either LIPITOB 10 mg daily (n=5168) or placebo (n=5137), using a covariate adaptive method which look into account the distribution of nine baseline characteristics of patients already enrolled and minimized the imbalance of these characteristics across the groups, Patients were followed for a median duration of 3,3 years.

The effect of 1.0 mg/day of LIPITOR on lipid levels was similar to that seen in previous clinical trials

The endular to for graphical the control input evens was similar to has seen in previous claimar that a LIPTOR significantly reduced to the rate of concense years (similar table concense) from the placetoo group vs 40 events in the LIPTOR group) or nonfatal MI (108 events in the placetoo group vs 60 events in the LIPTOR group) wath an absolute risk reduction of 1.1% and a relative risk reduction of 35% (based on incidences of 1.3% for LIPTOR significantly reduced by p=0.0005 (see figure 1)). This risk reduction yields a Number Needad to Treat of 311 patients per year. The risk reduction was consistent regardless of age, smoking status, destify or presence of renal dysfunction. The effect of LIPTOR was seen regardless of baseline LDL levels. Due to the small number of events, results and under unexplorated inconclusions. for women were inconclusive.

Figure 1: Effect of LIPITOR 10 mg/day on Cumulative Incidence of Nonfatal Myocardial Infarction or Doronary Heart Disease Death (in ASCO1-LLA)



INDIGATIONS AND CLINICAL USE

Hypercholesterolemia

LIPTOR (atrovastatin calcium) is indicated as an adjunct to lifestyle changes, including diet, (at least equivalent to the Arluit Treatment Panel III (ATI III) TLC diet; for the reduction of elevated total cholosterol, (total-C), LDI-C. TG and apolipoprotein B (apo B) in hypothyldemic and dysliptidemic conditions, when response to diet and other rompharmaculogical measures alone has been inadequale, including.

Primary hypercholesterolemia (Type IIa):

- · Combined (mixed) hyperlipidemia (Type IIb), including familial combined hyperlipidemia, regardless of whether cholesterol or triglycerides are the lipid abnormality of concern;
- · Dysbetalipoproteinemia (Type III):
- Hypertridtycendemia (Type IV);

· Familial hypercholesterolemia (homozygous and heterozygous). For homozygous familial hypercholesterolemia, LIPITOR should be used as an adjunct to treatments such as LDL aphenesis, or as monotherapy if such treatments are not available

LIPITOR also raises HDL-cholesterol and therefore lowers the LDL-C/HDL-C and total-C/HDL-C ratios in patients with primary hypercholesterolemia and combined (mixed) hyperlipidemia (Fredrickson Type IIa and 10 dyslipidemia). In proofed data (rom 24 controlled clinical triats, LIPITOR raised HDL C levels 5%-7% in primary hypercholesterolemic (type IIa) patients and 10%-15% in mixed (type IIb) dyslipidemic patients.

In clinical mass, LIPTOR (10 to 80 mg/day) significantly improved lipid profiles in patients with a wide variety of hyperlipidemic and dyslipidemic conditions. In 2 does-response studies in mildy to moderately hyperlipidemic patients (Fredrickson Types IIs and 10), LIPTOR reduced the levels of total cholesterol (29-45%), LDL-C (39-60%), apo B (32-50%), TG (19-37%), and increased high density lipoprotein cholesterol (HDL C) levels (5-9%). Comparable responses were achieved in patients with heterozygous familial hypercholesterolemia, non-familial forms of hypercholesterolemia, combined hypertiplitemia, including familiat combined hypertipidemia and patients with non-insulin dependent diabetes mellitos. In patients with hypertiplycendemia (Typu W), LIPITOR (10 to 80 mg daily) reduced TG (25 - 56%) and LDL-C invols (23 - 40%). LIPITOR has not been studied in conditions where the major abnormality is elevation of chylomicrons (TG levels > 11 mmoVL) i.e., types I and V

In an open-label study in patients with dysbetalipoproteinerna (Type III), LIPITOR (10 to 80 mg daily) reduced total-C (40-57%), TG (40-56%) and IDL-C + VLDL-C levels (34-58%).

In an open libert study in patients with homozogous familial hypercholesterolemia (FH) LIPITOR (10 to 80 mg daily) reduced mean LDL-C levels (22%). In a pilot study. LIPITOR 80 mg/day showed a mean LDL-C lowering of 30% for patients not on plasmaphrosis and of 31% for patients who continued pasmaphroniss. A mean LDL-C lowering of 35% was observed in receptor detective patients and of 19% in receptor negative patients (see PHARMACOLOGY, Clinical Studies).

Prior to initiating therapy with LIPITOR, secondary causes should be excluded for elevations in plasma lipid levels (e.g. poorly controlled dates mellitis typothyroidism, reprotots syndrome, dyspreterenias, obstructive level disease, and alcoholism, and a lpdd profile performed to measure total cholesterol. LDL-C, HDL-C, and TG. For patients with TG <4.52 mmol/l. (<400 mg/dL). LDL C can be estimated using the following equation: . (DI-C, immol/l) = total-C - [(0.37 x (TG) + HDL-C)]

- - LDL-C (mg/dL) = total-C ((0.2 x (TG) + HDL-C))

For patients with TG levels >4.52 mmol/L (>400 mg/dL), this equation is less accurate and LDL C concentrations should be measured directly or by ultracentrifugation.

Patients with high or very high triglyceride levels, i.e. > 2.2 mmol/L (200 mg/dL) or > 5.6 mmol/L (500 mg/dL), respectively, may require triglyceride-lowering therapy (tenofbrate, bezafibrate or nicolinic acid) alone or in combination with UPITOR

In general, combination therapy with fibrates must be undertaken cautiously and only after risk-benefit analysis (see WARNINGS, Muscle Effects, PRECAUTIONS, Pharmacokinetic Interaction Studies and Polimital Drug, Interactions)

Elevated sorum triglycorides are most often observed in patients with the metabolic syndrome (abdominal obesity, atherogenic dyslipidemia (elevated high-centes, small dense LDL particles and low HDL-chalesterol), insulin resistance with or without glucose intolerance, raised blood pressere and profilmontoic and proinflammatory states).

(For the treatment of specific dysipidemias refer to the Report of the Canadian Working Group on Hypercholesterolemia and Other Dyslipidemias or to the US NCEP Expert Panel on Detection, Evaluation, and Treatment of High Blood Cholesterol in Adults (Adult Treatment Panel III)

When drugs are prescribed attention to therapeutic filestyle changes (reduced intake of saturated fats and cholesterol, weight reduction, increased physical activity, ingestion of soluble fibers) should always be maintained and reinforced

Prevention of Cardiovascular Disease

LIPTOR is indicated to reduce the risk of myocardial inflatition in adult hypertensive patients without clinically evident cortinary heart disease, but with at least three additional risk factors for coronary heart disease such as age 255 years, male sex, smeking, hype 2 diabetes, left ventricular hypertrophy, other specified abnormalities on EEG, microabuminuria, or proteinuria, raib of plasma total chucketoni to HDL, cholestend 26, or premature family history of coronary heart disease. The Alorvastatin Versus Revascularization Treatments (AVERT) study examined the effect of intensive lipid-lowening in patients with stable coronary artery disuase and LDL-C at least 3.0 mmol/L in patients referred for percutaneous transluminal coronary angioplasty (PTCA). Patients were randomised for 18 months to LIPITOR 80 mg daily or to PTCA with usual medical. cannot y equiplacy in their states where indomines not normalities to the normal data of the minimum and the states of the state for this procedure.

CONTRAINDICATIONS

Hypersensitivity to any component of this medication.

Active liver disease or unexplained persistent elevations of serum transaminases exceeding 3 times the upper limit of normal (see WARNINGS)

Pregnancy and lactation lase PRECAUTIONS).

WARNINGS

Pharmacokinetic Interactions

The use of HMG-CoA reductase inhibitors has been associated with severe myopathy, including rhabdomyolysis, which may be more frequent when they are co-administered with drugs that inhibit the cyclochrome P-450 enzyme system. Alorvastatin is metabolized by cytochrome P-450 isotomi 3A4 and as such may interact with agents that inhibit this onzyme. (See WABNINGS, Muscle effects and PRECAUTIONS, Drug Interactions and Cytochrome P-450-mediated Interactions).

Hepatic Effects

In clinical trials, persistent increases in serum transaminases greater than three times the upper limit of normal occurred In tainaa mats, persisten indealese in seruin varisarinases greater tuari niele nines die upgen innin document in <1% of patients who received LIPTOR. When the dosage of LIPTOR was reduced, or when drug treatment was interrupted or discontinued, seruin transmitase levels returned, to pretentinent levels. The increases were generally not associated with jaundice or other clinical signs or symptoms. Most patients continued treatment with a reduced dose of LIPITOR without clinical sequelae

Live: function tests should be performed before the initiation of treatment, and periodically thereafter. Special attention should be paid to patients who develop elevated serum transaminase levels, and in these patients measurements should be repeated promptly and then performed more frequently.

If increases in alanine aminotransferase (ALT) or aspartate aminotransferase (AST) show evidence of progression, particularly if they rise to greater than 3 times the upper limit of normal and are persistent, the dosage should be reduced or the drug discontinued.

UPITOR should be used with caulton in palients who consume substantial quantities of alcohol aud/or have a past history of liver disease. Active liver disease or unexplained transaminase elevations are contraindications to the use of LIPITOR; if such a condition should develop during therapy, the drug should be diacontinued.

Muscle Effects

Myopathy, defined as muscle aching or muscle weakness in conjunction with increases in creatinine phosphokinase. (CPR) values to greater than ten times the upper limit of normal, should be considered in any patient with diffuse mivaigia, muscle tenderness or weakness, and/or marked elevation of CPK. Patients should be advised to report promptly unexplained muscle pain, tendemess or weakness, particularly if accompanied by mataise or fever. LIPITOR therapy should be discontinued if markedly elevated CPX levels occur or microathy is diagnosed or suspected. The risk of microathy and thabdomyolysis during treatment with HMG-CoA reductase inhibitors is increased with concurrent administration of cyclospain, Nonc acid derivatives, erythromycin, elarithromycin, niacin (nicolinic acid), azole autifungals or nefazodone. As there is no experience to date with the use of LIPITOR given concurrently with these drugs, with the exception of pharmacokinetic studies conducted in healthy subjects with enythromycin and clarithromycin, the benefits and risks of such combined therapy should be carefully considered (see PRECAUTIONS, Pharmacokinetic Interaction Studies and Potential Drug Interactions)

Rhabdomyolysis has been reported in very rare cases with LIPITOR (see PRECALITIONS) Drug Interactions)

Instactomycycles with renal chysturicton sector and the case with LPTAC deer insurance, origi manadonay. Ribidomycycles with renal chysturicton sectoratary to mycoloniuria has also been reportant with HMG-GOA reductase inhibitors. LPTDR therapy should be temporarily withheid or discontinued in any patient with an acute senous condition suggestive of a mycopathy on having a risk factor predisposing to the development of renal failure secondary to relation-project such as severe acute inforcion. hypotension, major surgery trauma, severe metabolic, endocrime and electrolyte disorders, and uncontrolled setzures).

PRECAUTIONS

General

Before instituting therapy with LIPITOR (atoryastatin calcium), an attempt should be made to control elevated serum ilipoprotelin levels with appropriate diet, exercise, and weight reduction in overweight patients, and to treat other underlying metrical problems (see INDICATIONS AND CLINICAL USL). Patients should be advised to inform subaequent physicians of the prior use of LIPITOR or any other lipid-lowering agents.

Effect on the Lens

Current long-term data from clinical trials do not indicate an adverse effect of atorvastatin on the human lens.

Effect on Ubiquinone (CoQ10) Levels

Significant decreases in circulating ubiquinone levels in patients treated with alcroastatin and other statins have been observed. The clinical significance of a potential long form statin-induced deficiency of ubiquinone has not been ustab-listed. It has been reported that a decrease in myocardial ubiquinone levels could lead to impaired cardiac function in patients with borderline congestive heart tailure.

Effect on Lipoprotein (a)

In some patients, the beneficial effect of lowered total cholesterol and LDL-C levels may be partly blunted by a concomitant increase in Lp(a) lipoprotein concentrations. Present knowledge suggests the importance of high Lp(a) levels as an emerging risk factor for coronary heart disease. It is thus destrable to maintain and reinforce intestyle changes in high risk patients placed on alorvastatin therapy.

Hypersensitivity

Improvementative An apparent hypersensitivity syndrome has been reported with other HMG-CoA reductase inhibitors which has included 1 or more of the following listense: anaptivalaxis, angleedenia, luque cynthematous-like syndrome, polymyatgia rheumatica, vascullis, purpura, thornbocytopenia, lewlopenia, tematylica aremia, positive VMA, ESR increase, eosimphilie, arthritia, arthraidia uritaria, astimelia, plotosonsitivity, lover, chills, luguiting, maiasic: tropmet, totic exploremations orgitemen multiforme, including Stevens-Johnson syndrome. Although to date hypersensitivity syndrome has not been described as circl. JIGTOR behavior. such. LIPITOR should be discontinued if hypersensitivity is suspected.

Use in Pregnancy

LIPITOR is contraindicated during pregnancy (see CONTRAINDICATIONS).

Atherosclerosis is a chronic process and discontinuation of lipid-lowering drugs during pregnancy should have little impact on the outcome of long-term therapy of primacy hyperchotesterolemia. Gholesterol and other products of cholesterol biosynthesis are essential components (or tetal development (including synthesis of sterolds and cell membranes). Since

1. Friedewald WT, et al. Clin Chem 1972;18(6):489-502.

HMG-CoA reductase inhibitors decrease cholesterol synthesis and possibly the synthesis of other biologically active substances derived from cholesterol, they may cause harm to the fetus when administered to pregnant women.

There are no data on the use of LIPITOR during pregnancy, LIPITOR should be administered to women of childbearing age only when such patients are highly unlikely to conceive and have been informed of the potential hazards. If the patient becomes pregnant while taking LIPITOR, the drug should be discontinued and the patient apprised of the potential risk to the fetus. Nursing Mothers

In rats, milk concentrations of abovastatin are similar to those in plasma. IL is not known whether this drug is excreted in human milk. Because of the potential for adverse reactions in nursing infants, women taking LIPITOR should not breastfeed (see CONTRAINDICATIONS).

Pediatric Use

Treatment experience in a pediatric population is limited to doses of LIPITOR up to 80 mg/day for 1 year in 8 patients with homozygous familial hypercholesterolemia. No clinical or blochemical abnormatiles were reported in these patients.

Geriatric Use

Treatment experience in adults 70 years or older (N=221) with doses of LIPITOR up to 80 mg/day has demonstrated that the safety and effectiveness of atorvastatin in this population was similar to that of patients <70 years of age Pharmacokinetic evaluation of atorvastatin in subjects over the age of 65 years indicates an increased AUC. As a precaitionary measure, the lowest dose should be administered initially

Renal Insufficiency

Plasma concentrations and LDL-C lowering efficacy of LIPITOR was shown to be similar in patients with moderate renal Hearting concentrations and CDC-C developing vinitiality of CHTOM was shown to be similar in plannis with industrate reliant insufficiency compared with patients with normal renal function. However, since several case of habdomyolisis have been reported in patients with a history of renal insufficiency of unknown severity, as a precautionary measure and pending further experience in renal disease, the lowest dose (10 mg/day) of UPTOP should be used in these patients. Similar precautions apply in patients with severe renal lossificiency (preatinine classrance <30 mf/mini (<0.5 mf/sec)); the lowest dosage should be used and implemented cautiously (see WAFNINGS. Muscle Effects; PRECAUTIONS, Drug Interactions). Refer also to DOSAGE AND ADMINISTRATION.

Endocrine Function

Hindowner funktioner in hindowner in hindown Patients licented with atcreastation who develop clinical evidence of endocrine dystruction should be evaluated appropriately Caution should be exercised if an HMG CoA reductase initibitor or other agent used to lower cholesterol levels is administered to patients receiving other drugs (e.g. ketoconazole, spiconolactone or cimetridine) treit reay decrease the levels or endogenous servicit hormones.

Pharmacokinetic Interaction Studies and Potential Drug Interactions

Pharmacokinetic interaction studies conducted with drugs in healthy subjects may not detect the possibility of a potential drug interaction in some patients due to differences in underlying diseases and use of concomitant medications (see also Gariatric Use; Renal Insufficiency; Patients with Severe Hypercholesterolemia).

Concomitant Therapy with Other Lipid Metabolism Regulators: Combined drug therapy should be approached with caution as information from controlled studies is timiled.

Bile Acid Sequestrants:

Patients with mith to moderate hypercholesterolemia: LDL-C reduction was greater when LPTOR 10 mg and colestipol 20 g were creatministerol (-45%) than when either drug was administerod alone (-35% for LIPTOR and -22% for colesticol. Patients with severe hypercholesterolemia: LDL-C reduction was similar (-53%) when LIPTOR 40 mg and colestipol 20 g were coadministered when compared to that with LIPTOR 80 mg alone. Plasma concentration of admixed in was lower (approximately 26%) when LIPITOR 40 mg plus colestipol 20 g were coadministered compared with LIPITOR 40 mg alone. Novever, the combination drug therapy was less effective in lowering the triglycerides than LIPITOR monotherapy in both lypes of hypercholesterolemic patients

When LIPITOR is used concurrently with colestipol or any other resin, an interval of at least 2 hours should be maintained between the two drugs, since the absorption of LIPITOR may be impaired by the riskin.

Fibric Acid Derivatives (Gemfibrozi), Fenofibrate, Bezafibrate) and Niacin (Nicotinic Acid): Athough there is limited experience with the use of LIPTOR given concurrently with libits acid derivatives and niacn, the benefits and lisits of such combined therapy should be carefully considered. The risk of myopathy during treatment with other drugs in this class, including adovastatin, is increased with concurrent administration (see WARNINGS, Muscle Effects).

Cournarin Anticoagulants: LIPTOR had no clinically significant effect on prothrombin time when administered to patients receiving chronic warfarin therapy.

Digoxin: in healthy subjects, digoxin pharmacokinetics at steady-state were not significantly attered by coadministration of digoxin 0.25 mg and LIPITOR 10 mg daily, Howwey, digoxin steady state concentrations increased approximately 20% following coadministration of digoxin 0.25 mg and LIPITOR 80 mg daily. Patients taking digoxin should be monitored appropriately

Appropriately appropriately appropriately appropriately appropriately appropriately appropriately appropriately appropriately approximately ap

Oral Contraceptives and Hormone Replacement Therapy: Coadministration of LIPITOR with an oral contraceptive. containing 1 mg norethindrone and 35 µg ethinn/ estuatiol, increased plasma concentrations (AUC levels) of norethindrone and ethiny/ estuatioi by approximately 30% and 20%, respectively. These increases should be considered when selecting an oral contraceptive, In clinical studies, UPTOR was used concomitantly with estrogen replacement therapy without evidence to date of clinically significant adverse interactions.

Antacids: Administration of aluminum and magnesium based antacids, such as Maalox TC Suspension, with LIPITOR recreased plasma concentrations of LIPITOR by approximately 35%. LDL-C reduction was not altered but the triglycende lowering effect of LIPITOR may be affected.

Cimetidine: Administration of cimetidine with LIPITOR did not alter plasma concentrations or LDL-C lowening efficacy of LIPITOR, however, the triglyceride lowering effect of LIPITOR was reduced from 34% in 26%

Cytochrome P-450-mediated Interactions: Atorvastatin is metabolized by the cytochrome P-450 isoenzyme, CYP 3A4 Erythromycin, a CYP 3A4 inhibitor, increased atorvastatin plasma levels by 40%. Coadministration of CYP 3A4 inhibitors, Lightenyclin, a Cyrl Ave Innolion, increased advastain plasma evels by 40%. Coordinatization or CP 344 innolion, increased advastain plasma evels by 40%. Coordinatization or Cyclosporine), avoile antifungal agents (i.e. traconazole, ketocorrazole), protease inhibitors, or the antidepressant, relazodone, may have the potential to increase plasma concentrations of HME-CoA reductase inhibitors, including LIPTOR, Caution should thus be evenised with concountain use of these agents (see WARNINGS, Plasmacokimetic Interactions, Muscle Effects; PRECAUTIONS, Renal Insufficiency and Endocrine Function; DOSAGE AND ADMINISTRATION).

In healthy subjects, coadministration of maximum doses of both atrivastatin (80 mo) and tertenatine (120 mn), a CVP 3A4 In teamy subjects, coordinated on in naminal uses on ball and vasability (of ling and reneritating up 20 mg) a CHP sAV substrate, was shown to produce a modest increase in terrational AUC. The CTC instruct manihed unchanged. However, since an interaction between these two drugs cannot be excluded in patients with predisposing factors for antrythmia, (e.g. precessing prodonged OT interval, severe colorary artery disease. hypotalemia), cution should be exercised when these agents are coadministered (see WARNINGS, Pharmacokinetic interactions; DOSAGE AND ADMINISTRATION).

Antipyrine: Antipyrine was used as a non-specific model for drugs metabolized by the microsomal hepatic enzyme system (cytochrone P-450 system). LIPITOR had no effect on the pharmacokinetics of antipyrine, thus interactions with other drugs metabolized via the same cytochrone isozymes are not expected.

Macrolide Antibiotics (azithromycin, clarithromycin, crythromycin): in healthy adults, condministration of LIPITOR (10 mg dD) and azithromycin (500 mg dD) dit not significantly aller the plasma concentrations of alcovastatin. However, coadministration of atovastatin (10 mg dD) with erythromycin (500 mg QID) or clarithromycin (500 mg BID), which are both CYP 344 inhibitors, increased plasma concentrations of atovastatin approximately 40% and 80%, respectively (see WARNINGS Muscle Effects

Protease Inhibitors (nelfinavir mesylate): In luality adults, coadministration of nelfinavir mesylate (1250 mg BID), a known CYP 344 inhibitor, and atorvastatin (10 mg QD) resulted in increased plasma concentrations of atorvastatin. AUC and C_{max} of atorvastatin were increased by 74% and 122% respectively.

and organ or non-main there indeceed on y is a large organized by the large organized by the severe Hypercholesterolemia including familial hypercholesterolemia and the exercised in such patients who are also severely renally impaired, elderly, or are concomitantly being administered digoxin or CYP 3A4 inhibitors (see WARNINGS, Pharmacokinetic Interactions, Muscle Effects; PRECAUTIONS, Drug Interactions; DOSAGE AND ADMINISTRATION).

Drug/Laboratory Test Interactions

LIPTOR may elevate serum transammase and creatinne phosphokmase levels (from skeletal mescle). In the differential diagno sis of chest pain in a patient on therapy with LIPTOR, cardiac and noncardiac fractions of these enzymes should be determined ADVERSE REACTIONS

LIPITOR is generally well-tolerated. Adverse reactions have usually been mild and transient. In controlled cinical studies (placebocontrolled and active controlled comparative sludies with other lipid lowering agents) involving 2502 patients, <2% of patients were discontinued due to adverse experiences attributable to LIPTIOR: Of these 2502 patients, 1721 were treated for at least 6 monitisand 1253 for 1 year or more.

Adverse experiences occurring at an incidence ≥1% in patients participation in placeho-controlled clinical studies of UPITOR and reported to be possibly, probably or dolinitely drug rotated are shown in Table 1 below

	Placebo % (n=270)	LIPITOR % (n=1.122.)
GASTROINTESTINAL		
Constipation	· T	1
Dianhea		1
Dyspepsia	2.	1
Flatidence	2	1
Naosoa	-0	π
NERVOUS SYSTEM		
Headache	-2	т
MISCELLANEOUS		
Pain	<1	1
Myalgia	1	1
Asthenia	<1	1

The following additional adverse events were reported in clinical trials; not all opents listed below have been associated with a causal relationship to LIPITOR therapy: Muscle cramps, myosids, myopathy, pareathesia, peripheral neuropathy. pancreatitis, hepatitis, cholestatic joundice, anorexia, vomiting, alopecia, pruritus; rash, impotence, typerglycemia, and hypoglycemia.

Pest-marketing experience: Very rare reports: severe myapathy with or without rhabitomyobysis (see WARNINGS, Muscle Effects: PRCA/LTONS, Ronal insufficiency and Drug interactions), isolated reports: intentocytopeneia, anthratgea and allergic reactions including urticatia, angioneurotic detima, angetykawis and bulbus natios (including erytheme multitorme, Stevens-Johnson syndume and toxic epidemnal metrolysis)). These may have no causal etailonship to altravalatin. Ophthalmologic observations: see PRECAUTIONS

Laboratory Tests: Increases in serum transaminase levels have been noted in clinical trials (see WARNINGS)

DOSAGE AND ADMINISTRATION

Patients should be placed on a standard choiesterol-lowering dirit (at least equivalent to the Adult Treatment Panel III (ATP III) TLC diet] before receiving LIPITOR, and should continue on this diet during treatment with LIPITOR. It appropriate, a program of weight control and physical exercise should be implemented.

Primary Hypercholesterolemia and Combined (Mixed) Dystroidemia, Including Familial Combined Hyperlipidemia

The recommended starting does of LIPTOR is 10 or 20 mg once daily. Patients who require a large reduction in LDE-C (more than 45%) may be started at 40 mg once daily. The dosage range of LIPTOR is 10 to 80 mg once daily. Doses can be given at any time of the day, with or without food, and should preferably be given intervening. Doses should be ipdividualized according to the level of risk; the baseline LDL-C and/or TG levels: the desired LDL-C and/or TG levels. TC/HDL-C target (see the Detection and Management of Hypercholesterolemia, Working Group on Hypercholesterolemia and other Dysliptidemias [Canada] and/or the US National Cholesterol Education Program [NCEP Adult Treatment Papel III]; the goal of therapy and the patient's response. A significant therapeutic response is evident within 2 weeks, and the maximum response is usually achieved within 2.4 weeks. The response is maintained during chronic therapy. Adjustments of dosage, if necessary, should be made at intervals of 2-4 weeks. The maximum dose is 80 ing/day.

Lipid levels should be monitored periodically and, if necessary, the dose of LIPITOR adjusted based on target lipid levels recommended by guidelines.

The following reductions in total cholesterol and LDL=C levels have been observed in 2 dose-response studies, and may serve as a guide to treatment of patients with mild to moderate hypercholesterolemia:

TABLE 2. Dose-Response in Patients With Mild to Moderate Hypercholesterolemia

Lipid Parameter		LIPITOF	Dose (mg/day)	
UND PRODUCTS	10 (N=22)	20. (N=20)	40 (N=21)	80 (N=23)
Total=C: 7.1 mmoVL (273 mg/dL)	-29	-33	-37	-45
LDL+C: 4.9 mmal/L" (190 mg/dL)	-39	-43	-50	-60

Results are pooled from 2 dose response studies. Mean baseline values

Severe Dyslipidemias

In patients with severe dyslipidemias, including formozygous and heterozygous familiet hyperchoksterolemia and dys-hetalipoproteinemia (Type III), higher dosages (up to 80 mg/day) may be required (see WARNINGS, Pharmacokinetic Interactions, Muscle Effects, PRECAUTIONS, Drug Interactions)

Concomitant Therapy

See PRECAUTIONS, Drug Interactions.

Dosage in Patients With Renal Insufficiency

See PRECAUTIONS

AVAILABILITY OF DOSAGE FORMS

LIPITOR (atorvastatin calcium) is available in dosage strengths of 10 mg, 20 mg, 40 mg and 80 mg atorvastatin ner tablet. 10 mg: White, elliptical, film-coated tablet, coded "10" on one side and "PD 155" on the other Available in bottles of 90 tablets. 20 mg: White, elliptical, film-coaled tablet, coded "20" on one side and "PD 156" on the other. Available in bottles of 40 tablets. 40 mg: White, elliptical, litm-coated table), coded "40" on one side and "PD 157" on the other. Available in bottles of 90 tablets. 80 mg: White, eliptical, film-coated tablet, coded "80" on one side and "PD 156" on the other. Available in distors of 30 calues (3 strips X 10).

References

 UPITUR tarorvastatin calcium) Product Monograph. Prizer Canada inc., September 2004. 2, IMS Health, IMS: MIDAS™ (Standard Units: Year 1997 through to March 2004). 3. Data on file, Prizer Canada Inc. 4. Simon Day. Dictionary for Clinical Trials, 1999, John Wiley & Sons Ltd. 137-39

For a copy of the Product Monograph or full Prescribing Intermation, please contact:

Life is our life's work @2005 Pfizer Canada Inc. Kirkland, Quebec H9J 2M5 *TM Pilzer Ireland Pharmaceuticals Pfizer Canada Inc., licensee





This product has been approved under the Notice of Compliance with Conditions (NOC/c) policy for one or all of its indicated uses.

What is a Notice of Compliance with Conditions (NOC/c)?

An NOC/c is a form of market approval granted to a product on the basis of **promising** evidence of clinical effectiveness following raview of the submission by Health Canada.

Products approved under Health Canada's NOC/c policy are intended for the treatment, prevention or diagnosis of a serious. If a threatening or severely debilitating illness. They have demonstrated promising benefit, are of high quality and possess an acceptable safety profile based on a benefit/risk assessment. In addition, they either respond to a serious unmet medical need in Canada or have demonstrated a significant improvement in the benefit/risk profile over existing therapies. Health Canada has provided access to this product on the condition that sponsors carry out additional clinical trials to verify the anticipated benefit within an agreed-upon time frame.

What will be different about this Product Monograph?

The following Product Monograph will contain boxed text at the beginning of each major section clearly stating the nature of the market authorization. Sections for which NQC/c status holds particular significance will be identified in the left margin by the symbol **NOC/c**. These sections may include, but are not limited to, the following:

- Indications and Clinical Use;
- Action and Clinical Pharmacology;
- Warnings and Precautions,
- Adverse Reactions;
 Dusage and Administration; and
- Clinical Trials

Adverse Drug Reaction Reporting and Re-Issuance of the Product Monograph

Healthcare providers are encouraged to report Adverse Drug Reactions associated with normal use of these and all drug products to Health Canada's Health Product Safety Information Division at 1-866-234-2345. The Product Monograph will be re-issued in the event of serious safety concerns previously unidentified or at such time as the sponsor provides the additional data in support of the product's clinical benefit. Once the latter has occurred, and in accordance with the NGC/c policy, the conditions associated with market authorization will be removed.



bortezomib mannitol boronic ester for injection

3.5 mg/vial bortezomib Antineoplastic Agent

HEALTH PROFESSIONAL INFORMATION

VELCADE, indicated for the treatment of multiple myeloma patients who have relapsed following frontline therapy and are refractory to their most recent therapy, has been issued marketing authorization with conditions, pending the results of studies to verify its clinical benefit. Patients should be advised of the nature of the authorization.

Treatment must be initiated and administered under the supervision of a healthcare professional qualified and experienced in the use of antineoplastic agents.

SUMMARY PRODUCT INFORMATION

Route of Administration	Pharmaceutical Form/Strength	Clinically Relevant Nonmedicinal Ingredients
intravenous	sterile lyophilized powder for Injection/3.5 mg	None

VELCADE (bortezomib mannitol boronic ester) for Injection will be referenced throughout the Product Monograph as VELCADE (bortezomib) for Injection.

NOC/c INDICATIONS AND CLINICAL USE

VELCADE (bortezomib) for Injection is indicated for the treatment of multiple myeloma patients who have relapsed following front-line therapy and are refractory to their most recent therapy.

The effectiveness of VELCADE is based on response rates (see **Product Monograph PART II, CLINICAL TRIALS**). There are no controlled trials demonstrating a clinical benefit such as an improvement in survival.

VELCADE should be administered under the supervision of a qualified healthcare professional who is experienced in the use of antineoplastic therapy.

Geriatrics (> 65 years of age):

Of the 202 patients enrolled 35% were 65 years of age or older. Nineteen percent (19%) of patients aged 65 years or older experienced responses versus 32% in patients under the age of 65. (See **ADVERSE**

REACTIONS, ACTION AND CLINICAL PHARMACOLOGY, and *Product Monograph* PART II,

CLINICAL TRIALS.) Pediatrics and adolescents (<18 years of age): The safety and effectiveness of VELCADE in children and

adolescents have not been established.

NOC/c CONTRAINDICATIONS

VELCADE (bortezomib) for injection is contraindicated in patients with hypersensitivity to bortezomib, boron or to any of the excipients.

NOC/c WARNINGS AND PRECAUTIONS

Serious Warnings and Precautions

VELCADE should be administered under the supervision of a qualified healthcare professional who is experienced in the use of antineoplastic linerapy. (See INDICATIONS AND CLINICAL USE.)

General

Tumor Lysis Syndrome:

Because VELCADE (bortezomib) for Injection is a cytotoxic agent and can rapidly kill malignant plasma cells, the complications of tumor lysis syndrome may occur. The patients at risk of tumor lysis syndrome are those with high tumor burden prior to treatment. These patients should be monitored closely and appropriate precautions taken.

Carcinogenesis and Mutagenesis

Carcinogenicity studies have not been conducted. Bortezomb was clastogenic in mammalian cells in the *in vitro* chromosomal aberration assay. Bortezomb was not mutagenic in bacteria (Ames assay) and in the *in vivo* micronucleus assay in mice. (See *Product Monograph* **PART II, TOXICOLOGY**).

Cardiovascular

VELCADE treatment is commonly associated with orthostatic/postural hypotension which is not an acute reaction and is observed throughout treatment (see ADVERSE REACTIONS). There was no prior history of orthostatic hypotension in these patients but half had preexisting hypertension, one-third had evidence of peripheral neuropathy and it was associated with syncope in some patients. The mechanism is unknown although may be due to bortezomlb-induced autonomic neuropathy. Most cases required pharmacological treatment, including hydration and/or adjustment of antihypertensive medications. Administration of mineralocorticolds was infrequently required. Caution should be used when treating patients with a history of syncope, patients receiving medications known to be associated with hypotension, and patients who are dehydrated. Patients should be instructed to seek medical advice if they experience symptoms of dizziness, light-headedness or tainting spells.

Acute development or exacerbation of congestive heart failure has been seen in patients with risk factors for, or existing, heart disease. Such patients should be monitored closely.

Gastrointestinal

Gastrointestinal events, including nausea, diarrhea constipation, and vomiting occur frequently during VELCADE treatment (see **ADVERSE REACTIONS**). Gases of leus have been reported and patients who experience constipation should be closely monitored. Events usually occur earlier in treatment (Cycles 1 and 2), may persist for several cycles, sometimes requiring administration of antiemetics and antidianheals. Fluid and electrolyte replacement should be administered if the patient becomes dehydrated.

Hematologic

Although VELCADE treatment may be associated with hematological toxicities, significant myelosuppression is uncommon (see ADVERSE REACTIONS). The most common hematological toxicity is thrombocytopenia which is characterized by a dose-related decrease in platelet count during the VELCADE dosing period (Days 1 to 11), generally with a return to baseline in platelet count during the rest period (Days 12 to 21) in each treatment cycle. Onset is common in Cycles 1 and 2 but can continue throughout therapy. On average, the pattern of platelet count decrease and recovery remained consistent over the 8-cycle study period and there was no evidence of cumulative thrombocytopenia. The mean platelet count nadir measured was approximately 40% of baseline. The severity of thrombocytopenia related to pre-treatment. platelet count is shown in Table 1. Platelet count should be monitored prior to each dose of VELCADE VELCADE therapy should be held when the platelet count is < 25,000/µL and re-initiated at a reduced dose. There have been reports of gastrointestinal and intracerebral hemorrhage in association with VELCADE induced Ihrombocytopenia (see DOSAGE AND ADMINISTRATION and ADVERSE REACTIONS). Platelet transfusions, red

blood cell transfusions and administration of growth factors may be utilized in the management of hematological toxicities.

Table 1:

The Severity of Thrombocytopenia Related to Pre-Treatment Platelet Count

Pre-treatment Platelet Count	Number of Patients (N=228)	Number of Patients with Platelet Count <10,000/µL
≥ 75,000/µL	186	1 (1%)
≥ 50,000/µL - < 75,000/µ	L 15	2 (13%)
≥ 10,000/µL - < 50,000/µ	L 27	8 (30%)

Hepatic/Billiary/Pancreatic

Bortezomib is metabolized by liver enzymes and bortezomib's clearance may decrease in patients with hepatic impairment. No formal studies evaluating the effect of liver dysfunction on the pharmacokinetics or pharmacokinetics of VELCADE have been completed. These patients should be treated with extreme caution and monitored for toxicity and a dose reduction should be considered (see **DOSAGE AND ADMINISTRATION**).

Neurologic

Treatment with VELCADE is commonly associated with peripheral neuropathy that is predominantly sensory, although cases of mixed sensorimotor neuropathy have also been reported (see **ADVERSE REACTIONS**).

Worsening of existing neuropathy is dose-related and cumulative. Of the patients who experienced treatmentemergent neuropathy, 70% had previously been treated with neurotoxic agents and 80% had signs or symptoms of peripheral neuropathy at baseline. The mechanism underlying VELCADE induced peripheral neuropathy is not known and the complete time-course of this toxicity has not been fully characterized. Full reversibility has not been demonstrated in preclinical studies (see **Product**

Monograph PART II, TOXICOLOGY). Full reversibility has been documented in 14% of patients with severe symptoms with limited follow-up data available. Patients with pre-existing symptoms (numbness, pain or a burning feeling in the feet or hands) and/or signs of peripheral neuropathy (hyperesthasia, hypoesthesia, paresthesia, or neuropathic pain) may experience worsening during treatment with VELCADE and it is recommended that all patients should be monitored for symptoms of neuropathy. Patients experiencing new or worsening peripheral neuropathy may require a change in the dose and schedule or cessation of VELCADE (see DOSAGE AND ADMINISTRATION).

Autonomic neuropathy may contribute to some adverse reactions, such as postural hypotension, diarrhea, constipation with ileus and pyrexia, but information on this is limited.

Setzures are uncommonly reported in patients without previous history of seizures. Caution should be exercised when treating patients with any risk factors.

Renal

No clinical information is available on the use of VELCADE in patients on hemodialysis. Six patients with creatinine clearances of less than 30 mL/minute received VELCADE at a dose of 1,3 mg/m² in the Phase II studies, Patients with creatinine clearance of less than 30 mL/minute should be closely monitored for toxicities when treated. with VELCADE (see ACTION AND CLINICAL

PHARMACOLOGY, Special Populations and Conditions

Sexual Function/Reproduction

Fertility studies with bortezomib have not been performed. Degenerative effects in ovary and testes in the general toxicity studies suggest a potential effect on either male of female fertility (see **Product Monograph PART II**, **TOXICOLOGY**).

Special Populations Pregnant Women:

Women of child-bearing potential should avoid becoming pregnant while being treated with VELCADE. Males and females of child-bearing capacity should use effective. contraceptive measures during treatment and for 3months following treatment.

Bortezomib was not teratogenic in rats and rabbits at highest dose tested (0.45 and 0.55 mg/m², respectively) but caused post-implantation loss in rabbits (see **Product**

Monograph PART II, TOXICOLOGY)

No placental transfer studies have been conducted with bortezomib. There are no adequate and wall-controlled studies in pregnant women. If VELCADE is used during pregnancy, or if the patient becomes pregnant while receiving this drug, the patient should be apprised of the potential hazard to the fetus.

Nursing Women:

It is not known whether bortezomib is excreted in milk. Because many drugs are excreted in milk and because of the potential for serious adverse-reactions from VELCADE in nursing infants, women should be advised against breast-feeding while being treated with VELCADE.

Pediatrics and Adolescents (< 18 years of age):

The safety and effectiveness of VELCADE in children and adolescents have not been established.

Monitoring and Laboratory Tests

Complete blood counts including platelet counts should be frequently monitored throughout treatment with VELCADE.

NOC/c ADVERSE REACTIONS

Adverse Drug Reaction Overview

Two Phase II studies (see *Product Monograph* PART II, CLINICAL TRIALS) evaluated 228 patients with multiple myetoma receiving VELCADE (bortezomia) for Injection 1 3 mg/m²/dose twice weekly for 2 weeks followed by a 10-day rest period (21-day treatment cycle length) for a maximum of 8 treatment cycles.

The most commonly reported adverse events were asthenia (including fatigue, malaise, weakness, fatigue aggravated and lethargy) (65%), nausea (64%), diarrhea (including loose stools) (55%), appetite decreased (including anorexia) (43%), constipation (43%), thrombocytopenia (43%), peripheral neuropathy (including peripheral sensory neuropathy and peripheral neuropathy aggravated) (37%), pyrexia (36%), vomiting (36%), and anemia (32%). Fourteen percent (14%) of patients experienced at least one episode of Grade 4 toxicity, with the most common toxicity being thrombocytopenia (3%) and neutropenia (3%).

During the studies, a total of 113 (50%) of the 228 patients exparienced serious adverse events (3AEs), defined as any event, regardless of causality, that: results in death, is life-threatening, requires hospitalization or prolongs a current hospitalization, results in a significant disability or is deemed to be an important medical event. The most commonly reported SAEs included pyrexia (7%), pneumonia (7%), damhea (6%), vomiting (5%), dehydration (5%), and nausea (4%).

Adverse events thought by the Investigator to be drugrelated and leading to discontinuation occurred in 18% of patients. The reasons for discontinuation included peripheral neuropathy (5%), thrombocytopenia (4%), diarmea (2%), and fatigue (2%).

Two deaths were reported and considered by the investigator to be possibly related to study drug: one case of cardiopulmonary arrest and one case of respiratory failure.

Clinical Trial Adverse Drug Reactions

The most common treatment-emergent adverse drug reactions occurring at \ge 10% are presented in Table 2 by System Organ Class.

Table 2: Most Commonly Reported (≥10% overall) Adverse Events Reported from 2 Phase II Clinical Trials by Multiple Myeloma Patients (N=228)

		Treated F ng/m²/dos	
System Organ Class	All Events n (%)	Grade 3 Events n (%)	Grade 4 Events n (%)
Blood and lymphatic system disorders			
Thrombocytopenia	97 (43)	61 (27)	7 (3)
Anemia NOS or anemia NOS aggravated, hemoglobin decreased, red blood call count decreased!	74 (32)	21 (9)	Ū
	14(52)	21 (9)	0
Neutropenia or neutropenia aygravated	54 (24)	29 (13)	6 (3)
Eye disorders			
Vision blurred	25 (11)	1 (<1)	0
Gastrointestinal disorders	s		
Nausea or nausea			
aggravated	145 (64)	15 (7)	0
Diarrhea NOS or loose stools	s 125 (65)	16 (7)	2 (1)
Constipation or			
constipation aggravated	99 (43)	5 (2)	0
Vomiting NOS	82 (36)	16 (7)	1 (<1)
Abdominal pain NOS, abdominal pain upper or abdominal discomfort.	45 (20)	5 (2)	n
		- 1-1	
Dyspepsia	30 (13)	0	0

General disorders and administration site conditions

Astrienia (fatigue, weakness, malaise, fatigue aggravated, lethargy). 149 (65) 42 (18) 1 (<1)

	VELCADE Treated Patients at 1.3 mg/m²/dose (N=228)			
ISS	All Events	Grade 3	Grade 4	

istem Organ Class	All Events n (%)	Grade 3 Events n (%)	Events	

General disorders and

SI

administration site conditions cont'd

Pvrexia	82 (36)	9 (4)	-O	
	The fields	32111		
Edema peripheral, edema lower limb, peripheral swelling ⁴	48 (21)	2 (1)	a	
Rigors	27 (12)	1 (<1)	Ő	
Pain NOS	22 (10)	3 (1)	a	

Infections and infestations

Upper respiratory tract infection NOS	41 (18)	0	0
Hērpes zoster	26 (11)	2 (1)	a.
Pneumonia NDS	23 (10)	12 (5)	0
Metabolism and nutrition disorders			
Anorexia, appetite decreased NOS	99 (43)	6 (3)	0
Dehydration	42 (18)	15(7)	a
Weight decreased, failure to thrive	26 (13)	2 (1)	0
Musculoskeletal and connective tissue disorders			
Arthralgia, joint stiffness	63 (28)	11 (5)	0
Pain in the limb	59 (26)	16 (7)	0
Muscle cramps, muscle spasms, muscle stiffness, myalgla	60 (26)	8 (4)	0
Bone pain, bone pain aggravated	39 (17)	11 (5)	0
Back pain	31 (14)	9 (4)	0
Nervous system disorder Peripheral neuropathy NOS peripheral neuropathy			
aggravated, periphetal sensory neuropathy	84 (37)	31 (14)	0
Headache NOS	63 (28)	5 (4)	σ
Dizzīness (exc), vertigo)	48 (21)	3 (1)	σ
Paresthesia, burning sensation NOS	82 (14)	5 (2)	Ø
Dysgeusia	29 (13)	1 (<1)	0
Hyppesthesia	26 (11)	1 (<1)	0
Psychiatric disorders			
Insomnia	62 (27)	:3 (1)	0
Anxiety NEC	32 (14)	0	0

VELCADE Treated Patients at 1.3 mg/m²/dose (N=228)

	1.3 mg/m²/dose (N=		
System Organ Class	All Events n (%)	Grade 3 Events n (%)	Grade 4 Events n (%)
Respiratory, thoracic ar mediastinal disorders	nd		
Dyspnea NOS,			
dyspnea exertional,	00 (00)	0.70	
dyspnea exacerhated	66 (29)	8 (4)	1 (<1)
Cough	39 (17)	1 (<1)	0
Epistaxis	23 (10)	1 (<1)	0
Skin and subcutaneous tissue disorders Rash NOS, rash pruritic, ra erythernatous, rash genera rash macular, rash papular erythema, urticaria NOS	ash alized, r	1 (<1)	Ũ
Pruritus NOS, pruritus	28 (12)	0	0

Orthostatic hypotension,		
hypotension NOS,		
postural hypotension	27 (12)	8 (4)

 Preferred terms inapped to Bood and Lymphatic System Disorders System Organ Class (SOC) or Investigations SOC
 Preferred terms mapped to General Disorders and Administration Site

Preferred terms mapped to General Disordius and Administration Ste-Contritions SOC or Muscule/keletal and Connective Tesue Disordera SOC Preferred terms mapped to investigations SOC or Metationsm and Nutrition Disorders SOC

0

Serious Adverse Events from Other Clinical Studies

(hematological malignancy and solid tumors) In approximately 580 patients, the following serious adverse events (not described above) were reported, considered at least possibly related to study medication, in at least one patient treated with VELCADE administered as monotherapy or in combination with other chemotherapeutics. These studies were conducted in patients with hematological malignancies and in solid tumors.

Blood and lymphatic system disorders: Disseminated Intravascular coagulation

Cardiac disorders: Atrial fibrillation aggravated, atrial flutter, cardiac amyloidosis, cardiac arrest, congestive heart failure, myocardial ischemia, myocardial infanction, peripheral effusion, pulmonary edema, ventricular tachycardia

One case of torsades de pointes (not described above) has been reported in a patient receiving VELCADE; causality has not been established.

Gastrointestinal disorders: Ascites, dysphagia, fecal impaction, gastritis hemorrhagic, gastrointestinal hemorrhage, hematemesis, ileus paralytic, large intestinal obstruction, paralytic intestinal obstruction, small intestinal dostruction, large intestinal perforation, stomatitis, melena, pancreatitis acute

Hepatobiliary: Hyperbilirubinemia, portal vein thrombosis Immune system disorders: Anaphylactic reaction, drug hypersensitivity, immune complex mediated typersensitivity, acute renal failure (proliferative glomerulonephropathy), diffuse polyarthritis and cash

Infections and infestations: Bacteremia

Injury, poisoning and procedural complications: Skeletal fracture, subdural hematoma

Metabolism and nutrition disorders: Hypocalcemia, hyperuricemia, hypokalemia, hypernatremia, hyponatremia, tumor lysis syndrome

Nervous system: Ataxia, coma. dizziness. dysarthria. dysautonomia. cranial palsy. grand mai convulsion. hemorrhagic stroke, motor dysfunction, spinal cord compression, transient ischemic attack

Psychiatric: Agitation, confusion, psychotic disorder, sulcidal ideation

Renal and urinary: Calculus renal, bliateral hydronephrosis, bladder spasm, hematuria urinary incontinence, urinary retention, renal failure - acute and chronic, glomerular nephritis proliferative

Respiratory, thoracic and mediastinal: Acute respiratory distress syndrome, atelectasis, chronic obstructive airways disease exacerbated, dysphagia, dyspnea, dyspnea exertional, epistaxis, hemoptysis, hypoxia, lung infiltration, pieural effusion, pneumonitis, respiratory distress, respiratory failure.

Vascular: Cerebrovascular accident, deep venous thrombosis, peripheral embolism, pulmonary embolism

Abnormal Hematologic and Clinical Chemistry Findings

Hernatological abnormalities are expected in patients with advanced multiple myeloma. With bortezomib, cyclical thrombocytopenia was seen, with a general progressive decrease in platelet count during the bortezomib dosing period (Days 1 to 11) and a return to baseline in platelet count during the rest period (Days 12 to 21) in each treatment cycle. A trend towards an increase in hemoglobin and absolute neutrophil count across treatment cycles was noted especially with an improvement in the underlying disease. A trend towards a decrease in the absolute lymphocyte count was noted across the 8 treatment cycles; however, no trend was noted by cycle. Effects on electrolytes and calcium (hyperand hypokalemia, hyper- and hyponatremia, hyper- and hypocalcemia) and hypophosphatemia. hypochloremia and hypomagnesemia were noted.

Post-Market Adverse Drug Reactions

The following adverse events have been reported from post-marketing experience:

- central neurotoxicity/psychiatric events including seizures, mental status changes, encephalopathy, acute psychosis, bilateral hearing loss, dysautonomia
- cardiovascular and pulmonary events; tachycardia, heart failure, cardiac tamponade, pericarditis, pulmonary hypertension, cardiac and cardiopulmonary arrest.
 complete heart block, pneumonitis, respiratory failure, pulmonary alveolar hemorrhage, pleural effusion, acute pulmonary edema, cardiogenic shock
- serious bleeding events, subarachnoid hemorrhage, intracerebral hemorrhage, disseminated intravascular coagulation, ischemic stroke
- hypersensitivity events including immune complex type diseases
- tumor lysis syndrome
- amyloidosis
- nepatic abnormalities including increased transaminases, alkaline phosphatase, gamma-glutamyl transferase, hepatocellular damage, hepatitis... pancrealitis
- rénal abnormalities including acute renal failure, nephrotic syndrome, renal tubular acidosis
- · sepsis and seplic shock
- gastrointestinal events including ischemic collits and paralytic ileus
- hyper- and hypocalcemia, hyper- and hypokalemia, severe hyponatremia, inappropriate ADH secretion

DRUG INTERACTIONS

Drug-Drug Interactions

No formal drug interaction studies have been conducted, with bortezomib.

Bortezomib is a substrate for cytochrome P450 (CYP) 3A4, 2D6, 2C19, 2C9, and TA2 in human liver microsomes and a weak inhibitor of CYP isozymes TA2, 2C9, 2D6 and 3A4 (IC_{uk} \gtrsim 30 µM or 11 5 µg/mL) and CYP2C19 (IC_{uk} \approx 18 µM or 8.9 µg/mL).

The effect of concomitant medicinal products that are potent CYP inhibitors and inducers on the

pharmacokinetics of bortezomib is unknown at this time. With bortezomib's extensive metabolism, caution must be used in the co-administration with agents that are known to be potent inducers and inhibitors of the CYP3A4 and 2C19 isoforms.

During clinical trials, hypoglycernia and hyperglycernia were reported in diabetic patients receiving oral hypoglycernics. Patients on oral anticlabelic agents receiving VELCADE treatment may require close monitoring of their blood glucose levels and adjustment of the dose of their antidiabetic medication.

Drug-Food Interactions

Interactions with food have not been established.

Drug-Herb Interactions

Interactions with herbal products have not been established.

Drug-Laboratory Interactions

interactions with results of laboratory tests have not been established

Drug-Lifestyle Interactions

VELCADE may be associated with fatigue, dizziness, syncope, orthostatic/postural hypotension or blurred vision. Therefore, patients are advised to be cautious, when operating machinery, or when driving.

NOC/c DOSAGE AND ADMINISTRATION

Dosing Considerations

Treatment must be initiated and administered under the supervision of a healthcare professional qualified and experienced in the use of antheoplastic agents.

VELCADE (bortezomib) for Injection has not been formally studied in patients with impaired renal function. Patients with compromised renal function should be monitored carefully, especially if creatinine clearance is ≤30.

mL/minute. (See WARNINGS AND PRECAUTIONS and ADVERSE REACTIONS.)

VELCADE has not been studied in patients with impaired hepatic function. Patients with impaired liver function should be treated with extreme caution and a dose reduction should be considered. (See WARNINGS AND PRECAUTIONS.)

There is no evidence to suggest that dose adjustments are necessary in the elderly patients. (See **ADVERSE REACTIONS**.)

The safety and effectiveness of VELCADE in children and adolescents have not been established.

Recommended Dose and Dosage Adjustment

The recommended starting dose of borlezomib is 1.3 mg/m² body surface area administered as a bolus intravenous injection twice weekly for two weeks (Days 1, 4, 8, and 11) followed by a 10-day rest period (Days 12-21). This 3-week period is considered a treatment cycle. At least 72 hours should elapse between consecutive doses of VELCADE.

For tolerability reasons, dose reduction to 1.0 mg/m² has been found effective, VELCADE therapy should be withheld at the onset of any Grade 3 non-hematological or any Grade 4 hematological toxicities, excluding

neuropathy as discussed below (see WARNINGS AND PRECAUTIONS). Once the symptoms of the toxicity have resolved, VELCADE treatment may be re-initiated at a 25% reduced dose (1.3 mg/m² reduced to 1.0 mg/m²: 1.0 mg/m² reduced to 0.7 mg/m² (I foxicity is not resolved or if it recurs at the lowest dose, discontinuation of VELCADE must be considered unless the benefit of

treatment clearly outweighs the risk. In a supportive study in which the majority of patients were not refractory and had received less than 2 prior lines of therapy, a dose of 1.0 mg/m² was investigated (see **Product Monograph PART II, CLINICAL TRIALS**)

It is recommended that patients with a confirmed complete response receive 2 additional cycles of VELCADE beyond a confirmation. It is also recommended that responding patients who do not achieve a complete remission receive a total of 8 cycles of VELCADE therapy Currently there are limited data concerning retreatment with VELCADE.

Patients who experience VELCADE related neuropathic pain and/or peripheral sensory neuropathy are to be managed as presented in Table 3. Patients with preexisting severe neuropathy may be treated with VELCADE only after careful risk/benefit assessment.

Table 3: Recommended Dose Modification for VELCADE Related Neuropathic Pain and/or Peripheral Sensory Neuropathy based on Experience from Phase II Clinical Trials in Multiple Myeloma Patients

Severity of Peripheral Neuropathy Signs and Symptoms	Modification of Dose and Regimen		
Grade 1 (paresthesia and/or loss of reflexes) without pain or loss of function	No:action		
Grade 1 with pain or Grade 2 (Interfering with function but not with activities of daily living)	Reduce VELCADE to 1.0 mg/m²		
Grade 2 with pain or Grade 3 (interfering with activities of daily living)	Withhold VELCADE treatment until symptoms of toxicity resolved. When toxicity resolves, re-initiate VELCADE treatment and reduce dose to 0.7 mg/m and change treatment schedule to once per week.		
Grade 4 (permanent sensory loss that interferes with function)	Discontinue VELCADE		
NCI Common Toxicily Criteria			

Missed Dose

A minimum of 72 hours is required between doses. In a day 1, 4, 8 and 11 dose schedule, if day 4, 8 or 11 dose is missed, that dose is not made up.

Administration

The reconstituted solution is administered as a 3-5 second bolus intravenous injection through a peripheral or central intravenous catheter followed by a flush with 0.9%. Sodium Chloride Injection, USP.

VELCADE is a cytotoxic agent. Caution should be used during handling and preparation. Proper aseptic technique should be used since no preservative its present. Use of gloves and other protective cithing to prevent skin contact is recommended. In clinical trials, local skin irritation was reported in 5% of patients, but extravasation of VELCADE was not associated with tissue damage.

Reconstitution:

Prior to use, the contents of each vial must be reconstituted with 3,5 mL of 0,9% Sodium Chloride Injection, USP. The reconstituted product should be a clear and colcurless solution

Parenteral drug products should be inspected visually for particulate matter and discolouration prior to administration whenever solution and container permit. If any discolouration or particulate matter is observed, the reconstituted product should not be used

Vial Size	Volume of Diluent to be Added to Vial	Approximate Available Volume	Nominal Concentration per mL
10 mL	3.5 mL 0.9% Sodjum Chloride Injection, USP	3.5 mL	1 mg/mL

Stability:

VELCADE contains no antimicrobral preservative. When reconstituted as directed, VELCADE may be stored at 25°C. Reconstituted VELCADE should be administered within eight hours of preparation. The reconstituted material may be stored in the original vial and/or the syringe prior to administration. The product may be stored for up to three hours in a syringe; however, total storage time for the reconstituted material must not exceed eight hours when exposed to normal indoor lighting.

OVERDOSAGE

Cardiovascular safety pharmacology studies in monkeys show that a single IV dose of >3 mg/m² is lethal in monkeys and is associated with altered temperature control, decreases in blood pressure, increases in heart rate and ultimately terminal hypotension. (See Product Monograph PART II, DETAILED PHARMACOLOGY.)

No cases of overdosage with VELCADE (bortezomib) for Injection were reported during clinical trials, Single doses of up to 2.0 mg/m per week have been administered in adults, in the event of overdosage, pattent's vital signs should be monitored and appropriate supportive care given to maintain body temperature and blood pressure. (See WARNINGS AND PRECAUTIONS and DOSAGE AND ADMINISTRATION.)

There is no known specific antidote for VELCADE overdosage

NOC/c ACTION AND CLINICAL PHARMACOLOGY

Mechanism of Action

Bortezomb is a reversible inhibitor of the chymotrypsinlike activity of the 26S proteasome in mammalian cells. The 26S proteasome is a large protein complex that degrades ubiquilinated proteins. The ubiquitin-proteasome pathway plays an essential role in regulating the intracellular concentration of specific proteins, thereby maintaining homeostasis within cells. Inhibition of the 26S proteasome prevents this targeted proteolysis which can affect multiple signaling cascades within the cell. This disruption of normal homeostatic mechanisms can lead to cell death.

Pharmacodynamics

Bortezomib is a selective, reversible proteasome inhibitor and experiments have demonstrated that bortezomib is cylotoxic to a variety of cancer cell types. Bortezomib causes a reduction of fumor growth *In vivo* in many preclinical tumor models, including multiple myeloma.

Pharmacokinetics

The kinetic profile of bortezomib has not been extensively characterized, After a single IV dose of 1,45 to 2.0 mg/m⁻, bortezomib is rapidly and extensively distributed with an estimated distribution half-life of less than 30 minutes followed by a longer elimination phase with a half-life ranging from 9 to 15 hours. There is a wide inter-Individual variability in plasma concentration with a median Cos of 509 ng/mL (range 109-1300 ng/mL) in seven patients following a 1.3 mg/m² single dose. Following multiple doses of portezomib, there was doubling of ALC associated with a decrease in clearance. approximately 50% between dose 1 and 3 of the first. cycle, and an increased terminal elimination half-life from 9 to 17 hours. These results were obtained in patients with solid tumors as combination therapy in a small study (n=22, 5 at 1 3 mg/m²), nevertheless, similar findings have been observed in preclinical studies after multiple dosing. (See Product Monograph PART II, DETAILED PHARMACOLOGY, Non-Clinical Pharmacokinetics)

Distribution:

The distribution volume of bortezomib as a single agent was not assessed at the recommended dose. In patients with multiple myeloma. *In vitro* bortezomib binding to human plasma protein averaged 83% over a concentration range of 10 to 1000 ng/mL.

Metabolism:

Bortezomib is primarily metabolized via cytochrome P450mediated deboronation to metabolites that subsequently are flydroxylated. In vitro studies indicate that CYP3A4 and 2C19 are quantitatively the major isoforms with CYP1A2, 2C9 and 2D6 having a minor contribution to the overall metabolism of bortezomib. Evaluated deboronatedbortezomb metabolites are inactive as 26S proteasome inhibitors. Pooled plasma data from 8 patients at 10 min and 30 min after dosing indicate that the plasma levels of metabolites are low compared to the parent orug.

Elimination:

The pathway of elimination of boriezomb has not been obaracterized in humans. The predominant route of elimination is billary excretion in the rat whereas in the monkey, renal elimination is higher than billiary/fecal elimination

Special Populations and Conditions Gender and Race, Pediatrics, Geriatrics, Hepatic Insufficiency and Renal Insufficiency: There are no data on effects of bortezomith on the pharmacokinetics in these special populations and conditions.

STORAGE AND STABILITY

Unopened vials may be stored between 15 and 30 $^{\rm o}$ C Retain in original package to protect from light.

Single-use vials. Discard unused portion.

The product may be stored for up to three hours in a syringe, however, total storage time for the reconstituteo material must not exceed eight hours when exposed to normal indoor lighting.

SPECIAL HANDLING INSTRUCTIONS

VELCADE (bortezomib) for Injection is a cytotoxic agent Caution should be used during handling and preparation. Proper aseptic technique should be used since no preservative is present. Use of gloves and other protective clothing to prevent skin contact is recommended.

DOSAGE FORMS, COMPOSITION AND PACKAGING

VELCADE (bortezomib) for Injection is supplied in individually cartoned 10 mL vials containing 3.5 mg of bortezomic as a mannitol boronic ester, as a white to offwhite cake or powder.

Product Monograph available upon request.



Torento, Ontario M3C 1L9 NO U.S. PATENT RIGHTS ARE GRANTED Last revised: January 2005 *Trademark of Millennium Pharmaceuticals. Inc. all trademark rights used under license. VLAoSu2sae

MM MILLENNIUM



PRESCRIBING INFORMATION

*PLAVIX clopidogrel bisulfate tablets (equivalent to clopidogrel 75 mg) **THERAPEUTIC CLASSIFICATION** Platelet Aggregation Inhibitor **CLINICAL PHARMACOLOGY**

CURE:

The CURE study included 12.562 patients with an acute coronary syndrome, defined as unstable angina or non Q-wave myocardial infarction without significant ST-segment elevation and presenting within 24 hours of onset of the most recent episode of chest pain or symptoms consistent with ischemia.

Patients were required to have either ECG changes compatible with new ischemia (without significant ST-segment elevation) or elevated cardiac enzymes or Troponin I or T to at least twice the upper limit on normal. Patients with contraindication to antithrombotic or antiplatelet therapy, at high risk for bleeding, severe heart failure, on oral anticoagulants, and those with recent revascularization or those having received IV glycoprotein IIb/IIa inhibitors in the previous 3 days were excluded. During the trial, patients were allowed to receive other standard cardiovascular therapies such as heparin, glycoprotein IIb/IIa inhibitors, lipid-lowering drugs, calcium channel blockers, nitrates, beta blockers, ACE-inhibitors, percutaneous coronary intervention (with or without stent) or CABG, as needed.

Patients were randomized to PLAVIX (300 mg loading dose followed by 75 mg/day) or placebo, in addition to ASA (75–325 mg once daily; median 150 mg, mean 160 mg). Patients were treated for 3 to 12 months (median 10.8 months; mean 9 months; 4,806 patients were followed for entire 12 months). The baseline characteristics, medical history, electrocardiographic changes, and drug therapy were similar for both treatment groups.

The number of patients experiencing the primary outcome, a composite of cardiovascular (CV) death, non-fatal myocardial infarction (MI) and stroke was 582 (9.30%) in the PLAVIX-treated group and 719 (11.41%) in the placebo-treated group; an absolute risk reduction of 2.11%, and a relative risk reduction of 2.0% (p= 0.00009) for the PLAVIX-treated group (see Table 1).

The number of patients experiencing the co-primary outcome (CV death, non-fatal MI, stroke or refractory ischemia) was 1,035 (16.54%) in the PLAVIX-treated group and 1,187 (18.83%) in the placebo-treated group; an absolute risk reduction of 2.29% and a relative risk reduction of 14% (p=0.0005) for the PLAVIX-treated group. Events for each component of the composite outcome (CV death, non-fatal myocardial infarction, stroke, refractory ischemia) occurred less frequently with PLAVIX than in the placebo group but the differences did not reach statistical significance except for non-fatal MI. The results are summarized in Table 1.

Table 1: Incidence of the Main Study Outcomes in the CURE Study

Outcome	PLAVIX+ASA* (N=6259)	(N=6303)	Absolute Risk Reduction %	Relative Risk (95% CI)
Primary outcome (Cardiovascular death, non-fatal MI, Stroke)	582 (9.30%)	719 (11.41%)	2.11%	0.80 (0.72, 0.90) p=0.00009
Co-primary outcome (Cardiovascular de non-fatal MI, Stro) Refractory Ischem	ke,	1187 (18.83%)	2.29%	0.86 (0.79, 0.94) p=0.00052
All Individual Outco	me Events:1			
CV death	318 (5.08%)	345 (5.47%)	0.39%	0.93 (0.79, 1.08)
Non-fatal MI**	324 (5.18%)	419 (6.65%)	1.47%	0.77 (0.67, 0.89)
Q-wave	116 (1.9%)	193 (3.1%)	1.20%	0.60 (0.48, 0.76)
Non-Q-wave	216 (3.5%)	242 (3.8%)	0.30%	0.89 (0.74, 1.07)
Stroke	75 (1.20%)	87 (1.38%)	0.18%	0.86 (0.63, 1.18)
Refractory ischemia	ai 544 (8.69%)	587 (9.31%)	0.62%	0.93 (0.82, 1.04)
During initial hospitalization	85 (1.4%)	126 (2.0%)	0.60%	0.68 (0.52, 0.90)
After discharge	459 (7.6%)	461 (7.6%)	0%	0.99 (0.87, 1.13)

*Other standard therapies were used as appropriate. All patients received acetylsalicylic acid (ASA) 75-325 mg daily (mean = 160 m

received acetylsalicylic acid (ASA) 75–325 mg daily (mean = 160 mg). *Some patients had both a Q-wave and a non-Q-wave MI. †The individual components do not represent a breakdown of the

primary and co-primary outcomes, but rather the total number of subjects experiencing an event during the course of the study. Donly the first ischemic event was counted for each patient. CV death: excludes clear non-CV deaths;

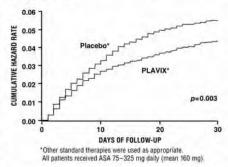
MI: two of three usual criteria (chest pain, ECG or enzyme/cardiac marker changes):

Stroke: neurological deficit ≥24 hours (CT/MRI encouraged).

Refractory ischemia (in-hospital): recurrent chest pain lasting more than 5 minutes with new ischemic ECG changes while patient on optimal medical therapy and leading to additional interventions ranging from thrombolytic therapy to coronary revascularization. *Refractory ischemia* (after discharge): rehospitalization lasting at least 24 hours for unstable angina with ischemic ECG changes.

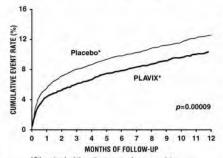
The event curves for CV death, non-fatal MI and stroke separated within the first 24 hours after initiation of therapy (Figure 1) and continued to diverge throughout the study follow-up (up to 12 months) (Figure 2). The rate of the first primary outcome was significantly lower in the clopidogrel group both within the first 30 days after randomization (relative risk, 0.79; 95 percent confidence interval, 0.67 to 0.92) and between 30 days and the end of the study (relative risk, 0.82; 95 percent confidence interval, 0.87; 0.56 percent confidence interval, 0.78 to 0.95).

Figure 1: Cumulative Hazard Rates for First Primary Outcome (death from cardiovascular causes, non-fatal myocardial infarction or stroke) During the First 30 Days After Randomization in the CURE Study



No. AT RISK				
Placebo	6303	6108	5998	5957
Clopidogrel	6259	6103	6035	5984

Figure 2: Cardiovascular Death, Myocardial Infarction or Stroke During 12 Months Follow-up in the CURE Study



*Other standard therapies were used as appropriate. All patients received ASA 75–325 mg daily (mean 160 mg).

No. AT RISK					
Placebo	6303	5780	4664	3600	2388
Clopidogrel	6259	5866	4779	3644	2418

The risk reduction of the secondary prospectively chosen outcomes (in-hospital severe ischemia without urgent intervention, need for revascularization and heart failure) were lower in the PLAVIX group than in the placebo group and the differences observed were statistically significant.

Table 2: Secondary In-Hospital Outcomes in the CURE Study

-	PLAVIX+ASA* (N=6259)	Placebo+ASA (N=6303)	* Absolute Risk Reduction %	Relative Risk (95% CI)
Severe ischemia	176 (2.81%)	237 (3.76%)	1.0%	0.74 (0.61, 0.90)
Revascularization procedure	1302 (20.8%)	1431 (22.7%)	1.9%	0.92 (0.69, 0.98)
Heart failure	229 (3.7%)	280 (4.4%)	0.7%	0.82 (0.69, 0.98)

Severe ischemia: chest pain lasting more than 5 minutes with new ischemic ECG changes while patient on optimal medical therapy and leading to additional interventions ranging from thromobytic therapy to coronary revascularization but no urgent intervention performed. "Other standard therapies were used as appropriate. All patients received

Other standard therapies were used as appropriate. All patients receive ASA 75-325 mg daily (mean 160 mg; median 150 mg).

In general, the results obtained in populations with different characteristics, including patients with low to high risk and on other acute and long-term cardiovascular therapies, were consistent with the results of the primary analyses irrespective of other treatments or interventions.

INDICATIONS AND CLINICAL USE MI, Stroke or Established Peripheral Arterial Disease

PLAVIX (clopidogrel bisulfate) is indicated for the secondary prevention of atherothrombotic events (myocardial infarction, stroke and vascular death) in patients with atherosclerosis documented by stroke, myocardial infarction, or established peripheral arterial disease.

Acute Coronary Syndrome

PLAVIX, in combination with ASA, is indicated for the early and long-term secondary prevention of atherothrombotic events (myocardial infarction, ischemic stroke, cardiovascular death and/or refractory ischemia) in patients with acute coronary syndromes without ST-segment elevation (i.e., unstable angina or non-O-wave myocardial infarction). These benefits of PLAVIX have been shown only when these patients were concornitantly treated with ASA in addition to other standard therapies. These benefits were also seen in patients who were managed medically and those who were managed with percutaneous coronary intervention (with or without stent) or CABG (coronary artery bypass graft).

CONTRAINDICATIONS

· Hypersensitivity to the drug substance or any component of the product.

Active bleeding such as peptic ulcer and intracranial hernorrhage

Significant liver impairment or cholestatic jaundice.

WARNINGS

Active GI Lesions: PLAVIX (clopidogrel bisulfate) prolongs bleeding time. Atthough PLAVIX has shown a lower incidence of gastrointestinal bleeding compared to ASA in a large controlled clinical trial (CAPRIE). PLAVIX should not be used in patients who have lesions with a propensity to bleed. In CURE, the incidence of major GI bleeding was 1.3% versus 0.7% (PLAVIX + ASA versus placebo + ASA, respectively). In patients taking PLAVIX + ASA versus placebo + ASA, respectively). In patients taking PLAVIX, drugs that might induce GI lesions should be used with caution. Anticoagulant Drugs: In view of the possible increased risk of bleeding, anticoagulant drugs should be used with caution as tolerance and safety of simultaneous administration with clopidogrel has not been established (See PRECAUTIONS – Drug interactions). Risk factors should be assessed for individual patients before using clopidogrel.

Because of the increased risk of bleeding, the concomitant administration of warfarin with clopidogrel should be undertaken with caution.

Thrombolic Thrombocytopenic Purpura (TTP): Thrombolic thrombocytopenic purpura (TTP) has been reported rarely following the use of PLAVIX, sometimes after a short exposure (<2 weeks). TTP is a serious condition requiring prompt treatment with plasmapheresis. It is characterized by thrombocytopenia, microangiopathic hemolytic anemia (schistocytes [fragmented RBCs] seen on peripheral smear), neurological findings, renal dystunction, and fever. TTP was not seen during clinical trials which included over 17,500 clopidogrel-treated patients. The incidence of reported TTP in worldwide postmarketing experience has been about four reported cases per million patient-years. The background rate of TTP in the general population is thought to be about four cases per million person-years.

Pregnancy: There are no adequate and well-controlled studies in pregnant women. Reproduction studies have been performed in rats at doses up to 500 mg/kg per day and in rabbits at doses up to 300 mg/kg per day and have revealed no evidence of impaired fertility or harm to the fetus due to clopidogrel. Because animal reproduction studies are not always predictive of a human response, PLAVIX should be used during pregnancy only if the potential benefits outweigh the potential risks to the fetus.

Nursing Mothers: Studies in rats have shown that clopidogrel and/or its metabolites are excreted in milk. Therefore, clopidogrel should not be used by lactating women.

Pediatric Use: Safety and effectiveness in subjects below the age of 18 have not been established.

PRECAUTIONS

General: As with other antiplatelet agents, when considering prescribing PLAVIX (clopidogrel bisulfate), physicians should inquire whether the patient has a history of bleeding. Clopidogrel should be used with caution in patients who may be at risk of increased bleeding from recent trauma, surgery or other pathological condition(s). If a patient is to undergo elective surgery, consideration should be given to discontinue PLAVIX 5 to 7 days prior to surgery to allow for the reversal of the effect.

Platelet transfusion may be used to reverse the pharmacological effects of PLAVIX when quick reversal is required.

Use in Patients with Renal Impairment: Therapeutic experience with clopidogrel is limited in patients with severe and moderate renal impairment. Therefore PLAVIX should be used with caution in these patients. Use in Patients with Hepatic Impairment: Experience is limited in patients with moderate hepatic impairment who may have bleeding diatheses. As with any patient exhibiting hepatic impairment, liver function should be carefully monitored and PLAVIX should be used with caution.

In the CAPRIE study, there were 344 hepatically impaired patients (Alkaline phosphatase >300 U/L, or ALT>120 U/L, or AST>75 U/L) and 168 received clopidogrel for a mean duration of 18 months. The adverse events were more common in this population, compared to the rest of the CAPRIE population, and more common in the clopidogrel (N=168) than in the ASA (N=176) group (any bleeding disorders, N=17 vs N=14; any rash, N=11 vs N=6; diarrhea, N=8 vs N=3, respectively).

Table 3: Drug Interactions

Agents	Observed Interactions
ASA	ASA (2 X 500 mg once) did not modify the clopidogrel-mediated inhibition of ADP-induced platelet aggregation, but clopidogrel potentiated the effect of ASA on collagen-induced platelet aggregation. PLAVIX 75 mg and ASA (75–325 mg) have been administered together for up to one year.

Agents	Observed Interactions
NSAIDS	The short-term concomitant administration of PLAVIX and naproxen increased occult gastrointestinal blood loss, in a clinical study conducted in healthy volunteers. Consequently, there is a potential increased risk of gastrointestinal bleeding (See WARNINGS).
Heparin	Clopidogrel at steady state did not modify the effect of heparin on coagulation in a clinical study conducted in healthy volunteers. Coadministration of heparin had no effect on platelet aggregation inhibition induced by PLAVIX.
Warfarin	Because of the increased risk of bleeding the concomitant administration of warfarin with clopidogrel should be undertaken with caution (See WARNINGS).
Digoxin, Theophylline, Antacids	There was no modification of the pharmacokinetics of digoxin or theophylline with the coadministration of PLAVIX at steady state. Antacids did not modify the extent of PLAVIX absorption.
Other	No clinically significant pharmacodynamic interactions were observed when clopidogrel was coadministered in clinical studies to investigate drug interaction with atenolol, nifedipine, or both atenolol and nifedipine. The pharmacodynamic activity of PLAVIX was slightly enhanced by the coadministration of phenobarbital; however, this was not considered to be clinically significant. Pharmacodynamic activity of PLAVIX was not changed with the coadministration of cimetifine. Pharmacodynamic activity of PLAVIX was not significantly influenced by the coadministration of estrogen.

Clinically significant adverse interactions were not detected in the CAPRIE and/or CURE studies where patients received a variety of concornitant medications including ASA, dluretics, beta-blocking agents, angiotensin converting enzyme (ACE) inhibitors, calcium channel blockers lipid-lowening agents, coronary vasodilators, antidiabetic agents (including insulin), antiepileptic agents, hormone replacement therapy, unfractionated and/or LMW heparin, and glycoprotein lib/Illa inhibitors. A review of the clinical trial data indicates that there is no evidence of an action between PLAVIX and atorvastatin. In CAPRIE, patients on HMG CoA reductase inhibitors and clopidogrel experienced a higher incidence of bleeding events (primarily epistaxis). Patients on HMG CoA reductase inhibitors and ASA experienced a higher incidence of intracranial hemorrhage. There is no known pathophysiological or pharmacological explanation for these observations

At high concentrations in vitro, clopidogrel inhibits isoenzyme CYP 2C9 of the cytochrome P450 system. Accordingly, PLAVIX may interfere with the metabolism of drugs such as phenytoin, tamoxifen, tolbutamide, warfarin, torsemide, fluvastatin, and many non-steroidal anti-inflammatory agents. There are no data with which to predict the magnitude of these interactions. Caution should be used when any of these drugs is coadministered with PLAVIX.

Laboratory Test Interactions: None known.

ADVERSE REACTIONS

PLAVIX (clopidogrel bisultate) has been evaluated for safety in more than 17,500 patients, including over 9,000 patients treated for 1 year or more. CAPRIE

PLAVIX was well tolerated compared to ASA in CAPRIE. With few exceptions, the overall tolerability of PLAVIX was similar regardless of age, sex and race. However, in women there was a slightly higher incidence of bleeding disorders in the clopidogrel group (11.36 % vs 9.88%).

Clinically Important Adverse Events The clinically important adverse events observed in CAPRIE were the following: Neutropenia and thrombocytopenia: Although these events were

observed, PLAVIX was not associated with an increase in the incidence of neutropenia or thrombocytopenia

Granulocytopenia: Granulocytopenia (<1,200/mm³) occurred in 8 patients taking PLAVIX and 14 patients taking ASA. Among those, severe granulocytopenia (<450/mm³) was observed in 4 patients (0.04%) that received PLAVIX and 2 patients (0.02%) that received ASA. Two of the 9,599 patients who received PLAVIX had neutrophil counts of zero. None of the 9,586 patients who received ASA had neutrophil counts of zero. Although the risk of myelotoxicity with clopidogrel appears to be quite low, this possibility should be considered when a patient receiving clopidogrel demonstrates fever or other signs of infection

One case of aplastic anemia occurred on clopidogrel treatment. Bleeding and clotting disorders: One case of Henoch-Schonlein purpura (acute visceral symptoms: vomiting, diarrhea, abdominal distension, hematuria, renal colic) was reported in a patient taking PLAVIX. The patient recovered without sequelae within one month Rare cases of platelet count <30,000/mm^a have been reported.

Skin disorders: There was no notable difference between treatment groups in the incidence of bullous eruptions (0.23% PLAVIX vs 0.16% ASA). One case of a severe bullous eruption was reported in a patient taking PLAVIX.

Hepatic and biliary disorders: The overall incidence of hepatic and biliary disorders was similar in patients treated with clopidogrel (3.5%) compared to ASA (3.4%). The most frequent events were increased liver enzymes and bilirubinemia.

Table 4: Patients Discontinued Because of Adverse Experiences in CAPRIE (Number and Percentage of Patients)

	Study drug permanently discontinued		
Adverse Experience	PLAVIX	ASA	
Rash	86 (0.90%)	39 (0.41%)*	
Diarrhea	40 (0.42%)	26 (0.27%)	
Indigestion/nausea/vomiting	182 (1.90%)	231 (2.41%)*	
Any bleeding disorder	115 (1.20%)	131 (1.37%)	
Intracranial hemorrhage	20 (0.21%)	32 (0.33%)	
Gastrointestinal hemorrhage	50 (0.52%)	89 (0.93%)*	
Abnormal liver function	22 (0.23%)	28 (0.29%)	

Statistically significant, p<0.05

summary of the clinically relevant adverse effects observed in CAPRIE are presented in the table below. In CAPRIE, patients with a known intolerance to ASA were excluded from the study.

Table 5: Summary of Adverse Events - CAPRIE Trial

Adverse Event	PLAVIX % Incidence (N=9599)	ASA % Incidence (N=9586)	
Hemorrhages or bleeding disorders: – Intracranial hemorrhage	0.4	0.5	
 gastrointestinal bleeding requiring hospitalization 	2.0 0.7	2.7* 1.1	
 purpura (primarily bruising and ecchymosis) 	5.3*	3.7	
- epistaxis	2.9	2.5	
- eye bleeding	0.8	0.5	
- conjunctival*	0.3	0.2	
-with sequelae1	0.1	0.1	
Platelet disorders:			
 severe thrombocytopenia (0 ≤ x < 80,000/mm²) 	0.2	0.1	
 thrombocytopenia (0 ≤ x < 100,000/mm⁴) 	0.1	0.2	
Skin disorders:	1000		
- rash	4.2*	3.5	
- severe!	0.1	0.1	
 leading to discontinuation! 	0.5	0.2	
- pruritus	3.3*	1.6	
Gastrointestinal disorders:			
- peptic, gastric, duodenal ulcer	0.7	1.2	
- diarrhea	4.5*	3.4	
- severe†	0.2	0.1	
- leading to discontinuation	0.4	0.3	
- dyspepsia	5.2	6.1* 3.3*	
- constipation			
- stomatitis	0.2 3.4	0.1	
 nausea abdominal pain 	5.6	7.1*	
- gastritis	0.8	1.3*	
Cardiovascular and rhythm disorders:	1		
 heart and rhythm disorder 	4.3	5.0*	
- pulmonary embolism	0.4	0.2	
Other:			
- allergic reaction	0,9	1.0	
 Influenza-like symptoms 	7.5	7.0	
- fatigue	3.3	3.4	
- pain	6.4	6.3	
- headache	7.6	7.2	
- coughing	3.1	2.7	

* Statistically significant difference between treatments (p≤0.05) † Patients may be included in more than one category

CURE: The clinically important adverse events observed in CURE are discussed below: In CURE, PLAVIX was given with ASA, and was not associated with a

significant increase in life-threatening or fatal bleeds compared to placebo given with ASA; the incidences of non-life threatening major bleeding and minor bleeding were significantly larger in the PLAVIX + ASA group. The incidence of intracranial hemorrhage was 0.1% in both groups. There was an excess in major bleeds, primarily gastrointestinal and at puncture sites. In patients receiving both PLAVIX and ASA in CURE, the incidence of bleeding is described in Table 6 below

Table 6: CURE	Incidence of	Bleeding	Complications	(% Patients)	
---------------	--------------	----------	---------------	--------------	--

Event P	LAVIX+ASA* (N=6256)	Placebo+ASA* (N=6303)	p-value	
Life-threatening bleeding	2.2	1.8	0.13	
Fatal	0.2	0.2		
5 g/dL hemoglobin drop	0,9	0.9		
Regulring surgical interventio	n 0.7	0.7		
Hemorrhagic strokes	0.1	0.1		
Requiring inotropes	0.5	0.5		
Requiring transfusion (≥4 uni	ts) 1.2	1.0		
Other major bleeding	1.6	1.0	0.005	
Significantly disabling	0.4	0.3		
Intraocular bleeding with significant loss of vision	0.05	0.03		
Requiring 2-3 units of blood	1.3	0.9		
Major bleeding!	3.71	2.7§	0.001	
Minor bleeding*	5,1	2.4	< 0.001	
Total with bleeding complication	s 8.5	5.0	< 0.001	

* Other standard therapies were used as appropriate. All patients

received ASA 75-325 mg daily (mean=160 mg)

+ Life threatening and other major bleeding necessitating transfusion of ≥ 2 units of blood.

Major bleeding event rate for PLAVIX + ASA was dose-dependent on ASA: <100 mg=2.6%; 100-200 mg=3.5%; >200 mg=4.9%

§ Major bleeding event rate for placebo + ASA was dose-dependent on ASA: <100 mg=2.0%; 100-200 mg=2.3%; >200 mg=4.0% ¶Led to interruption of study medication.

The number of patients with bleeding that met the criteria for major bleeding established by the Thrombolysis in Myocardial Infarction (TIMI) trial was 68 (1.09%) in the clopidogrel group and 73 (1.16%) in the placebo group (relative risk, 0.94; ρ =0.70). The number with bleeding that met the criteria for life-threatening or severe bleeding established by the Global Utilization of Streptokinase and Tissue Plasminogen Activator for Occluded Coronary Arteries (GUSTO) trial was 78 in the clopidogrel group and 70 in the placebo group (relative risk, 1.12; p=0.48). Some patients had more than one bleeding episode.

Ninety-two percent (92%) of the patients in the CURE study received unfractionated or low molecular weight heparin, and the rate of bleeding in these patients was similar to the overall results.

There was no excess in major bleeds within seven days after coronary bypass graft surgery in patients who stopped therapy more than five days prior to surgery (event rate 4.6% PLAVIX + ASA; 5.5% placebo + ASA). In patients who remained on therapy within five days of bypass graft surgery, the event rate was 8.9% for PLAVIX + ASA, and 6.2% for placebo + ASA, which was not significantly different.

Thrombocytopenia: In CURE, the number of patients with thrombocytopenia (19 PLAVIX + ASA versus 24 placebo + ASA) or neutropenia (3 versus 3) was similar.

Gastrointestinal: In the CURE trial, the incidence of gastrointestinal events (e.g., abdominal pain, dyspepsia, gastritis and constipation) for patients receiving PLAVIX + ASA was 11.7% compared to 12.5% for those receiving placebo + ASA. The incidence of peptic, gastric or duodenal ulcers was 0.4% for PLAVIX + ASA and 0.3% for placebo + ASA. The incidence of diarrhea for patients receiving PLAVIX + ASA was 2.1% compared to 2.2% for those receiving placebo + ASA. The incidence of patients withdrawing from treatment because of gastrointestinal adverse reactions was 0.9% for PLAVIX + ASA compared with 0.8% for placebo + ASA.

Rash and other skin disorders: In the CURE trial, the incidence of rash or other skin disorders in patients receiving PLAVIX + ASA was 4.0% compared to 3.5% for those receiving placebo + ASA. In the CURE trial, the incidence of patients withdrawing because of skin and appendage disorder adverse reactions was 0.7% for PLAVIX + ASA compared with 0.3% for placebo + ASA. Post Marketing Experience: The following additional adverse reactions were reported in marketed use, however a causal relationship with clopidogrel has not been clearly established.

Skin disorders: Maculopapular or erythematous rash, urticaria, pruritus. Very rarely: angioedema, bullous eruption (erythema multiforme) Musculo-skeletal disorders: Very rarely: arthralgia, arthritis.

Collagen disorders: Very rarely: vasculitis.

Neurological disorders: Very rarely: confusion, hallucinations, taste disorders.

Gastro-intestinal disorders: Very rarely: colitis (including ulcerative or lymphocytic colitis)

Liver and billiary disorders: Very rarely: abnormal liver function test, hepatitis

Respiratory system disorders: Very rarely: bronchospasm.

Hematological disorders: Very rarely: serious cases of bleeding, mainly skin, musculo-skeletal, eye (conjuctival, ocular, retinal) and respiratory tract bleeding, epistaxis, hematuria and hemorrhage of operative wound, hematoma; cases of bleeding with fatal outcome (especially intracranial, gastrointestinal and retroperitoneal hemorrhage). Very rarely: agranulocytosis, aplastic anemia/pancytopenia, thrombotic thrombocytopenic purpura (TTP). TTP was not observed in clinical studies involving more than 11,300 patients receiving clopidogrel (including over 7,000 patients treated for one year or more)

Urinary system disorders: Very rarely: glomerulopathy, abnormal creatinine levels.

Allergic disorders: Very rarely: anaphylactoid reactions, fever. DOSAGE AND ADMINISTRATION

MI. Stroke or Established Peripheral Arterial Disease: The recommended dose of PLAVIX is 75 mg once daily long term with or without food.

Acute Coronary Syndrome: PLAVIX should be initiated with a 300 mg loading dose and continued long term at 75 mg once a day with ASA (80 mg-325 mg daily).

No dosage adjustment is necessary for elderly patients or patients with renal imnairment.

AVAILABILITY OF DOSAGE FORMS

PLAVIX (clopidogrel bisulfate) is available as pink, round, slightly biconvex, film-coated tablets engraved with "75" on one side and '1171" on the other side, available in cartons containing a blister of 28 tablets and bottles containing 500 tablets. Product Monograph available upon request.

REFERENCES: 1. Harker LA. et al. Comparative safety and tolerability of clopidogrel and aspirin. Drug Safety 1999;21(4):325-35. 2. Hankey GJ. Current oral antiplatela agents to prevent atherotirombosis. *Cerebrovasc* Dis 2001;11(Suppl 2):11–17. 3. CAPRIE Steering Committee. A randomised, blinded trial of clopidogrei versus aspirin in patients at risk of incommentation of the second secon 2001;345(7):494-502, 5. PLAVIX Product Monograph. Sanofi-Synthelabo Canada Inc., April 27, 2004.

PLAVIX® is a registered trademark of Sanofi-Synthelabo Canada Inc., used under licence. Laval, Quebec H7L 4A8.

An agreement between Bristol-Myers Squibb and sanofi-aventis for the codevelopment and marketing of irbesartan and clopidogrel, two compounds from sanofi-aventis research.



*Aranesp (darbepoetin alfa)

Erythropoiesis regulating hormone

ACTION AND CLINICAL PHARMACOLOGY

The etiology of anemia in cancer palients is multifactorial. Erythropoiettin deficiency and a blunted response of erythroid progenitor cells to endogenous erythropoietin contribute significantly towards anemia in these patients. Avanesp® has been shown to stimulate erythropoiesis, resulting in increased hemoglobin levels and a reduced need for red blood cell transfusions in cancer patients. Increased hemoglobin levels have been shown to result in improved quality of life.

PHARMACOKINETICS

Following SC administration of 2.25 mcg/kg to adult cancer patients (n=26), a mean peak concentration of 10.6 ng/mL (range 1.23 to 25.2 ng/mL) was achieved at a mean time of 94.5 hours (range: 70.8 to 123 hours). The data were consistent with dose-linear time of 94.5 hours (range: 70.8 to 123 hours). pharmacokinetics over a wide dose range (0.5 to 8.0 mog/kg weekly and 3.0 to 9.0 mog/kg every 2 weeks). Upon multiple dosing over 12 weeks (dosing every week or every 2 weeks), the pharmacokinetic properties did not change. The expected moderate increases (< 2-fold) in Aranesp[®] serum concentrations upon multiple dosing were observed as steady state was approached. Accumulation was negligible across a wide range of doses at once weekly and once every 2 weeks dosing schedules. Although the accumulation potential of Aranesp® is unknown for longer-term (i.e. > 12 weeks) treatment in cancer patients, the extent (< 2-fold) accumulation observed at 12 weeks was the same as that observed at 4 weeks

INDICATIONS AND CLINICAL USE

Treatment of Anemia in Chronic Renal Failure

Aranesp^a (darbepoetin alfa) is indicated for the treatment of anemia associated with chronic renal failure (CRF), including patients on dialysis and patients not on dialysis. Aranesp^{ai} is not intended for patients who require immediate correction of severe anemia or emergency transfusions. Blood pressure should be adequately controlled prior to initiation of Aranesp® therapy and must be closely monitored and controlled during treatment, Aranesp® is not indicated for other causes of anemia such as iron or fotate deficiencies, hemolysis, or gastrointestinal bleening which should be managed appropriately.

Treatment of Anemia in Cancer

Aranesp $^{\rm B}$ is indicated for the treatment of anemia in patients with nonmyeloid malignancies, where anemia is due to the effect of concomitantly administered chemotherapy.

CONTRAINDICATIONS

Aranesp® (darbepoetin alfa) is contraincicated in patients with:

- Uncontrolled hypertension
- Known hypersensitivity to the active substance or any of the excipients
 Sensitivity to manufatian call-derived products
- . Sensitivity to albumin (where applicable with the albumin formutation)" WARNINGS

General

Cardiovascular Events, Hemoglobin, and Rate of Rise of Hemoglobin Erythropoietic therapies may increase the risk of cardiovascular events, including death The higher risk of cardiovascular events may be associated with higher death the ingler has or carbonascolar events may be associated with ingler hemoglobin and/or higher rates of rise of hemoglobin. The hemoglobin level should be markaged carefully, with a target not exceeding 120 g/L. In a clinical his of Epochi alla treatment in hemoglakis patients with clinically evident cardiac disease, natients were randomized to a target hemoglobin of either 140 \pm 10 g/L or 100 \pm 10 g/L Higher mortality (35% versus 29%) was observed in the 634 patients randomized to a target hemoglobin of 140 g/L than in the 631 patients assigned a target hemoglobin of 100 g/L. The reason for the increased mortality observed in this study is unknown; however, the incidence of nonfatal myocardial infarction, vascular access thrombosis, and other thrombotic events was also higher in the group randomized to a target and one monitone events was also injure in the group randomizer to a larger hemoplotin of 140 gr. In patients instal with Xaneager or recombinant erythropoieths in Aranesp⁶ CRF chica: trials, increases in hemoglobin greater than approximately 10 gr. during any 2-week period were associated with increased incidence of cardiac arrest, neurologic events including seizures and stroke, exacehations of hypertension, orgestive heart failure, vascular trombosis ischemia' infarction, acute myocardial infarction, and fluid overtoad/edeme. It is recommended that the dose of Aranesp¹⁰ be decreased if the hemoglobin increase exceeds 10 g/L in any 2-week period, because of the association of excessive rate of rise of hemoglobin with these events (see Dose Adjustment for CRF Patients). Hypertension

Patients with uncontrolled hypertension should not be treated with Arevesp[®], blood pressure should be controlled adequately before initiation of thorapy. Blood pressure may rise during freatment of anemia with Aranesp[®] or htuEPD in Aranesp[®] CIF clinical trials, approximately 40% of patients required initiation or intensitioation of antihypertensive therapy during the early phase of treatment when the hemoglobin was increasing. Hypertensive encephalopathy and seizures have been observed in patients with CRF treated with Araneso® or rHuEPO. Special care should be taken to closely monitor and control blood pressure in

patients treated with Aranesp.® During Aranesp.® therapy, patients should be advised of the importance of compliance with antihypertensive therapy and dietary restrictions. If blood gressure is difficult to control by pharmacologic or dietary measures, the dose of Aranespi² should be reduced or withheld (see DOSAGE AND ADMINISTRATION: Dose Adjustment for CRF Patients). A clinically significant decrease in hemoglobin may not be observed for several weeks.

Seizures

Secures have occurred in patients with CRE participating in clinical trials of Aranesp® and rHuEPO. During the first several months of therapy, blood pressure and the presence of premonitory neurologic symptoms should be monitored closely. While the relationship between seizures and the rate of rise of hemoglobin is uncertain, it is recommended that the dose of Araneso® be decreased if the hemodiobin increase exceeds 10 g/L in any 2-week period.

Thrombotic Events and Increased Mortality An increased incidence of thrombotic events has been observed in patients treated with erythropoietic agents. Vascular access thrombosis occurred in CRF clinical trials at an annualized rate of 0.22 events per patient year of Aranesp® therapy. Rates of thrombotic events (e.g., vascular access thrombosis, venous thrombosis, and pulmonary emboli) with Aranesp® therapy were similar to those observed with rHuEPO. therapy in these trials. Patients with pre-existing vascular disease should be closely monitored. In cancer patients, the incidence of thrombolic events was 6% for Aranesp[®], 5% for r-HuEPO and 4% for placebo. Thrombotic events included pulmonary embolism, deep venous thrombosis, thromboembolism and thrombophlebilts. The

Note: Albumin formulation not currently available in Canada.

modian exposure was 12 weeks. Until further information is available, the recommended target hemoglobin should not exceed 120 g/L in men or women Albumin (Human)*

Aranespe is supplied in 2 formulations with different excipients, one containing polysorbate 80 and another containing albumin (human), a derivative of human blood. Based on effective donor screening and product manufacturing processes. Aranesp! formulated with albumin carries an extremely remote risk for transmission of viral diseases. A theoretical risk for transmission of Creutzfeldt-Jakob disease (CJD) also is considered extremely remote. No cases of transmission of viral diseases or CJD have ever been identified for albumin.

PRECAUTIONS

General

The safety and efficacy of Aranesp® (darbepoetin alfa) therapy has not been established in palients with underlying hematologic diseases (e.g., hemolytic anemia, sickle cell anemia, thatassemia, porphyria). In order to ensure effective erythropoiesis, iron status should be evaluated for all patients before and during treatment as the majority of patients will eventually require supplemental iron therapy. Supplemental iron therapy is recommended for all patients whose serum ferritin is below 100 mcg/L or serun transferrin saturation is below 20%.

Lack or Loss of Response to Aranesp $^{\pm}$

Lack of response of rainer to names μ . (darbepoetin alfa) does within the recommended dosing range should prompt a search for causative factors. Deficiencies of folic acid, or vitamin B., should be excluded or corrected. Depending on the clinical setting, intercurrent infections, inflammatory or malignant processes, esteofibrosis cystica, occult blood loss, severe aluminum toxicity, bone marrow fibrosis, insufficient dialysis and mainutrition may compromise an erythropoiettic response

If patients are hyporesponsive, or fail to respond to other erythropoletic proteins. Pure Red Cell Aplasia (PRCA) or anti-erythropoletin antibody formation should be excluded Patients with continned antibody-mediated PRCA should not be switched to Aranesp-Allergic Reactions

There have been rare reports of potentially serious allergic reactions including skin racti and unicaria associated with Araneso". Symptoms have recurred with rechallenge, suggesting: a causal relationship exets in some instances. If a serious allergin or an anaphylactic reaction occurs. Aranesp¹⁰ should file immodiately discontinued and appropriate therapy should be aministered.

Chronic Renal Failure Patients

Patients With CRF Not Requiring Dialysis

Patients with CRF not yet requiring dialysis (ore-dialysis patients) may require lower maintenance doses of Aranesp* than patients receiving dialysis. Though pre-dialysis pailents generally receive less frequent monitoring of blood pressure and laboratory parameters than dialysis patients, pre-dialysis patients may be more responsive to the effects of Avaresp $^{\rm o}$ and require judicious monitoring of blood pressure and hemoglobin Renal function and fluid and electrolyte balance should also be close **Dialysis Management**

Therapy with Araneso¹⁰ results in an increase to the number of red blood cetts and a

decrease in plasma volume, which could reduce dialysis efficiency, patients who are marginally dialyzed may require adjustments in their dialysis prescription. The importance of compliance with a prescribed diet should be reinforced. Notably hyperkitemia is not uncommon in this patient population.

Cancer Patients

Tumor Growth Factor Potential

is a growth ractor that primarily stimulates RSC production. Like all growth factors, the possibility that Aranesp® can act as a growth factor for any tumor type, particularly myoloid matignancies, cannot be excluded. To assess this potential, the effect of Aranesp[®] on tumor progression and survival was evaluated through long-term surveillance of petients treated in the pivotal clinical study. After a median observation period of approximately 1 year, the median time to disease progression in the group (n = 155) was 29 weeks (95% Cl: 22, 93) compared with 22 weeks (95% (2): 18, 25) in the placebo group (n = 159) The median time to death in the Aranesp[®] group (n = 155) was 43 weeks (95% (2): 37, not estimable) compared with 35 weeks (95% CE 29, 48) In the placebo group (n = 159). Statistically significant differences in time to progression (TTP) or overall servival (OS) were not observed. However, the study was not designed to detect or exclude clinically meaningful ditterences in either TTP or OS.

Geriatric Use Chronic Renal Failure Patients

The results of clinical trials with Aranespst suggest no increased safety risk with increasing age. Of more than 1500 patients with CRF treated with Aranesp.º 43% were 65 years of age or older. Of these geniatric patients, 35% were 75 years of age or older. Regardless of age, the administration of Aranesp!" either IV or SC, resulted in a dosedependent and sustained increase in hemoglobin. No differences in dose requiren between geriatric and younger adults were observed. No overall differences in safety or efficacy were observed between these subjects and younger subjects. A greater ensitivity in older patients cannot be ruled out

Cancer Patients Of the 87% cancer patients in clinical atudies receiving Arenesp* and conconitant chemotherapy 45% were age 65 and over, while 14% were 75 and over No overall differences in safety or efficacy were observed between these patients and younger patients.

Impairment of Fertility

No data are available from human studies with regard to impairment of fertility, When administered to rats before mating, reproductive performance, fertility, and sperm assessment parameters were not affected at any doses evaluated (up to 10 mcg/kg/day). An increase in post-implantation fetal loss was seen with Aranesp® doses of 0.5 mcg/kg/day and higher.

Use in Pregnancy

There are no adequate and well-controlled studies in pregnant women. Aranesp® should be used during pregnancy only if the potential benefit justifies the potential risk to the fetus. Reproductive studies in rats showed no significant placental transfer of Aranesp® Studies in rats and rabbits in which Aranesp^m was administered during gestation, showed no evidence of direct embryotoxic, letohoxic, or teratogenic properties at doses up to 40 times the human dose. The only adverse effect observed was a slight reduction in fetal weight, which was seen at doses causing exaggerated pharmacological effects in the dams. No treatment effects on uterine implantation were seen in either species. Nursing Mothers

It is not known whether Aranesp[®] is excreted in human milk. Because many drugs are excreted in human milk, caution should be exercised when Aranesp® is administered to a nursing woman

Use in Children

The safety and efficacy of Aranesp® in pediatric patients has not been established.

Laboratory Monitoring **Chronic Renal Failure Patients**

After initiation of Aranesp® therapy, the hemoplobin should be determined weekly until It has stabilized and the maintenance dose has been established (see DOSAGE AND ADMINISTRATION: Chronic Renal Failure Patients). After a dose adjustment, the bemoglobin should be determined weekly for at least 4 weeks until it has been determined that the hemoglobin has stabilized in response to the dose change. The hemoglobin stould then be monitored at regular intervals, in order to ensure effective erythropolesis, iron status should be evaluated for all patients before and during treatment, as the majority of patients will eventually require supplemental iron therapy. Supplemental iron therapy is recommended for all patients whose serum ferritin is below 100 mcg/L or whose serum transferrin saturation is below 20%.

Cancer Patients

The liemoglobin concentration after initiation of Aranesp® therapy should be monitored at regular intervals to assess the need to modify dose based on the individual patient's response (see DOSAGE AND ADMINISTRATION: Cancer Patients Receiving Chemotherapy).

Drug Interactions

No formal drug interaction studies of Aranesp[®] with other medications commonly used in CRF or cancer patients have been performed.

Carcinogenesis, Mutagenesis

Carcinogenicity

Aranesp[®] was not evaluated in standard carcinogenicity bioassays. Aranesp[®] did not alter the proliferative response of non-hematological cells in vitro or in vivo. In chronic taxicity studies, no tumourogenic or unexpected mitogenic responses were observed in any tissue type. In toxicity studies of approximately 6 months duration in rats and dogs no tumolongenic or unexpected mitogenic responses were observed in any lissue type. Using a panel of human tissues, the in vitro tissue binding profile of Aranestr[®] was identical to rHuEPO. Neither molecule bound to human tissues other than those expressing the EPO receptor.

Mutagenicity

Arenesp[®] was negative in the in vitro bacterial and CHO cell assays used to detect mutagenicity and in the in wwo mouse micronucleus assay to detect clastogenicity. **ADVERSE REACTIONS**

General

Immunogenicity

As with all therapeutic proteins, there is a potential tor immunogenicity. Radioimmunoprecipitation assays were performed on sera from 1534 CRF patients and 833 cancer patients treated with Aranssy¹¹ High-filer antibodies were not detected, but assay sensitivity may be inadequate to reliably detect lower liters. Since the incidence of antibody formation is highly dependent on the sensitivity and specificity of the assay, and the observed incidence of antibody positivity in an assay may additionally be influenced by several factors including sample handling, concomiliant medications, and underlying classase, comparison of the incidence of antibodies to Aranesp? with the incidence of antibodies to other products may be misieading. Pure red cell aplasia, in association with entibodies to environment of the second of t endogenous erythropoiethi, such a response is a theoretical possibility with Aranespe treatment, but has not been observed to date. Chronic Renal Failure Patients

In all studies with CRF patients, the most frequently reported serious adverse reactions with Aranesp® were vascular access thrombosis, congestive heart failure, sepsis, and cardiac arrhythmia. The most commonly reported adverse reactions were infection, hypertension, hypotension, myalgia, headache, and diamhea (see WARNINGS: Cardiovascular Events, Hemoglobin, and Rate of Rise of Hemoglobin/Hypertension). The most frequently reported adverse reactions resulting in clinical intervention (e.g., discontinuation of Aranesp." adjustment in dosage, or the need for concomitant medication to treat an adverse reaction symptom) were hypotension, hypertension, fever, myalgia, nausea, and chest pain. The data described below reflect exposure to Aranesp in 1598 CRF patients, including 675 exposed for at least 6 months, of whom 185 were exposed for preater than 1 year. Aranesp¹⁰ was evaluated in active-controlled in = 823) and uncontrolled studies (n = 775). The rates of adverse overtis and association with Aranesp¹⁰ are best assessed in the results from studies in which Aranesp¹⁰ was used to stimulate erythropolesis in patients aromic at shury baseline (n = 348), and, in particular, the subset of these patients in randomized controlled trials (n = 276). Because there were no substantive differences in the rates of adverse reactions between these where the substantive contenences in the rates of adverse reactions between these subpopulations, or between these subpopulations and the entire population of patients treated with Kransep), data from a 1568 patients were pooled. The population encompassed an age range from 18 to 91 years. Fifty-seven percent of the patients were maile. The percentages of Caucasian, Black, Asian, and Hispanic patients were $83\%,\,11\%,\,3\%$ and $1\%,\,$ respectively. The median weekly dose of Aranesp* was 0.45 mcg/kg (25th, 75th percentiles; 0.29, 0.66 mcg/kg). Some of the adverse events reported are typically associated with CRF, or recognized complications of dialysis, and may not necessarily be attributable to Aranesp[®] therapy. No important differences in adverse event rates between treatment groups were observed in controlled studies in which patients received Aranesp® or other recombinant erythropoietins.

The data in Table 1 reflect those adverse events occurring in at least 5% of CRF nationts treated with Araneso?

Table 1. Adverse Events Occurring in $\geq 5\%$ of CRF Patients

Event	CRF Patients Treated With Aranesp [®] (n = 1598)
APPLICATION SITE	
Injection Site Pain	7%
BODY AS A WHOLE	
Peripheral Edema	11%
Fatigue	9%
Fever	.9%
Death	.7%
Chest Pain, Unspecified	6%
Fluid Overload	ö%
Access Infection	6%
Influenza-like Symptoms	6%
Access Hemorrhage	6%
Asthenia	5%

Table 1. (continued) Adverse Events Occurring in ≥ 5% of CRF Patients

Event	CRF Patients Treated With Aranesp [®] (n = 1598)	
CARDIOVASCULAR		
Hypertension	23%	
Hypotension	22%	
Cardiac Arrhythmias/Cardiac Arrest	10%	
Angina Pectoris/Cardiac Chest Pain	8%	
Thrombosis Vascular Access	8%	
Congestive Heart Failure	6%	
CNS/PNS		
Headache	16%	
Dizziness	8%	
GASTROINTESTINAL		
Dianthea	76%	
Vomiting	15%	
Nausea	14%	
Abdominal Pain	12%	
Constipation	5%	
MUSCULO-SKELETAL		
Myalgia	21%	
Artivalgia	11%	
Limb Pain	.10%	
Back Pain	8%	
RESISTANCE MECHANISM	1	
Infection=	27%	
RESPIRATORY		
Upper Respiratory Infection	14%	
Dyspnea	12%	
Cough	10%	
Bronchillis	6%	
SKIN AND APPENDAGES		
Pruritus	8%	

 $^{\circ}$ Infection includes sepsis, bacteremia, pneumonia, periomitis, and abstess. The incidence rates for other clinically significant events are shown in Table 2.

Table 2. Percent Incidence of Other Clinically Significant Events in CRF Patients

Event	CRF Patients Treated With Aranesp [®] (n = 1598)	
Acute Myocardial Infarction	2%	
Seizure	1%	
Shoke	1%	
Transient Ischemic Altack	1%	

Cancer Patients Receiving Chemotherapy

The data described below reflect the exposure to Aranesp® in 873 cancer patients. Aranesp[®] was evaluated in seven studies that were active-controlled and/or placebo-controlled studies of up to 6 months duration. The Aranesp³ treated patient demographics were as follows: median age of 63 years (range of 20 to 91 years); 40% mate; 88% Caucasian, 5% Hispanic; 4% Black, and 3% Asian. Over 90% of patients had locally advanced or metastatic cancer, with the remainder having early stage disease. Patients with solid tumors (e.g., lung, breast, colon, ovarian cancers), and ivmphoproliferative matignancies (e.g., lymphoma, multiple myeloma) were enrolled in the clinical studies All the B73 Aranesp®-treated subjects also received concomitant cyclic chemotherapy. The most frequently reported sectous adverse events included death (10%), fever (4%), pneumonia (3%), dehydration (3%), vomining (2%), and dyspnea (2%). The most commonly reported advises events were fatigue edema, nausea, vomiting, diarrhea, fever, and dyspnea (see Table 3). Except for those events listed in Tables 3 and 4 the incidence of adverse events in clinical studies occurred at a similar rate compared with patients who received placebo and were generally consistent with the underlying disease and its treatment with chemotherapy. The most frequently reported reasons for discontinuation of Aranesp[®] were progressive disease, death, discontinuation of the chemotherapy, asthenia, dyspnea, pneumonia, and gastrointestinal hemorrhage. No important differences in adverse event rates between treatment proups were observed in controlled studies in which patients received Aranesp[®] or other recombinant erythropoletins

Table 3. Adverse Events Occurring in ≥ 5% of Patients Receiving Chemotherapy

Event	Aranesp® (n = 873)	Placebo (n = 221)
BODY AS A WHOLE		-
Fatigue	33%	30%
Edema	21%	10%
Fever	19%	16%
CNS/PNS		
Dizziness	14%	.8%
Headache	12%	9%
GASTROINTESTINAL		
Diarrhea	22%	12%
Constipation	18%	17%

Table 3. (continued) Adverse Events Occurring in \geq 5% of Patients Receiving Chemotherapy

Event	Aranesp [®] (n = 873)	Placebo (n = 221)
METABOLIC/NUTRITION		16.0
Dehydration	5%	3%
MUSCULO-SKELETAL		
Arthralgia	13%	6%i
Myalgia	8%	5%
SKIN AND APPENDAGES		
Rash	7%	3%

Table 4. Incidence of Other Clinically Significant Adverse Events in Patients Receiving Chemotherapy

Event	All Aranesp ^e (n = 873)	Placebo (n = 221)
Hypertension	3.7%	3.2%
Seizures/Convulsions®	0.6%	0.5%
Thrombolic Events	6.2%	4.1%
Pulmonary Embolism	1.3%	0.0%
Thrombosis ^c	5.6%	4.1%

"Seizures/Convulsions include the preferred terms: Convulsions, Convulsions Grand Mal, and Convulsions Local

^bThrombosis includes: Thrombophilebilis: Thrombophilebilis Beep. Thrombosis Venous, Thrombosis Venous Venous Venous Venous Venous Venous Venous.

Thrombotic and Cardiovascular Events

Dverall, the incidence of thrombolic events was 6.2% for Acanesp⁵ and 4.1% for placetor. The following invents was reported more frequently in Acanesp⁶ treated patients than in placeto controls: pulmoon y embolism, thromboenholism, thromboes, and thrombopheliutis (dee) and/or superficial). In addition, plaema of any type was more frequently reported in Annesp⁶ threated (21%) retends than in patients who received placeto (10%). (See **Table 4**.)

DOSAGE AND ADMINISTRATION

IMPORTANT, Aranesp[®] dosing regimens are different for each of the indications described in this section of the product monograph. Be sure to relerance the appropriate section below. Due to the longer sorum half-life, Aranesp[®] should be administered less frequently than Epoetin alfa (for example, where Epoetin alfa is administered three times a week, Aranesp[®] should be administered weekly). Aranesp[®] should be administered under the supervision of a healthcare protessional.

Chronic Renal Failure Patients

Anaresp¹¹ is administered either IV or SC as a single injection administered winkly or once every two vesios. The does should be started and slowly adjusted as described below based on themoglobin levels. If a patient fails to respond or maintain a response, other elidiogies should be considered and evaluated (see PREGAUTIONS: General/Laboratory Monitoring). When Aranesp¹¹ therapy is initiated or adjusted. If the temoglobin should be followed weekly unit stabilized and monitored at least monthly thereafter. For patients who respond to Aranesp¹¹ with a rapid increase in memoglobin (e.g., more than T0 gL in any 2 week period), the does of Aranesp¹¹ should be rehaved (see OX56E AND ADMINISTRATION: Does Adjustment for GRF Patients) because of the association of excessive rate of rise of hemoglobin with adverse events (see WARNINGS; Cardiovascular Events, Hemoglobin, adh Rate of Rise of Hemoglobin, Terefment of Patients with Chronic Renal Falure? recommend that patients' hemoglobin levels should not plateau pelow 100 gL or above 130 gL. To achieve this, the Canadian Society of Meptrology recommends to target hemoglobin between 110 to 120 g/L.

Correction of Anemia in Chronic Renal Failure Patients

The recommended starting dose of Aranesp[®] for the correction of anemia in CRF patientis is 0.45 mrog/kg body, weight, administered as a single IV or SC injection once weakly. Because of individual variability, doses should be titrated to a target not to acceed a hemoglobin concentration of 120 g/L (see **Dose Adjustment** for **CRF Patients**). For many patients, the appropriate maintenance dose will be lower than this starting dose. Predialysis patients, in particular, may require lower maintenance doses. Also, some patients frave been freated successfully with a SC dose of Araensp[®] administered nonce every 2 weeks.

Conversion to Aranesp® from Recombinant Human Erythropoletin in CRF Patients The clinical studies demonstrated that the relationship between baseline miLEPD and mainterance Aranesp® is nonlinear across the dosing spectrum. Corresponding the datating weekly dose of Aranesp® should be estimated on the basis of the weekly Epoolin atta dose at the time of substitution (see Table 5). Due to the longer serum half kile, Aranesp® should be administerial tess: (requently than the LEPD. Patients recoving MuEPD 2 or 3 times weekly should cliange to once weekly Aranesp® at a dose cerus/tent to their initial weekly dose of AriEPD. Tablers: recoving MEPD once per week should change to Aranesp® once every 2 weeks at a dose that is equivalent to the sum of 2 weekly doses of the EPD. The same route of administration should be used. For patients prescribed prefiled syringes the calculated dose should be rounded upward to the next available syrings strength.

Table 5. Estimated Aranesp® Starting Dose (mcg/week) Based on Previous Epoetin alfa Dose (Units/week) for CRF Patients

Previous Weekly Epoetin alfa Dose (CRF Patients) (Units/week)	Weekly Aranesp® Dose (CRF Patients) (mcg/week)
< 2,500	6.25
2,500 to 4,999	12.5
5,000 to 10,999	25
11,000 to 17,999	-40
18,000 to 33,999	60
34,000 to 89,999	100
≥ 90,000	200

Patients should be carefully monitored to ensure appropriate dose adjustments in order to maintain appropriate hemoglobin levels (see **Dose Adjustment for CRF Patients**). Data from approximately 800 patients receiving Aranesp[®] in clinical studies were analysed to assess the dose required to maintain hemoglobin; no difference was observed between the average weekly dose administered by the IV or SC routes of administration. Because of intersubject variability, titration to the optimal therapeduc Araresy⁶⁶ dose is required for individual patients. When a patient's hemoglobin is stabilized within the target range it should be monitored monthly and adjustments made as described below (see **Dose Adjustment for CRF Patients**).

Dose Adjustment for CRF Patients

The dose should be adjusted for each patient to achieve and maintain a target hemoglobin not to exceed 120 g/L. Because of the time required for erythropoiesis and the red cell half-life, an interval of 2 b 6 weeks may occur between the time of a dose adjustment and a significant change in hemoglobin. Increases in dose should not be made more frequently than once a month. If the hemoglobin is increasing and approaching the upper lumit of the target hemoglobin continues to increase, and exceeds the target hemoglobin range, doses should be temporarily withheld until the hemoglobin begins to decrease, al which point therapy should be resultilated at a dose approximately 25%, below the previous dose. If the hemoglobin increases by more than 10 g/L in a 2-week, period, the dose should be decreased by approximately 25%. After Aranesp[®] initiation or dose increase, if the increase in hemoglobin is less than 10 g/L over 4 weeks and ron stores are adequate (see **PRECAUTIONS: Genoral**), the dose to Aranesp[®] may be increased by approximately 25% of the previous dose. Further increases may be made at 4 week intervals until the desired response is attained.

Maintenance Dose for CRF Patients

Aranesp® dosage should be adjusted to maintain a target hemoglobin not to exceed 120 grL the hemoglobin exceeds 120 grL, the dose may be adjusted as described above. Doses must be individualized to ensure that hemoglobin is maintained at an appropriate level for each patient.

Cancer Patients Receiving Chemotherapy

The recommended starting doae of Aranesp[®] is 2.25 mcg/kg administered as a single veekly, SC injection. The does shaud be adjusted for each patient to achieve and martern a target hemoglocin of 120 g/l. If the increase in hemoglobin is inadeguate (< 10 g/l. or if the response is not satisfactory in terms of reducing RBC transfusion requirements after approximately 6 weeks of therapy, the dose of Aranesp[®] should be uncreased up to 4.5 mcg/kg/week. For patients prescribed preliable syninges the calculated dose should be rounded upward to the next available syringe strength II energicibin moveases by more than 10 g/l. In a 2-week period or if the hemoglobin exceeds 130 g/l. the dose should be reduced by approximately 25%. If the hemoglobin exceeds 130 g/l. becase should be reduced by approximately 25%, blow the remove them 120 g/l. At this point, therapy should be reinitiated at a dose approximately 25% below the previous dose.

AVAILABILITY OF DOSAGE FORMS

The following dosage forms are available for Aranesp¹⁰ (darbepoetin alfa):

Table 6. Single-dose Prefilled Syringes

Quantity of Aranesp ⁴	Volume	Aranesp" Concentration
10 mog	0,4 mL	25 mcg/mL
15 mcg	0.38 mi.	40 mcg/mL
20 mcg	0,5 mL	40 mcg/mL
30 mcg	0.3 mL	100 mcg/mL
40 mcg	0.4 mL	100 mcg/mL
50 mcg	0.5 mL	100 mcg/mL
60 mcg	0.3 ml.	200 mcg/mL
80 mcg	0.4 mL	200 mcg/mL
100 mcg	0.5 mL	200 mcg/mL
130 mcg	0.4 mL	325 mcg/mL
150 mog	0.3 mL	500 mcg/mL
200 mcg	0.4 mL	500 mcg/mL
250 may	0.5 mL	500 mcg/mL
300 mcg	0.6 ml	500 mcg/mL
400 mcg	6.8 mL	500 mcg/mL
500 mog	1.0 mL	500 mcg/mL

Table 7. Single-dose Vials

Quantity of Aranesp [®]	Volume	Aranesp" Concentration
15 mcg	1.0 mL	15 mcg/mL
25 mcg	1.0 mL	25 mcg/mL
40 mcg	1.0 mL	40 mcg/mL
60 mčg	1.0 mL	60 mcg/mL
100 mcg	1.0 mL	100 mcg/mL
200 micg	1.0 mL	200 mcg/mL
325 mcg	1,0 mL	325 mcg/mL
500 mcg	1.0 mL	500 mcg/mL

Product Monograph available upon request.

Amgen Canada 6755 Mississauga Rd. Ste. 400 Mississauga, ON, LSN 772





Venofer iron sucrose injectio

20 mg elemental iron/mL Therapeutic Class: Hematinic

DESCRIPTION

VENOFER (Iron Sucrose Injection) is a brown, viscous, sterile, nonpyrogenic aqueous solution containing 20 mg/mL elemental iron in the form of an iron(III)-hydroxide sucrose complex as the active ingredient, and water for injection. NaOH may be used to adjust the pH to 10.5 - 11.1. The sterile solution has an osmolarity of 1250 mOsmol/L Iron(III)-hydroxide sucrose complex has a molecular weight of approximately 43,200 daltons and a molecular formula as

follows

[Na2Fe508(0H)+3(H20)]n+m(C12 H22011)

where: n is the degree of iron polymerization and m is the number of sucrose molecules in complex with the iron(III)-hydroxide. VENOFER is available in 5 mL single dose vials. The product contains no preservatives or dextran polysaccharides

ACTION AND CLINICAL PHARMACOLOGY

VENOFER (Iron Sucrose Injection) consists of polynuclear ferric hydroxide cores surrounded by noncovalently bound sucrose molecules. Following intravenous administration of VENOFER, iron sucrose is dissociated by the reticuloendothelial system into iron and sucrose

In 22 hemodialysis patients on erythropoletin therapy treated with iron sucrose at 100 mg of iron three times weekly for three weeks, significant increases in serum iron and serum ferritin and significant decreases in total iron binding capacity occurred four weeks from the initiation of iron sucrose treatment.

In healthy adults treated with intravenous does of VENDFER, the iron component exhibits first order kinetics with an elimination half-life of 6 h, total clearance of 1.2 L/h, non-steady state apparent volume of distribution of 10.0 L and steady state apparent volume of distribution of 7.9 L. Since iron disappearance from serum depends on the need for iron in the iron stores and iron utilizing tissues of the body, serum clearance of iron is expected to be more rapid in iron deficient patients compared to healthy individuals. The effects of age and gender on the pharmacokinetics of VENOFER have not been studied.

In healthy adults treated with intravenous does of VENOFER, the iron component appears to distribute mainly in blood and to some extent in extravascular fluid. In a study evaluating VENOFER at 100 mg of iron labelled with ⁵²Fe/⁵⁹Fe in patients with iron deficiency, it was found that a significant amount of the administered iron distributes in the liver, spleen and bone marrow. The bone marrow is an iron trapping compartment and not a reversible volume of distribution.

The sucrose component of VENOFER is eliminated mainly by urinary excretion. In a study evaluating a single intravenous dose of VENOFER containing 1510 mg of sucrose and 100 mg of iron in 12 healthy adults, 68.3% of the sucrose was eliminated in urine in 4 h and 75.4% in 24 h. About 5% of the iron was eliminated via renal excretion over 24 h.

INDICATIONS AND CLINICAL USE

VENOFER (Iron Sucrose Injection) is indicated in the treatment of patients with dialysis-associated anemia.

CONTRAINDICATIONS

The use of VENOFER (Iron Sucrose Injection) is contraindicated in patients with evidence of iron overload, patients with known hypersensitivity to VENOFER, and patients with anemia not caused by iron deficiency.

WARNINGS

HYPERSENSITIVITY REACTIONS

POTENTIALLY FATAL HYPERSENSITIVITY OR ANAPHYLACTIC-TYPE REACTIONS CHARACTERIZED BY SHOCK, LOSS OF CONSCIOUSNESS, COLLAPSE, HYPOTENSION, DYSPNEA, OR CONVULSION HAVE BEEN REPORTED RARELY IN PATIENTS RECEIVING VENOFER (IRON SUCROSE INJECTION) (SEE ADVERSE REACTIONS). FATAL IMMEDIATE HYPERSENSITIVITY REACTIONS HAVE BEEN REPORTED IN PATIENTS RECEIVING THERAPY WITH A VARIETY OF PARENTERAL PREPARATIONS Containing Iron Carbohydrate complexes, facilities for Cardiopulmonary resuscitation must be AVAILABLE DURING DOSING IN CASE OF SERIOUS ANAPHYLACTOID REACTIONS (SEE ADVERSE REACTIONS). PHYSICIAN Vigilance is required when administering any intravenous iron product.

HYPOTENSION

HYPOTENSION HAS BEEN REPORTED FREQUENTLY IN PATIENTS RECEIVING INTRAVENOUS IRON, HYPOTENSION Following administration of venofer may be related to rate of administration and total dose Administered. Caution should be taken to administer venofer as recommended (see dosage and **ADMINISTRATION**

PRECAUTIONS

General

Because body iron excretion is limited and excess tissue iron can be hazardous, caution should be exercised in the administration of parenteral iron formulations, and treatment should be withheld when there is evidence of tissue iron overload. Patients receiving VENOFER (Iron Sucrose Injection) require periodic monitoring of hematologic parameters, including hemoglobin, hematocrit, serum ferritin and transferrin saturation. Generally accepted guidelines recommend withholding administration of intravenous iron formulations from patients demonstrating a transferrin saturation >50% or serum ferritin >800 ng/mL (see DOSAGE AND ADMINISTRATION and SYMPTOMS AND TREATMENT OF OVERDOSAGE). Transferrin saturation values increase rapidly after IV administration of iron sucrose; thus, serum iron values may be reliably obtained 48 hours after IV dosing.

Local Reactions

Care must be taken to avoid paravenous infiltration. If this occurs, the infusion of VENOFER should be discontinued immediately. Ice may be applied to cause local vasoconstriction and decrease fluid absorption; massage of the area should be avoided.

Oral Iron Use

Oral iron should not be administered concomitantly with parenteral iron preparations. Like other parenteral iron preparations, VENOFER may be expected to reduce the absorption of concomitantly administered oral iron preparations.

Pregnancy

Teratology studies performed in rats at IV doses up to 13 mg iron/kg/day (more than 9 times the maximum recommended human dose for a 70 kg person) and rabbits at IV doses up to 13 mg iron/kg on alternate days (approximately 9 times the maximum recommended human dose for a 70 kg person) have not revealed definitive evidence of impaired fertility. Fetal growth effects at these doses appeared related to low maternal food consumption and low body weight gain. There are, however, no adequate and well controlled studies in pregnant women. Because animal reproduction studies are not always predictive of human response, VENOFER should be used during pregnancy only if the potential benefit justifies the potential risk to the fetus. When iron sucrose was administered at deliberate overdoses to rabbit dams (up to 215 mg/kg/day) marked fetal/placental iron overload was noted. It is unlikely that significant fetal iron overload would occur in iron deficient pregnant women receiving therapeutic doses of VENOFER to correct iron deficiency (see PRECAUTIONS - <u>General</u>).

Nursing Mothers

VENOFER is excreted in the milk of rats. It is not known whether VENOFER is excreted in human milk. Because many drugs are excreted in human milk, caution should be exercised when VENOFER is administered to nursing women

Pediatric Use

The safety and effectiveness of VENOFER in pediatric patients has not been established.

Geriatric Use

Clinical studies of VENOFER did not include sufficient numbers of subjects and 65 and over to determine whether they respond differently from younger subjects. Reported clinical experience has not identified differences in responses between elderly and younger patients. In general, dose selection for an elderly patient should be cautious, usually starting with lower doses, reflecting the greater frequency of decreased hepatic, renal, or cardiac function, and of concomitant disease or other drug therapy.

Drug Interactions

Drug interactions involving VENOFER have not been studied.

ADVERSE REACTIONS

The safety of VENOFER (Iron Sucrose Injection) has been documented in 231 chronic renal failure patients exposed to doses of 100 mg iron IV as iron sucrose given up to three times weekly for up to ten doses in three separate clinical trials. The following adverse events, whether or not related to VENOFER administration, were reported by >5% of those patients:

hypotension (36%), cramps/leg cramps (23%), nausea, headache, vorniting, and diarrhea. Adverse events, whether or not related to VENOFER administration, reported by >1% of these patients are categorized below by body system and ranked in order of decreasing frequency within each body system. Some of these symptoms are seen in dialysis patients not receiving intravenous iron. Body as a Whole: headache, fever, pain, asthenia, malaise,

Cardiovascular: hypotension, chest pain, hypertension, hypervolemia.

Gastrointestinal: nausea, vomiting, abdominal pain. Central and Peripheral Nervous Systems: dizziness.

Musculoskeletal: cramps/leg cramps, musculoskeletal pain

Respiratory: dyspnea, cough.

Skin and appendages: pruritus, application site reaction.

Anaphylactoid reactions were not observed in these clinical studies, but have been reported with iron sucrose, generally at doses

higher than 100 mg and/or with fast infusion rates. Post-Marketing Experience: From the spontaneous reporting system, 46 out of an estimated more than 787,361 patients exposed to VENOFER between 1992 and 2000 reported anaphyliactoid reactions, including 15 patients who experienced serious or life-threatening reactions associated with VENOFER administration (see WARNINGS - HYPERSENSITIVITY REACTIONS). Almost all of these patients received single doses greater than 100 mg iron.

Other adverse events, in order of decreasing frequency, reported rarely with VENOFER use, were: hypotension, nausea, headache, edema, metallic taste/taste perversion, vomiting, abdominal pain, phlebitis, urticaria, flushing, dyspnea, pyrexia, rash, dizziness, tachycardia, tachypnea and wheezing. Doses higher than 100 mg are associated with a higher incidence of adverse events. Necrotizing enterocolitis, not necessarily causally associated with VENOFER use, has been reported rarely in very low birth weight premature infants.

SYMPTOMS AND TREATMENT OF OVERDOSAGE

Dosages of VENOFER (Iron Sucrose Injection) in excess of iron needs may lead to the accumulation of iron in storage sites, resulting in hemosiderosis. Periodic monitoring of iron parameters such as serum ferritin and transferrin saturation may assist in recognizing iron accumulation. VENOFER should not be administered to patients with iron overload and should be

A coopularity from the second action of the second successfully treated with IV fluids, corticosteroids and/or antihistamines

DOSAGE AND ADMINISTRATION

The dosage of VENOFER (Iron Sucrose Injection) is expressed in terms of mg of elemental iron. Each 5 mL vial contains 100 mg of elemental iron (20 mg/mL).

The recommended dosage of VENOFER for the repletion treatment of iron deficiency in dialysis patients is 5 mL of VENOFER (100 mg of elemental iron) delivered slowly by the intravenous route during the dialysis session. Frequency of dosing should be not more than three times weekly. Most anemic patients will require a minimum cumulative dose of 1000 mg of elemental iron, administered over 10 semential dialysis sessions, to achieve a favourable hemotlobin or hematocrit resoonse. Patients may then continue to require therapy at the lowest dose necessary to maintain target levels of hemoglobin, hematocrit and iron storage parameters within acceptable limits. Doses of iron sucrose at 20-50 mg iron have been shown to result in clinically meaningful responses in some patients in the maintenance phase.

Administration: VENOFER must only be administered intravenously, by slow injection or infusion, generally into the dialysis line. Slow Intravenous Injection: In chronic renal failure patients, VENOFER may be administered by slow intravenous injection at a rate of not more than 1 mL (20 mg iron) undiluted solution per minute [i.e., 5 minutes per vial] not exceeding one vial of VENOFER [100 mg iron] per injection. Discard any unused portion.

Intravenues Infusion: VENOFER may also be administered by infusion. This mode of administration may be preferable to minimize the risk of hypotensive episodes (see WARNINGS – HYPOTENSION). The content of each vial must be diluted exclusively in a maximum of 100 mL of 0.9% NaCl immediately prior to infusion. Use immediately after diluting in saline. Unused diluted solution should be discarded.

PHARMACEUTICAL INFORMATION

Proper Name: Iron Sucrose

Iron (III)-hydroxide sucrose complex Chemical Names: Ferric-hydroxide Sucrose Complex Saccharated Iron Oxide

Structural Formula: Exact structural formula not known. Molecular Weight: Approximately 43,200 daltons

Reconstitution Table

Vial Size	Volume of Diluent to be Used per Vial	Nominal Concentration per mL
5 mL	Maximum 100 mL 0.9% NaCl	1 mg/mL (when the maximum of 100 mL NaCl is used).

When prepared as an infusion, use immediately. Do not store.

NOTE: Do not mix VENDFEB with other medications or add to parenteral nutrition solutions for intravenous intusion, As with all parenteral drug products, intravenous admixtures should be inspected visually for clarity, particulate matter, precipitate, discolouration and leakage prior to administration, whenever solution and container permit. Solutions showing haziness, particulate matter, precipitate, discolouration or leakage should not be used. Discard unused portion.

STABILITY AND STORAGE RECOMMENDATIONS

Store at 15-25°C. Do not freeze. Discard unused portion.

PARENTERAL PRODUCTS

VENOFER must only be administered intravenously by slow injection or infusion (see DOSAGE AND ADMINISTRATION).

AVAILABILITY OF DOSAGE FORMS

VENOFER (Iron Sucrose Injection) is available in 5 mL single dose vials, sold in boxes of 10. Each 5 mL contains 100 mg (20 mg/mL) of elemental iron as an iron(III)-hydroxide sucrose complex in water for injection.

REFERENCES

National Kidney Foundation. K/DOQI Clinical Practice Guidelines for Anemia of Chronic Kidney Disease, 2000. Am J Kidney Dis 37:S182-S238, (suppl 1) 2001. Charytan C, Levin N, Al-Saloum M, et al. Efficacy and safety of iron sucrose for iron deficiency in patients with dialysis-associated anemia: North American clinical trial. Am J Kidney Dis 37 (2): 300-307, 2001. Van Wyck DB, Cavalio G, Spinowitz BS, et al. Safety and efficacy of iron sucrose in patients sensitive to iron dextran: North American clinical trial. Am J Kidney Dis 36 (1): 88-97, 2000. Danielson BG, Salmonson T, Derendorf H, et al. Pharmacokinetics of iron (III)-hydroxide sucrose complex after a single intravenous dose in healthy volunteers. Arzneim-Forsch/Drug Res 46(I); 6: 615-621, 1996. Beshara S, Lundqvist H, Sundin J, et al. Kinetic analysis of 52FE-labeled iron (III)-hydroxide sucrose complex following bolus administration using positron emission tomography. Brit J of Haematology 104: 288-295, 1999, Pribilla W. Animal experiments investigating the iron transfer between mother and fetus after the intravenous administration of iron. Acta Haemat 12:371-384, 1954. Wöhler F. The Iron supply to the fetus. Reprinted from Archiv für Kinderheilkunde 155 (3); 1957. Product monograph available upon request.

Manufactured by: Luitpold Pharmaceuticals, Inc. 1 Luitpold Drive Shirley, NY 11967

Distributed by: American Regent, Inc. Canada Branch

5925 Airport Roa Mississauga, ON L4V 1W1

Venoter® is a registered trademark of Vitor (International), Inc.

PAAB

Genpharm, Inc. 85 Advance Road Etobicoke, ON M8Z 2S9

GENPHARM AD

What does it take to stand out in a crowd?



PPC's support of Pharmacy is one way we make a difference you can see.

You don't always have to be a big fish to make a big difference.

At Pharmaceutical Partners of Canada, we're proud to have supported Pharmacy in Canada for more than 20 years, with special educational grants, awards, and funding that allows Pharmacy students to achieve their full potential. We also believe in the research and other contributions made by Hospital Pharmacy. Across the province and throughout the country, we are privileged to give back to an industry that has given so much to us.

We may not be the biggest fish in the pond, but supporting Hospital Pharmacy, and worthy health care organizations, is a proud part of our culture at PPC. Because we believe that how much you stand apart depends on what you stand behind.



45 Vogell Road, Suite 200, Richmond Hill, ON L4B 3P6 Phone: 905-770-3711 Toll Free: 1-877-821-7724 Fax: 905-770-4811

we're privileged to sponsor grants that help pharmacy students like gillian joyce expand their education.